29th Annual Report 2020-2021





Board of Directors:

Mr. Suraj Ratan Mundhra, Managing Director
Mr. Trinetra Gokarannath Bajpai, Independent director
Mr. Mihir Kumar Ghosh, Independent director
Mr. Rajesh Mundhra, Whole time director
Mr. Mukesh Mundhra, Whole-time director
Mr. Nilmani Rathi Independent director
Mr. Ajay Kumar Mimani, Executive director

Chief Financial Officer:

Company Secretary:

Mr. Navneet Bagri

Ms. Sonali Chaubey

Statutory Auditors:

Registrar:

M/s JSUS & Associates
Chartered Accountants
FRN: 329784E
Pearl Apartment, 50B Kailash Bose Street
Flat No. A/4/3 & 6, Kolkata 700006

Link Intime India Private Limited Vaishno Chamber, 5th Floor, Flat Nos-502 & 503 6, Brabourne Road, Kolkata - 700 001

Internal Auditor:

MIB & Co, Chartered Accountants, 29/2, Salkia School Road, 4th Floor, Block-B, Howrah-711106

Secretarial Auditor:

Solicitors:

KSN & Company, Company Secretaries 1st Floor, 25 Rameshwar Malia Lane, Howrah-711101 Khaitan & Co. Sandip Dutta & Co.

Registered Office:

Factory:

Rampur, P.S. Maheshtala, Budge Budge Trunk Road, Kolkata- 700141

Rampur, P.S. Maheshtala, Budge Budge Trunk Road, Kolkata- 700141

Printed by:

Taj Enterprise 6, Monindra Nath Mitra Row, Kolkata-700009

ARCL FAMILY



CHAIRMAN SPEECH-2021



Dear Shareholders,

The year 2020-21 has been challenging for each one of us. The covid-19 pandemic has infected lives, livelihood, and business significantly. On top of that, we faced a huge impact of the Amphan cyclone in our factory and incurred heavy damages. Operational challenges became bigger and bigger due to lockdowns, restricted movements, and disrupted supplies during the first half of the year. With relentless efforts, our team restored the production in a very short time.

While the country was getting ready for full recovery, meanwhile 2nd wave disrupted the entire system of the whole country and the sword of the 3rd wave as predicted is hanging on everyone's head.

With Never Say Die spirit, every member of ARCL kept the wheels of production moving and the supply chain uninterrupted. Your company is manufacturing some essential products and was able to keep the factory running during the lockdown period as a service to the nation and its people.

World over import business was very much disrupted, as a result of which containers were very much in short supply and transit period increased drastically. Thanks to the commitment and dedication of every member of ARCL, your company could maintain the supplies to its loyal customers in Africa and other parts of the world.

Inspite of facing the challenges and as a result of hard work, your company made a record profit in the year 2020-21. The turnover was increased by 23% and the profit was increased by 218% from last year.

Forward-looking statement, the world over chemical industry is going green by bringing in new technologies. Your Company has also signed for new technologies which will produce off-gas with hydrogen that can be used in our spray dryers replacing the fossil oil consumption. Consequently, we will have huge savings on the cost of oil and at the same time, our production capacity of formaldehyde will increase to One Lakh Tonnage per annum from the existing Forty thousand Tonnage per annum.

Your Company is in phenolic resin manufacturing for the last 50 years but were specialized in resolve phenolic resin which is used in the plywood industry only. Now we have put up an additional production line of Ten thousand Tonnage per annum of Novalac Phenolic Resin for serving the tire, rubber, automotive component, steel foundry, and refractory industries. As a result, the turnover of the Company will double itself and similarly profits.

The listing process at BSE and SEBI is being delayed due to the disruptions caused by the lockdowns.

Lastly, I would like to thank the shareholders, investors, lenders, suppliers, customers, board members, and other stakeholders for their deliberate and consistent support.

Best Wishes

Suraj Ratan Mundhra

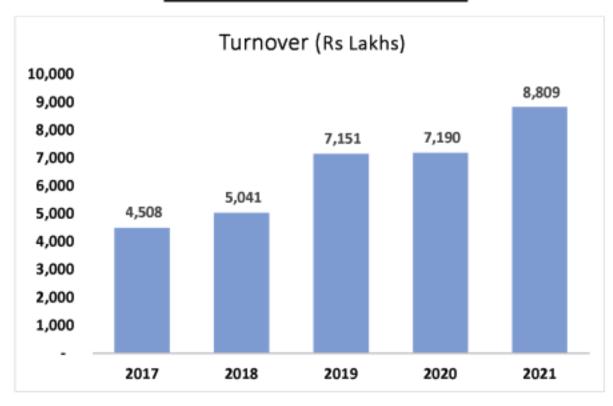
Managing Director

CONTENTS

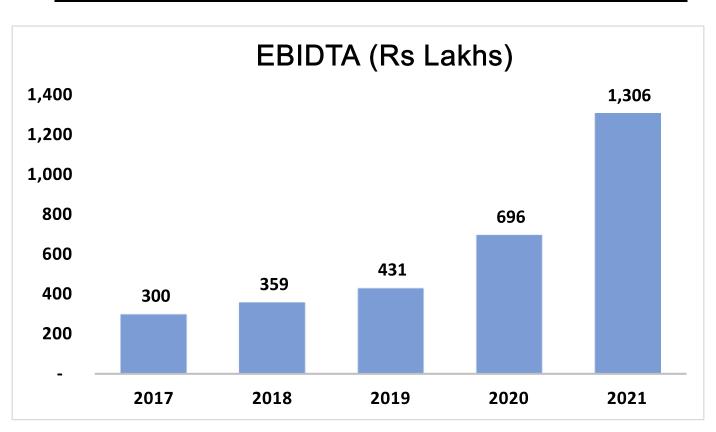
		Page No.
1.	Values	01
2.	Notice of AGM	04
3.	Insta Meet VC Instructions	08
4.	Remote E-voting Instructions	09
5.	Directors' Report	11
6.	DR Annexures-MGT-9	14
7.	Report on Corporate Governance	19
8.	Secretarial Audit Report	21
9.	Auditors' Report & Annexure	23
10.	Balance Sheet	28
11.	Statement of Profit & Loss	29
12.	Statement of Consolidated Changes in Equity	30
13.	Cash Flow Statement	31
14.	Notes of the Financial Statements	32
15.	Auditor's Report & Annexure of the Consolidated Balance Sheet	50
16.	Consolidated Balance Sheet	53
17.	Consolidated Statement of Profit And Loss	54
18.	Statement of Consolidated Changes in Equity	55
19.	Consolidated Cash Flow Statement	56
20.	Consolidated Notes of the Financial Statements	57

VALUES

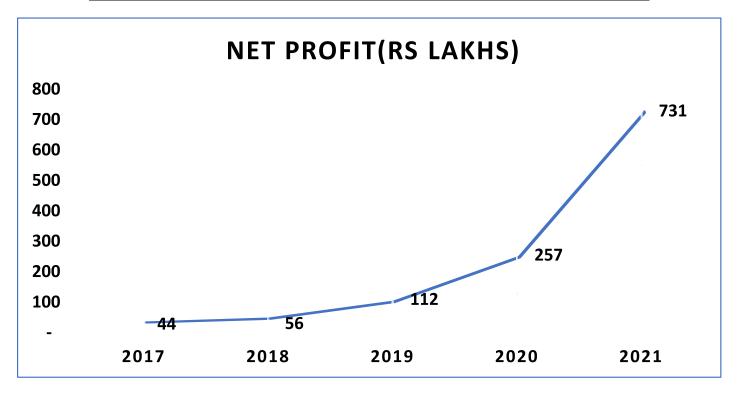
REVENUE GROWTH IN LAST 5 YEARS



EXTRA ORDINARY EBIDTA GROWTH IN LAST 5 YEARS



GROWTH IN PROFIT AFTER TAX IN LAST 5 YEARS



NOTICE OF 29TH ANNUAL GENERAL MEETING

NOTICE is hereby given that the 29th ANNUAL GENERAL MEETING of the Members of ARCL ORGANICS LIMITED will be held on Friday, 30th July 2021 at 11:30 AM, through video conferencing/other audio-visual means facility to transact the following business: -

ORDINARY BUSINESS

- 1. To receive, consider and adopt:
 - a. the Audited Standalone Financial Statements of the Company for the financial year ended 31st March 2021 and the Reports of the Board of Directors and Auditors thereon;
 - the Audited Consolidated Financial Statements of the Company for the financial year ended 31st March 2021 and the Report of the Auditors thereon.
- To appoint a Director in place of Mr. Mukesh Mundhra, DIN: 00658602, who retires by rotation at this Annual General Meeting and being eligible, offers himself for re-appointment.

SPECIAL BUSINESS

3. To approve the increase in remuneration of Mr. Rajesh Mundhra, wholetime director of the company

To consider and if thought fit, to pass, with or without modification(s), the following resolution as a Special resolution:

"RESOLVED THAT pursuant to the provisions of sections 196,197, 198, 201 and other applicable provisions, if any, of the Companies Act 2013, and companies (Appointment and Remuneration of Managerial Personnel) Rules, 2014, (including rules, notifications, any statutory modifications, amendments or re-enactments thereof for the time being in force and as may be enacted from time to time) read with schedule V of the said act, and any such other approval, permission may be required and subject to the provisions of article of association of the company, approvals of members be and is hereby accorded to the revision in the remuneration of Mr. Rajesh Mundhra (DIN:00658649), Whole time director of the company on following terms and conditions effective from 01.04.2021 for his remining period of schedule:

Salary & Perquisites:

1	Basic Salary: Rs. 30,000/- per month	
2	House Rent Allowance of Rs. 40,000/- per month	
3	All Other Allowances of Rs. 1,30,000/- per month	
4	Reimbursement of actual club expenses for furtherance of business.	
5	Car, telephone, mobile phone, laptop, PC shall be provided, and their expenses shall be borne by Company.	
6	Other benefits like Gratuity, PF, Leave etc. as applicable to the employees of the Company.	

Other Terms and Conditions:

 In case of No Profit or inadequate profit also the minimum salary of Rs. 2,00,000 will be given to WTD according to provisions of Schedule V of the Act, 2013.

- The appointment may be terminated by either party by giving three months' notice of such termination or by mutual consent.
- He will be counted in directors liable to retire by rotation for the compliance of section 152 of Companies Act 2013 by the company.

FURTHER RESOLVED THAT any of the directors and the company secretary of the company be and are hereby severally authorized to do all such acts, deeds, matters and things, as they may in their absolute discretion deem necessary, proper or desirable and settle any question, difficulty or doubt in this regard."

4. To approve the increase in remuneration of Mr, Mukesh Mundhra, wholetime director of the company

To consider and if thought fit, to pass, with or without modification(s), the following resolution as a Special resolution:

"RESOLVED THAT pursuant to the provisions of sections 196,197, 198, 201 and other applicable provisions, if any, of the Companies Act 2013, and companies (Appointment and Remuneration of Managerial Personnel) Rules, 2014, (including rules, notifications, any statutory modifications, amendments or re-enactments thereof for the time being in force and as may be enacted from time to time) read with schedule V of the said act, and any such other approval, permission may be required and subject to the provisions of article of association of the company, approvals of members be and is hereby accorded to the revision in the remuneration of Mr. Mukesh Mundhra (DIN: 00658602), Whole time director of the company on following terms and conditions effective from 01.04.2021 for his remaining period of schedule:

Salary & Perquisites:

1	Basic Salary: Rs. 30,000/- per month
2	House Rent Allowance of Rs. 40,000/- per month
3	All Other Allowances of Rs. 1,30,000/- per month
4	Reimbursement of actual club expenses for furtherance of business.
5	Car, telephone, mobile phone, laptop, PC shall be provided, and their expenses shall be borne by Company.
6	Other benefits like Gratuity, PF, Leave etc. as applicable to the employees of the Company.

Other Terms and Conditions:

- In case of No Profit or inadequate profit also the minimum salary of Rs. 2,00,000 will be given to WTD according to provisions of Schedule V of the Act, 2013.
- The appointment may be terminated by either party by giving three months' notice of such termination or by mutual consent.
- He will be counted in directors liable to retire by rotation for the compliance of section 152 of Companies act 2013 by the company.



FURTHER RESOLVED THAT any of the directors and the company secretary of the company be and are hereby severally authorized to do all such acts, deeds, matters and things, as they may in their absolute discretion deem necessary, proper or desirable and settle any question, difficulty or doubt in this regard."

5. Approval of Related Party Transactions

"RESOLVED THAT pursuant to the provisions of section 188(1) and other applicable provisions of Companies Act 2013, if any, read with companies (Meeting of Board and its powers) Rules, 2014, including any statutory amendments or modifications or re-enactments thereof, Related Party Transactions in the following nature, during and for the period 2020-21 be and are hereby approved.

Related Party	Transactions
All the existing Directors and KMP's along with the directors appointed in AGM, wholly owned subsidiaries and other associate companies.	Sale, purchase or supply of any goods or materials Selling, purchasing disposing, or buying of property of any kind Leasing of property of any kind Availing or rendering of any services Appointment of any agent for purchase or sale of goods, materials, services, or property Underwriting the subscription of any securities or derivatives thereof, of the company.

By the order of the Board For ARCL Organics Limited

Place: Rampur, PS Maheshtala-700141 Sonali Chaubey
Date: 08.06.2021 Company Secretary

NOTES:

- An Explanatory Statement setting out the material facts concerning each item of Special Businesses to be transacted at the General Meeting pursuant to Section 102 of the Companies Act, 2013, is annexed hereto and forms part of the Notice.
- 2. In view of the ongoing COVID-19 pandemic, social distancing is to be followed and pursuant to the Circular No. 14/2020 dated April 08, 2020, Circular No.17/2020 dated April 13, 2020, followed by Circular No. 20/2020 dated May 05, 2020, and Circular No. 02/2021 dated January 13, 2021, issued by the Ministry of Corporate Affairs ("MCA Circulars") and all other relevant circulars issued from time to time. The 29th AGM of the Company is being conducted through VC/OAVM facility, which does not require physical presence of Members at a common venue. The deemed venue for the 29th AGM shall be the Corporate Office of the Company situated at Rampur, P.S. Maheshtala, Kolkata 700141. Hence, Members can attend and participate in the AGM through VC/OAVM only. The detailed procedure for participating in the Meeting through VC/OAVM is annexed herewith.
- Notice of 29th AGM and financial statements (including Board's report, Auditor's report or other documents required to be

- attached therewith) for FY 2020-21, are being sent only through email to all members on their registered email id with the Company and no physical copy of the same would be dispatched.
- 4. The Company has engaged the services of Link Intime India Private Limited ("LIIPL") for providing facility for voting through remote e-voting, participation in the AGM through VC / OAVM facility and e-voting during the AGM. The procedure for participating in the meeting through VC / OAVM is explained below.
- The registered office of the company shall be deemed to be the place of meeting for the purpose of recording of the minutes of the proceedings of this AGM.
- 6. Pursuant to the Circular No. 14/2020 dated April 08, 2020, issued by the Ministry of Corporate Affairs, the facility to appoint proxy to attend and cast vote for the members is not available for this AGM. However, the Body Corporates are entitled to appoint authorised representatives to attend the AGM through VC/OAVM and participate there at and cast their votes through e-voting.
- The attendance of the Members attending the AGM through VC/OAVM will be counted for the purpose of reckoning the quorum under Section 103 of the Companies Act, 2013.
- 8. Procedure for Registration of email ids and Bank Account details:

In case the shareholder's email ID is already registered with the Company/its Registrar & Share Transfer Agent "RTA"/Depositories, log in details for e-voting are being sent on the registered email address.

In case the shareholder has not registered his/her/their email address with the Company/its RTA/Depositories the following instructions are to be followed:

(i) For shares held in physical mode:

- a) Advise any change in their address or bank mandates to the Company/Company's Registrar and Transfer Agent, Link Intime India Private Limited. The notification of change of address should be accompanied by the address proof, i.e., voter's identity card, electric/telephone bill, driving licence or a copy of the passport or bank statement of the member. OR
- b) Log into the website of our RTA, Link Intime India Private Ltd., at www.linkintime.co.in under Investor Services > Email/Bank detail Registration. Fill in the details and upload the required documents and submit.

ii) For Shares held in Demat mode:

The shareholder may please contact the Depository Participant ("DP") and register the email address and bank account details in the demat account as per the process followed and advised by the DP.

- Any member desirous of receiving any information of Financial Statements or operations of the Company is requested to forward his/her queries through email, at least 10 working days prior to AGM, so that required information can be made available at the AGM.
- The Register of Members and the Share Transfer Books of the Company will remain closed from July 24, 2021 to July 30, 2021 (both days inclusive).
- 11. To support the 'Green Initiative', the Members are requested to register their email addresses with the Registrar and Share Transfer Agents of the Company to or mail at



kolkata@linkintime.co.in or with the Depositories for receiving all communication, including Annual Report, Notices and Documents through e-mail instead of physical copy.

- 12. Non-resident Indian Members are requested to inform Company's Registrar and Share Transfer Agent, Link Intime India Private Limited, immediately of a) Change of their residential status on return to India for permanent settlement. b) Particulars of their bank account maintained in India with Complete name, branch, account type, account number and address of the bank with pin code number, if not furnished earlier.
- 13 Mr. Nand Kishore Sharma, Practicing Company Secretary in practice, has been appointed for as the Scrutinizer for providing facility to the members of the Company to scrutinize the voting and remote e-voting process in a fair and transparent manner. The Scrutinizer shall after the conclusion of voting at the general meeting, will first count the vote cast at the meeting & their after unblock the vote cast through remote e-voting in the present of at list two witness not in the employee of the company and shall make not later than three days of the conclusion of the AGM, a consolidated scrutinizer's report of the total votes cast in favour or against, if any, to the Chairman or a person authorized by him in writing, who shall countersign the same and declare the result of the voting forthwith. The Results declared along with the report of the Scrutinizer shall be placed on the website of the Company and on the website of Insta Vote of LIIPL immediately after the declaration of result by the Chairman or a person authorized by him in writing.

The Register of Directors and Key Managerial Personnel and their shareholding, Register of Contracts or Arrangements in which Directors are interested, Relevant documents referred to in the accompanying Notice and the Explanatory Statement shall be open for inspection at the Registered Office of the Company during normal business hours (11.00 am to 1.00 pm) on all working days except Saturdays, up to and including the date of the Annual General Meeting of the Company.

Since the AGM will be held through VC / OAVM, the Route Map is not annexed in this Notice.

The instructions and guidelines for joining meeting the VC OAVM facility and voting is separately annexed with the notice of AGM.

The remote e-voting period commences at 9:00 a.m. (IST) on Tuesday, July 27, 2021, and ends at 5:00 p.m. (IST) on Thursday, July 29, 2021. The e-voting module shall be disabled for voting thereafter. Once the vote on a resolution is cast by the shareholder, the shareholder shall not be allowed to change it subsequently.

EXPLANATORY STATEMENT IN RESPECT OF ITEMS OF SPECIAL BUSINESS:

PURSUANT TO SECTION 102 OF THE COMPANIES ACT, 2013 ITEM NO. 3-

Mr. Rajesh Mundhra was appointed for a period of 5 years w.e.f 20th August 2018 to 20th August 2022 and the same was subsequently approved by the members at the AGM held on 26.09.2018.

Further considering the contribution of Mr. Rajesh Mundhra and the progress made by the company under his leadership and guidance, the board at its meeting dated 08.06.2021 approved the revision in the remuneration on terms and conditions enumerated in the resolution.

Pursuant to section 197 read with schedule V of the companies act 2013, the revised remuneration as approved by the board is required to be approved by the members at their meeting.

It is hereby confirmed that company has not committed any default in respect of any debt or interest payable in the preceding financial and the current year.

Pursuant to the applicable provisions of the companies act 2013 and the relevant rules made thereunder, consent of the members is being sought by way of a special resolution.

The board of director recommend passing of special resolution.

Brief profile of Mr. Rajesh Mundhra is given below for reference of the member:

He has more than 25 years of experience in Chemical industries.

He is responsible for production, product development, maintenance and factory administration.

He is Interested in making optimum utilization of available resources to maximum extent.

He is part of Indian Plywood Association and is postgraduate from University of Hartford.

The Board recommends the resolution for the approval of the members.

ITEM NO. 4-

Mr. Mukesh Mundhra was appointed for a period of 5 years w.e.f 20th August 2018 to 20th August 2022 and the same was subsequently approved by the members at the AGM held on 26.09.2018.

Further considering the contribution of Mr. Mukesh Mundhra and the progress made by the company under his leadership and guidance, the board at its meeting dated 08.06.2021 approved the revision in the remuneration on terms and conditions enumerated in the resolution.

Pursuant to section 197 read with schedule V of the companies act 2013, the revised remuneration as approved by the board is required to be approved by the members at their meeting.

It is hereby confirmed that company has not committed any default in respect of any debt or interest payable in the preceding financial and the current year.

Pursuant to the applicable provisions of the companies act 2013 and the relevant rules made thereunder, consent of the members is being sought by way of a special resolution.

The board of director recommend passing of special resolution.

Brief profile of Mr. Mukesh Mundhra is given below for reference of the member:

He has 19 years of experience in the Petrol chemical, Oil & Gas and Shipping Business and he is responsible for Business development, expansion and new projects. He is part of Indian Chemical Manufacturer Association and Indian Port Association and is postgraduate from University of California.

ITEM NO. 5-

Pursuant to provisions of Section 188 of the Companies Act, 2013 ("the Act"), read with Rule 15 of the Companies (Meetings of Board and its Powers) Rules, 2014 the Company is required to obtain consent of the Board and prior approval of the members by resolution for certain Related Party Transactions which exceed



such sum as is specified in the rules. The aforesaid provisions are not applicable in respect transactions entered into by the Company in the ordinary course of business and on an arm's length basis.

However, as per the policy adopted by the company on related party transactions and as a measure of transparency, the company every year is obtaining approval of shareholders for the related party transactions to ensure that all the related party transactions entered by the company at any given point of time are according to the prior approval of the shareholders.

SI No	Name (s) of the related party & nature of relationship	Nature of contracts/ arrangements/ transaction	Duration of alient terms	Salient terms of the contracts or arrangements or transaction including the value, if any	Date of approval by the Board	Amount paid as advances, if any
l)	Classic Furniture and Furnishings Private Limited	Purchase of goods & services	Till the end of Financial Year	Aggregate amount not exceeding Rs.100 lakhs	08.06.2021	Rs.69,45,698

In view the above, it is proposed to seek approval of the members of the Company through Special Resolution

By the order of the Board

For ARCL Organics Limited

Place: Rampur, PS-Maheshtala, Kol-700141

Sonali Chaubey

Date: 08/06/21 Company Secretary

Process and manner for attending the General Meeting through InstaMeet:

- 1. Open the internet browser and launch the URL: https://instameet.linkintime.co.in
- Select the "Company" and 'Event Date' and register with your following details: -
- A. Demat Account No. or Folio No:Enter your 16 digitDemat Account No. or Folio No
 - Shareholders/ members holding shares in CDSL demat account shall provide 16 Digit Beneficiary ID
 - Shareholders/ members holding shares in NSDL demat account shall provide 8 Character DP ID followed by 8 Digit Client ID
 - Shareholders/ members holding shares in physical form shall provide Folio Number registered with the Company
 - B. PAN: Enter your 10-digit Permanent Account Number (PAN) (Members who have not updated their PAN with the Depository Participant (DP)/
 - Company shall use the sequence number provided to you, if applicable.
 - C. Mobile No.: Enter your mobile number.
 - D. Email ID: Enter your email id, as recorded with your DP/Company.
- Click "Go to Meeting" (You are now registered for InstaMeet and your attendance is marked for the meeting).

Please read the instructions carefully and participate in the meeting. You may also call upon the InstaMeet Support Desk for any support on the dedicated number provided to you in the instruction/InstaMEET website.

Instructions for Shareholders/ Members to Speak during the General Meeting through InstaMeet:

- Shareholders who would like to speak during the meeting must register their request 3 days in advance with the company on the specific email id created for the general meeting.
- Shareholders will get confirmation on first cum first basis depending upon the provision made by the client.
- Shareholders will receive "speaking serial number" once they mark attendance for the meeting.
- Other shareholder may ask questions to the panellist, via active chat-board during the meeting.
- Please remember speaking serial number and start your conversation with panellist by switching on video mode and audio of your device.

Shareholders are requested to speak only when moderator of the meeting/ management will announce the name and serial number for speaking.

Instructions for Shareholders/ Members to Vote during the General Meeting through InstaMeet:

Once the electronic voting is activated by the scrutinizer/ moderator during the meeting, shareholders/ members who have not exercised their vote through the remote e-voting can cast the vote as under:

1. On the Shareholders VC page, click on the link for e-Voting "Cast

- vour vote"
- Enter your 16 digit Demat Account No. / Folio No. and OTP (received on the registered mobile number/ registered email Id) received during registration for InstaMEET and click on 'Submit'.
- 3. After successful login, you will see "Resolution Description" and against the same the option "Favour/Against" for voting.
- Cast your vote by selecting appropriate option i.e. "Favour/Against" as desired. Enter the number of shares (which represents no. of votes) as on the cut-off date under 'Favour/Against'.
- After selecting the appropriate option i.e. Favour/Against as desired and you have decided to vote, click on "Save". A confirmation box will be displayed. If you wish to confirm your vote, click on "Confirm", else to change your vote, click on "Back" and accordingly modify your vote.
- Once you confirm your vote on the resolution, you will not be allowed to modify or change your vote subsequently.

Note: Shareholders/ Members, who will be present in the General Meeting through InstaMeet facility and have not casted their vote on the Resolutions through remote e-Voting and are otherwise not barred from doing so, shall be eligible to vote through e-Voting facility during the meeting. Shareholders/ Members who have voted through Remote e-Voting prior to the General Meeting will be eligible to attend/ participate in the Annual General Meeting through InstaMeet. However, they will not be eligible to vote again during the meeting.

Shareholders/ Members are encouraged to join the Meeting through Tablets/ Laptops connected through broadband for better experience.

Shareholders/ Members are required to use Internet with a good speed (preferably 2 MBPS download stream) to avoid any disturbance during the meeting.

Please note that Shareholders/Members connecting from Mobile Devices or Tablets or through Laptops connecting via Mobile Hotspot may experience Audio/Visual loss due to fluctuation in their network. It is therefore recommended to use stable Wi-FI or LAN connection to mitigate any kind of aforesaid glitches.

In case shareholders/ members have any queries regarding login/ e-voting, they may send an email to instameet@linkintime.co.inor contact on: - Tel: 022-49186175.

InstaMeet Support Desk

Link Intime India Private Limited

Annexure

Guidelines to attend the AGM proceedings of Link Intime India Pvt. Ltd.: InstaMEET

For a smooth experience of viewing the AGM proceedings of Link Intime India Pvt. Ltd. InstaMEET, shareholders/ members who are registered as speakers for the event are requested to download and install the Webex application in advance by following the instructions as under:

 Please download and install the Webex application by clicking on the link https://www.webex.com/downloads.html/





Remote e-Voting Instructions for shareholders post change in the Login mechanism for Individual shareholders holding securities in demat mode, pursuant to SEBI circular dated December 9, 2020:

Pursuant to SEBI circular dated December 9, 2020 on e-Voting facility provided by Listed Companies, Individual shareholders holding securities in demat mode can vote through their demat account maintained with Depositories and Depository Participants only post 9th June, 2021.

Shareholders are advised to update their mobile number and email Id in their demat accounts to access e-Voting facility.

Login method for Individual shareholders holding securities in demat mode/ physical mode is given below:

demat mode/ physical mode is given below:				
Type of shareholders	Login Method			
Individual Shareholders holding securities in demat mode with NSDL	If you are already registered for NSDL IDeAS			
Individual Shareholders	Existing user of who have opted for Easi / Easiest,			
holding securities in demat mode with CDSL	Option will be made available to reach e-Voting page without any further authentication. The URL for users to login to Easi / Easiest are https://web.cdslindia.com/myeasi/home/login or			
	1 1 2 2 2 2 2 2 2 2 2 2 2 2 2 2 2 2 2 2			

www.cdslindia.com and click on New System Myeasi.

- After successful login of Easi / Easiest the user will be also able to see the E Voting Menu. The Menu will have links of e-Voting service provider i.e. NSDL, KARVY, LINKINTIME, CDSL. Click on e-Voting service provider name to cast your vote.
- If the user is not registered for Easi/Easiest, option to register is available at https:// web.cdslindia.com/myeasi./Registration/Easi Registration
- Alternatively, the user can directly access e-Voting page by providing demat Account Number and PAN No. from a link in www.cdslindia.com home page. The system will authenticate the user by sending OTP on registered Mobile & Email as recorded in the demat Account. After successful authentication, user will be provided links for the respective ESP where the E Voting is in progress.

Individual
Shareholders
(holding
securities in
demat mode)
& login
through their
depository
participants

- You can also login using the login credentials of your demat account through your Depository Participant registered with NSDL/CDSL for e-Voting facility.
- Once login, you will be able to see e-Voting option.
 Once you click on e-Voting option, you will be redirected to NSDL/CDSL Depository site after successful authentication, wherein you can see e-Voting feature. Click on company name or e-Voting service provider name and you will be redirected to e-Voting service provider website for casting your vote during the remote e-Voting period or joining virtual meeting & voting during the meeting.

Individual
Shareholders
holding
securities in
Physical
mode&
evoting
service
Provider is
LINKINTIME.

- 1. Open the internet browser and launch the URL: https://instavote.linkintime.co.in
- Click on "Sign Up" under 'SHARE HOLDER' tab and register with your following details: -
- A. User ID: Shareholders/ members holding shares in physical form shall provide Event No + Folio Number registered with the Company.
- B. PAN: Enter your 10-digit Permanent Account Number (PAN) (Members who have not updated their PAN with the Depository Participant (DP)/ Company shall use the sequence number provided to you, if applicable.
- C. DOB/DOI: Enter the Date of Birth (DOB) / Date of Incorporation (DOI) (As recorded with your DP / Company - in DD/MM/YYYY format)
- D. Bank Account Number: Enter your Bank Account Number (last four digits), as recorded with your DP/Company.
- Shareholders/ members holding shares in physical form but have not recorded 'C' and 'D', shall provide their Folio number in 'D' above
- Set the password of your choice (The password should contain minimum 8 characters, at least one special Character (@!#\$&*), at least one numeral, at least one alphabet and at least one capital letter).



ARCL Organics Limited

- Click "confirm" (Your password is now generated).
- 2. Click on 'Login' under 'SHARE HOLDER' tab.
- Enter your User ID, Password and Image Verification (CAPTCHA) Code and click on 'Submit'.
- After successful login, you will be able to see the notification for e-voting. Select 'View' icon.
- E-voting page will appear.
- Refer the Resolution description and cast your vote by selecting your desired option 'Favour / Against' (If you wish to view the entire Resolution details, click on the 'View Resolution' file link).
- After selecting the desired option i.e. Favour / Against, click on 'Submit'. A confirmation box will be displayed. If you wish to confirm your vote, click on 'Yes', else to change your vote, click on 'No' and accordingly modify your vote.

Institutional shareholders:

Institutional shareholders (i.e. other than Individuals, HUF, NRI etc.) and Custodians are required to log on the e-voting system of LIIPL at https://instavote.linkintime.co.inand register themselves as 'Custodian / Mutual Fund / Corporate Body'. They are also required to upload a scanned certified true copy of the board resolution /authority letter/power of attorney etc. together with attested specimen signature of the duly authorised representative(s) in PDF format in the 'Custodian / Mutual Fund / Corporate Body' login for the Scrutinizer to verify the same.

Individual Shareholders holding securities in Physical mode &evoting service Provider is LINKINTIME, have forgotten the password:

- o Click on 'Login' under 'SHARE HOLDER' tab and further Click 'forgot password?'
- o Enter User ID, select Mode and Enter Image Verification (CAPTCHA) Code and Click on 'Submit'.
- In case shareholders/ members is having valid email address, Password will be sent to his / her registered e-mail address.
- Shareholders/ members can set the password of his/her choice by providing the information about the particulars of the Security Question and Answer, PAN, DOB/DOI, Bank Account Number (last four digits) etc. as mentioned above.
- The password should contain minimum 8 characters, at least one special character (@!#\$&*), at least one numeral, at least one alphabet and at least one capital letter.
 - Individual Shareholders holding securities in demat mode with NSDL/CDSL have forgotten the password:
- Shareholders/ members who are unable to retrieve User ID/ Password are advised to use Forget User ID and Forget Password option available at abovementioned depository/ depository participants website.
- It is strongly recommended not to share your password with any other person and take utmost care to keep your password confidential.
- For shareholders/ members holding shares in physical form, the details can be used only for voting on the resolutions contained in this Notice
- During the voting period, shareholders/ members can login any number of time till they have voted on the resolution(s) for a particular "Event".

Helpdesk for Individual Shareholders holding securities in demat mode:

In case shareholders/ members holding securities in demat mode haveany technical issues related to login through Depository i.e. NSDL/ CDSL, they may contact the respective helpdesk given below:

Login type	Helpdesk details
Individual Shareholders holding securities in demat mode with NSDL	login can contact NSDL helpdesk by
Individual Shareholders holding securities in demat mode with CDSL	login can contact CDSL helpdesk by

Helpdesk for Individual Shareholders holding securities in physical mode/ Institutional shareholders&evoting service Provider is LINKINTIME.

In case shareholders/ members holding securities in physical mode/ Institutional shareholders have any queries regarding e-voting, they may refer the Frequently Asked Questions ('FAQs') and InstaVote e-Voting manual available at https://instavote.linkintime.co.in, under Help section or send an email to enotices@linkintime.co.inor contact on: -Tel: 022 –4918 6000.

InstaVote Support Desk
Link Intime India Private Limited

DIRECTORS' REPORT

To

The Members.

Your Directors take pleasure in presenting the 29th Annual Report on the operations of your Company together with the audited accounts for the financial year ended 31st March 2021. Figure in Lakhs

	Stand	dalone	Consolidated
Particulars	2020-21	2019-20	2020-21
Total Income	8808.53	7190.01	8908.49
Profit before Deprecation, Finance Cost, Tax and Exceptional items	1370.81	783.79	1462.00
Depreciation and amortization expenses	148.55	142.53	148.54
Finance cost	191.97	303.57	190.86
Exceptional Items	NIL	NIL	NIL
Profit before Tax	1030.29	337.68	1122.59
Less: Tax expenses	299.26	80.54	319.02
Profit for the year	731.03	257.14	803.56
Other comprehensive income for the year	-20.78	-32.81	-20.78
Total comprehensive income for the year	710.24	224.34	782.77

State of Company affairs

During the year under review, the Company run the plant continuously despite the Company remaining under pressure with sluggish market conditions coupled with high volatility in the prices of key raw materials. Improved production of formaldehyde and Aqua division have helped the Company withstand the pressures of the market.

The resin business continues to perform well, and our focus is on product development and further penetration in the market. Considering the significant improvement in capacity utilization, we are contemplating to expand our manufacture of Resins.

Credit Ratings

Our rating committee has reviewed the following ratings:

Facilities	Amount in crore	Current rating	Previous rating	Rating action
Long term bank facilities	6.00	IVR BBB-/ Stable Outlook (IVR Triple B Minus with stable outlook)	IVR BB+/ stable outlook (IVR Double B plus with stable outlook)	Revised
Short term bank facilities	10.25	IVR A3-/ (IVR A Three)	IVR A4+(IVR A Four Plus)	Revised
Total	16.25 (Rupe	e Sixteen Crore Twenty Five Lakh Only)		

Dividend

Your directors do not recommend payment of dividend on equity shares.

Transfer of Unclaimed Dividend to Investor Education and Protection Fund

The provisions of Section 125(2) of the Companies Act, 2013 do not apply as there was no dividend declared and paid last year.

Share Capital

The paid-up capital of the company as on 31st March 2021was INR 8 Crore. During the year under review the Company has not altered its share capital, consequently there is no change in the capital structure since previous year.

Statement concerning development and implementation of Risk Management Policy of the Company

To achieve sustainable growth, our company makes an effort to detect, at an early stage, various risks that may hinder the achievement of its business objectives and takes proper measures. We focus on building and expanding a system relating to risk management so that we can promptly and properly address risks when they emerge.

Details of Policy developed and implemented by the company on its Corporate Social Responsibility initiatives

As the profit of the company is more than 5 crore this year so now the company has fallen into compulsory provisions of CSR rules which mandates the formation of committee and contribution and the same will be shown in the books of FY 21-22. The company also undertakes to make a policy on CSR and make it available on its website.

Particulars of loans, guarantees or investments made under section 186 of the Companies Act, 2013

The company has not given any loan under this section except making investments in, giving loans and guarantees to and providing securities in connection with loans to its wholly owned subsidiaries from time to time, in compliance with the applicable provisions of the Act.

Public Deposits

As on today, we do not have any public deposit in terms of chapter V of the companies act 2013.

Subsidiaries, Joint Venture and Associate company

As on 31st March 2021, your Company has the following 7 wholly owned subsidiary companies:

- Yocnex Chemicals Private Limited
- Suksess Chemicals Private Limited
- 3. Nocnex Chemicals Private Limited
- Ocilim Advisory Services Private Limited
- 5. Wide Range Merchants Private Limited
- 6. Allied Maritime & Infra Engineering Private Limited
- 7. ARCL Petrochemicals Limited

In Compliance with IND AS-110, your Company has prepared its consolidated financial statements which forms part of its Annual Report. Pursuant to the provisions of Section 129(3) of Companies Act, 2013, the salient features of the subsidiary Company in the prescribed form AOC-1 is a part of the consolidated financial statements.

Your Company does not have any associates, holding or joint ventures as on 31st March 2021.



Human Resources

The Company's human resource development is founded on a strong set of values. The policies seek to instil spirit of trust, transparency and dignity among all employees. The Company continues to provide ongoing internal and external training to its employees at different levels.

Industrial relations with the employees and workers across all locations of the Company continued to be cordial during the year.

Opportunities and Threats

There are various opportunities like the products innovation, growing demand of Indian chemical sector. The Company's continuous focus on process improvement enhances its efficiencies. This has led to improved product yield and a better through put.

The uncertainty of evolution of COVID and its continuous impact has led to a severe setback for economy globally and in India which may be a threat and the fluctuations in prices could affect the margins.

Internal Financial Control

The Company has laid down guidelines, which enable implementation of appropriate internal financial controls. These include controls in the nature of manual or automated IT applications including the ERP applications wherein the transactions are approved and recorded. These systems are designed keeping in view the nature of activities carried out at each location and various business operations.

The evaluations of these internal financial controls were done by the Statutory Auditors.

Related Party Transactions

All contracts/arrangements/transactions entered by the company during the financial year with related parties were in ordinary course of business and on arm's length basis. None of the transactions were in conflict with company interest. The company had not entered into any material transactions with related parties.

Change in nature of business

There have been no changes in nature of business of the company. The company changed its registered office from 13 Camac Street to Rampur, PS Maheshtala, Kolkata -700141 in the month of January 2021 and also filed the necessary form in ROC.

Annual Return

As required pursuant to section 92(3) of the Companies Act, 2013 and rule 12(1) of the Companies (Management and Administration) Rules, 2014, an extract of annual return in MGT 9 is annexed as **Annexure 1.**

Taxes and Duties

Your Company has contributed Rs. 9,54,14,967/- to the Central and State Exchequer by way of Taxes and duties.

Repayment of Debts

Your Company has repaid the total debts of Rs. 2,74,95,820/- during the year.

Future Prospects

The outlook for both the near and long-term future remains optimistic for the Company. Even amidst the current market sentiments, we are hopeful of all the potential that lies untapped in the industry. It instils a sense of confidence in us about the future that lies ahead. As a result, the impact of the current temporary slowdown will not affect our future goals.

Listing of Equity shares

Due to the ongoing pandemic situation the listing process is being delayed but the company is working on it and is in continuous discussion with Bombay Stock exchange. The application is under scrutiny at present.

Auditor and Auditor's Report

M/s JSUS & Associates (Firm Registration number-329784E), Chartered accountants, were appointed as statutory auditors for a period of 5 years from the conclusion of 27th Annual general meeting to 31st Annual general meeting of the company.

The observations of Auditors in their report "read with notes to the accounts" are self-explanatory and do not call for any further explanation.

Director and Key Managerial Personnel

In accordance with provisions of section 152 of the act read with rules made thereunder, Mr. Mukesh Mundhra is liable to retire by rotation at the 29th AGM and being eligible, offers himself for reappointment.

Your company intrinsically believe in philosophy of corporate governance and are committed to comply with the rules of composition of Board.

The Company has received declarations from all independent directors that they meet the criteria of independence and none of the director is disqualified for being appointed as director.

As on 31st March 2021, your Company has following Key Managerial Personnel as per the rule of Companies act 2013-

Mr. Suraj Ratan Mundhra, Managing Director

Mr. Rajesh Mundhra, Whole Time Director

Mr. Mukesh Mundhra, Whole Time Director

Mr. Ajay Kumar Mimani, Executive Director

Mr. Navneet Bagri, Chief Financial Officer

Ms. Sonali Chaubey, Company Secretary

Corporate Governance

Your Company upholds the standard of governance and a report on corporate governance is a part of Directors report.

A report on Corporate Governance is annexed as "Annexure 2.

Obligation of Company under sexual harassment of women at workplace (Prevention, Prohibition and Redressal) act, 2013

Your Company ensures that every woman employee is treated with dignity and equality. The company has a committee which looks after this and safety of woman employees.

Information as required under section 134(3)(m) of the companies act 2013 read with Rule 8(3) of Companies (Accounts) rules, 2014):

Conservation of Energy

- a. Energy Conservation Measures Taken: During the year we negotiated for new technologies for a drastic reduction of oil consumption in dryer plus power consumption and better utilization of steam and off-gases. We are going to implement them in the coming year which is going to help a lot in energy saving and the company will get immense benefit and profitability from such measures taken.
- Total Energy Consumption and Energy Consumption per Unit of Production:



Power & Fuel Consumption*

I.	Electricity	Rs.
	Purchased Units (KWH in lacs)	48.8
	Total Amount (Rs. In Lacs)	390
	Monthly average (Rs. In Lacs)	32.5
	Rate (Rs/KWH)	8
II.	Fuel Consumption	
	LDO& FOConsumption (in KL)	1367.9
	Total Amount (Rs. In Lacs)	478
	Monthly average (Rs.Lacs)	39.83
	Rate (Rs/Litre)	34.94

Technology Absorption:

Research and Development (R & D):

Expenditure on R & D:

No.	Particulars	2020-21(Rs.)
I.	Capital Expenses	148211
II.	Revenue Expenses	988363
III.	Total	988363
IV.	Total R & D Expenditure as a % of Turnover	0.11

Technology Absorption, Adaptation, and Innovation:

1. The efforts made towards technology absorption:

Lots of efforts has been made in absorbing new technologies which has already made good success at laboratory and pilot scale and are in the process of commercialisation the benefit of which will be available in the coming years.

- 2. The benefits derived like product improvement, cost reduction: In some of the processes we have made great improvement and are at trial stage, the commercial benefit of which will be available shortly.
- 3. <u>Details of imported technology:</u> However, we have gone for import substitution, one of our product mould inhibitors which has been developed by our R & D is being used commercially by a leading dairy firm for last 6 months.

Government recognition of our R & D

Company had already got recognition by Government of India approving our in-house laboratory as DSIR certified and this will give us an opportunity to get such fund and do real great R&D, helping world and society with innovations. We are pretty sure under the leadership of our talented R& D chief, ARCL will achieve lot of recognition & do real innovative research benefiting the industry & society.

Foreign Exchange Earnings and Outgo:

- a) Expenditure in Foreign Currency Rs. 5,78,598/-
- b) Earnings in Foreign Currency-Rs. 31,00,28,255/-

Director's Responsibility Statement

Your directors, in terms of Section 134 (5) of the Companies Act, 2013, state that:

- In the preparation of the annual accounts, the applicable accounting standards have been followed along with proper explanation relating to material departures.
- b) The directors had selected such accounting policies and applied them consistently and made judgments and estimates that are reasonable and prudent so as to give a true and fair view of the state of affairs of the company at the end of the financial year and of the profit/loss of the company for that period.

- c) The directors to the best of their knowledge & ability have taken proper and sufficient care for the maintenance of adequate accounting records in accordance with the provisions of this Act for safeguarding the assets of the company and for preventing and detecting fraud and other irregularities.
- The directors had prepared the annual accounts on a going concern basis; and
- e) The directors had laid down internal financial controls to be followed by the company and that such internal financial controls are adequate and were operating effectively.
- f) The directors had devised proper systems to ensure compliance with the provisions of all applicable laws and that such systems were adequate and operating effectively.

Industrial relations

The Industrial relations in the Company continue to be very cordial and stable. Your directors would like to place on record their appreciation of the dedication and commitment of all employees of your companyinspite of the pandemic situation.

Appreciation and Acknowledgements

The Directors thank the Company's customers, vendors, dealers, investors and associates for their continues support during the year. They also appreciate the contribution made by the employees at all levels.

For and on behalf of the Board

Suraj Ratan Mundhra

Place: Kolkata Chairman and Managing Director
Date: 08.06.2021 DIN: 00681223

Annexure - 1

Form No. MGT-9

EXTRACT OF ANNUAL RETURN

As on the financial year ended on 31.3.2021

[Pursuant to section 92(3)of the Companies Act, 2013 and rule 12(1) of the Companies (Management and Administration) Rules, 2014]

I. REGISTRATION & OTHER DETAILS:

CIN	U24121WB1992PLC056562				
Registration Date	09/08/1992				
Name of the Company	ARCL Organics Limited				
Category/Sub-category of the Company	Public Limited Company, Non-Government company				
Address of the Registered office & contact details	Rampur, PS Maheshtala, Kolkata-700141, Contact-033-22832865				
Whether listed company	Unlisted				
Name, Address & contact details of the Registrar &	Linkintime India Pvt. Ltd., C-101, 1st Floor, 247 Park, Lal Bahadur Shastri Marg,				
Transfer Agent, if any	Vikhroli (West) Mumbai, Maharashtra-400083, Kolkata address- 59 C,				
	Chowringhee Road,3rd Floor, Kolkata – 700020,				
	Tel: 033 - 2289 0540, Telefax: 033 - 2289 0539				

II. PRINCIPAL BUSINESS ACTIVITIES OF THE COMPANY:

(All the business activities contributing 10 % or more of the total turnover of the company shall be stated)

S. No.	Name and Description of main products/services	NIC Code of the Product/service	% to total turnover of the company
1	FORMALDEHYDE AND RESINS	2011	100

III. PARTICULARS OF HOLDING, SUBSIDIARY AND ASSOCIATE COMPANIES-7 Wholly Owned Subsidiaries

SI.	Name and address of	CIN Holding/ Subsidi		(%) of shares held
No.	the Company		Associate	
1.	ARCL Petrochemicals Limited			
	C2-54/127, Budge Budge Trunk Road,	U24110WB2008PLC125850	SubsidiaryCompany	99.99%
	Maheshtala Kolkata-700141			
2.	Allied Maritime & Infra Engineering Private Limited			
	C2-54/127, Budge Budge Trunk Road,	U74210WB2001PTC093865	Subsidiary Company	99.99%
	Maheshtala Kolkata-700141			
3.	Wide Range Merchants Private Limited			
	C2-54/127, Budge Budge Trunk Road,	U51909WB1995PTC074492	Subsidiary Company	99.99%
	Maheshtala Kolkata-700141			
4.	Ocilim Advisory Services Private Limited			
	C2-54/127,Budge Budge Trunk	U01122WB2007PTC116504	Subsidiary Company	99.99%
	Maheshtala Kolkata-700141			
5.	Nocnex Chemicals Private Limited			
	C2-54/127, Budge Budge Trunk Road,	U51909WB2019PTC229634	Subsidiary Company	99.99%
	Maheshtala Kolkata-700141			
6.	Suksess Chemicals Private Limited			
	C2-54/127, Budge Budge Trunk Road,	U51909WB2019PTC229742	Subsidiary Company	99.99%
	Maheshtala Kolkata-700141			
7.	Yocnex Chemicals Private Limited			
	C2-54/127, Budge Budge Trunk Road,	U51909WB2019PTC229931	Subsidiary Company	99.99%
	Maheshtala Kolkata-700141			



IV. SHARE HOLDING PATTERN

Category of Shareholders	Shareholding at the beginning of the year - 2020				Shareholding at the end of the year - 2021				% Change during the year
	Demat	Physical	Total	%	Demat	Physical	Total	%	
Shareholding of Promoter and Promoter Group									
Indian									
Individuals / Hindu Undivided Family	3263990	912834**	4176824	52.21	3263990	912834**	4176824	52.21	'0.0000
Central Government / State Government(s)	0		0	0	0	0	0	0	
Financial Institutions / Banks	0	0	0	0	0	0	0	0	
Bodies Corporate	1273380	87166**	1360546	17.01	1273380	87166**	1360546	17.01	'0.0000
Sub Total (A)(1)	1	1000000	5537370	69.21	4537370	1000000	5537370	69.21	'0.0000
Foreign									
Individuals (Non-Resident Individuals /		1							
Foreign Individuals)	0	0	0	0000	0	0	0	'0.0000	'0.0000
Government	0		0	'0.0000	0	0	0	'0.0000	
Institutions	0		0	'0.0000	0	0	0	'0.0000	
Foreign Portfolio Investor	0		0	'0.0000	0	0	0	'0.0000	
Any Other (Specify)	+	 	<u> </u>	0.0000	 		<u> </u>	0.0000	0.0000
Sub Total (A)(2)	0	0	0	'0.0000	0	0	0	'0.0000	'0.0000
Total Shareholding of Promoter and	-	- <u> </u>	ļ	0.0000	ļ		ļ	0.0000	0.0000
Promoter Group(A)=(A)(1) + (A)(2)	4537370	1000000	5537370	69.21	4537370	1000000	5537370	69.21	'0.0000
Public Shareholding	4007070	100000	0007070	00.21	4007070	100000	0007070	00.21	0.0000
Institutions									
Mutual Funds / UTI	0	0	0	'0.0000	0	0	0	'0.0000	'0.0000
Venture Capital Funds	0		0	'0.0000	0	0	0	'0.0000	
Alternate Investment Funds	0		0	'0.0000	0	0	0	'0.0000	
Foreign Venture Capital Investors	0		0	'0.0000	0	0	0	'0.0000	
Foreign Portfolio Investor	0		0	'0.0000	0	0	0	'0.0000	
*Pending for transfer.	-	ļ , , ,	ļ	0.0000	-		ļ	0.0000	0.0000
X Financial Institutions / Banks	59950	0	59950	'0.7494	59950	0	59950	'0.7494	'0.0000
Insurance Companies	0		0	'0.0000	0	0	0	'0.0000	
Provident Funds/ Pension Funds	0		0	'0.0000	0	0	0	'0.0000	
Any Other (Specify)	-	-	0	0.0000	-	0	0	0.0000	0.0000
Sub Total (B)(1)	59950	0	59950	'0.7494	59950	0	59950	'0.7494	'0.0000
Central Government/ State	39930	-	39930	0.7494	39930	0	39930	0.7494	0.0000
Government(s)/ President of India	_	-	0	10,0000		0		10,0000	10,0000
Sub Total (B)(2)	0	0	0	'0.0000	0	0	0	'0.0000	'0.0000
Non-Institutions		-							
Individuals Individual shareholders holding nominal									
share capital upto Rs. 1 lakh	6150	721920	728070	'9.1009	6150	721920	728070	'9.1009	"0.0000
Individual shareholders holding nominal			-===			12.020	-====	000	
share capital in excess of Rs. 1 lakh	55450	144750	200200	'2.5025	55450	144750	200200	'2.5025	'0.0000
NBFCs registered with RBI	8400	0	8400	'0.1050	8400	0	8400	'0.1050	
Employee Trusts	0.00		0	'0.0000	0.00	0	0	'0.0000	
Overseas Depositories (holding Drs)				0.0000				0.0000	0.0000
(balancing figure)	0	0	0	'0.0000	0	0	0	'0.0000	'0.0000
Any Other (Specify)	 	<u> </u>			 	_	<u> </u>		
SBICAP TRUSTEE	1000000	0	1000000	12.50	1000000	0	1000000	12.50	'0.0000
Bodies Corporate	0		466010	'5.8251	0	466010	466010	'5.8251	'0.0000
Total Public Shareholding(B)1+2+3	1	1332680	1462630	18.28	129950	1332680	1462630	18.28	
Total (A)+(B)		2332680	8000000	100	5667320	2332680	8000000	100	
Non-Promoter - Non-Public	0007320		0	'0.0000	0	0	0	'0.0000	
Custodian/DR Holder	0		0	'0.0000	0	0	0	'0.0000	
Employee Benefit Trust	0		0	'0.0000	0	0	0	'0.0000	
Total (A)+(B)+(C)	_	2332680	8000000	'100.00	5667320	2332680	8000000	'100.00	
10tal (A)+(B)+(C)	1 3007320	2332000	3000000	100.00	3007320	2332000	1 3000000	100.00	0.0000

^{**}Pending transfer

(ii) Shareholding of Promoter

Sr No	Shareholder's Name	S	Shareholding at the			Shareholding at the			
		begi	nning of the	year - 2020					
		Shares	%	%of Shares Pledged Shares	Shares	%	%of Shares Pledged Shares	% change in shareholding	
1	ARC Holdings Limited	1223380	'15.2922	'0.0000	1223380	'15.2922	'0.0000	'0.0000	
2	Sushila Devi Mundhra	1031175	'12.889	'0.0000	1031175	'12.889	'0.0000	'0.0000	
3	Suraj Ratan Mundhra	791627	9.8953	0.0000	791627	9.8953	0.0000	'0.0000	
4	Mukesh Mundhra	700759	8.7594	0.0000	700759	8.7594	0.0000	'0.0000	
5	Suraj Ratan Mundhra HUF	670005	8.3750	0.0000	670005	8.3750	0.0000	'0.0000	
6	Ajay Kumar Mimani	37040	0.463	'0.0000	37040	0.463	'0.0000	'0.0000	
7	Vijay Kumar Mimani	0	0	'0.0000	0	0	'0.0000	'0.0000	
8	Rajesh Mundhra	345840	'4.3230	'0.0000	345840	'4.3230	'0.0000	'0.0000	
9	Vasundhara Mundhra	308047	3.8505	'0.0000	308047	3.8505	'0.0000	'0.0000	
10	Kapila Mundhra	292331	'3.6541	'0.0000	292331	'3.6541	'0.0000	'0.0000	
11	Super Polychem Pvt. Ltd.	0	0	0	0	0	0	'0.0000	
12	PBC Carriers Private Ltd.	137166	1.7146	'0.0000	137166	1.7146	'0.0000	'0.0000	
	Total	5537370	'69.21	'0.0000	5537370	'69.21	'0.0000	'0.0000	

(iii) Changes in Shareholding of Promoters: NO change except the change by virtue of SEBI's order as given below-

Pursuant to order of SEBI dated 4th August 2017, Company has opened an escrow account in which 10 lakh shares has been transferred which is hold by an independent trust namely SBICAP Trustee company Limited with whom ARCL has entered into an agreement for complying with the order of SEBI

NAME OF SHAREHOLDER	SHARES	DATE OF TRANSFER
AJAY KUMAR MIMANI	417680	31.10.2019
VIJAY KUMAR MIMANI	386120	31.10.2019
SUPER POLYCHEM P LTD	196200	31.10.2019

iv) Shareholding Pattern of top ten Shareholders (other than Directors, Promoters and Holders of GDRs and ADRs):

Sr No.	Particulars	Shareholdi beginning of th		Cumulative Shareholding at the end of the year - 2021		
	Name & Type of Transaction	SHARES	%	SHARES	%	
1	STRESSED ASSETS STABILIZATION FUND	249600	3.1200	249600	3.1200	
2	PREM R MARDIA	60750	0.7594	60750	0.7594	
3	UNIT TRUST OF INDIA	59950	0.7494	59950	0.7494	
4	INDIAN BANK A/C INDIAN BANK MUTUAL FUND	46750	0.5844	46750	0.5844	
5	3A CAPITAL SERVICES LTD.	37750	0.4719	37750	0.4719	
6	A3 CAPITAL SERVICES (INDIA) LTD.	37500	0.4688	37500	0.4688	
7	MORGAN STANLEY ASSET MANAGEMENT INC	32050	0.4006	32050	0.4006	
8	ADVANCED BUSINESS ENTERPRISES INC	31250	0.3906	1250	0.3906	
9	UNITED INDIA INSURANCE CO.LIMITED	30400	0.3800	30400	0.3800	
10	DAULAT LAXMLAL CHANDRILIYA	25000	0.3125	25000	0.3125	

(v) Shareholding of Directors and Key Managerial Personnel:

SI. No.	Particulars	Shareholding a of the year		Cumulative Shareholding during the year		
	Shareholding of each Directors and each Key Managerial Personnel	No. of shares	% of total shares	No. of shares	% of total shares	
1	Mukesh Mundhra	700759	8.759%	700759	8.759%	
2	Suraj Ratan Mundhra	791627	9.895%	791627	9.895%	
3	Rajesh Mundhra	345840	4.323%	345840	4.323%	
4	Ajay Kumar Mimani	37040	0.463%	37040	0.463%	
5	Navneet Bagri	0	0	0	0	
6	Sonali Chaubey	0	0	0	0	

V. INDEBTEDNESS

Indebtedness of the Company including interest outstanding/accrued but not due for payment:

Particulars	Secured	Unsecured	Deposits	Total
	excluding deposits	Loans		Indebtedness
Indebtness at the beginning of the financial year				
i) Principal Amount	5,94,77,088	610,85,065	NIL	12,05,62,152
ii) Interest due but not paid				
iii) Interest accrued but not due				
Total (i+ii+iii)	5,94,77,088	6,10,85,065	NIL	12,05,62,152
Change in Indebtedness during the financial year				
Additions	91,95,208	75,26,647	NIL	1,67,21,855
Reduction	5,90,591	4,46,62,106	NIL	4,52,52,697
Net Change	86,04,617	-3,71,35,459	NIL	-2,85,30,842
Indebtedness at the end of the financial year	6,80,81,705	2,39,49,605	NIL	9,20,31,310
i) Principal Amount				
ii) Interest due but not paid				
iii) Interest accrued but not due				
Total (i+ii+iii)	6,80,81,705	2,39,49,605	NIL	9,20,31,310

VI. REMUNERATION OF DIRECTORS AND KEY MANAGERIAL PERSONNEL

A. Remuneration to Managing Director, Whole-time Directors and/or Manager:

SI.No	Particulars of Remuneration	Name of the MD/WTD/Manager					
1	Gross salary	Suraj Ratan	Mukesh	Rajesh	Ajay Kumar Mimani	(In Rs.)	
		Mundhra	Mundhra	Mundhra			
	(a)Salary as per provisions contained in						
	section 17(1) of the Income Tax. 1961.	24,00,000	12,00,000	12,00,000	3,37,440	51,37,440	
	(b)Value of perquisites u/s 17(2) of the						
	Income tax Act, 1961						
	(c)Profits in lieu of salary under section 17(3)						
	of the Income Tax Act, 1961						
2	Stock option						
3	Sweat Equity						
4	Commission as % of profit						
5	Others, please specify						
	Total (A)	24,00,000	12,00,000	12,00,000	3,37,440	51,37,440	
	Ceiling as per the Act (5% of Net Profit)						

B. Remuneration to other directors:

SI. No Particulars of Remuneration	Nan	Total Amount			
Independent Directors	Trinetra Bajpai	M.K. Ghosh	Pushpa Mishra	Nilmani Rathi	
•Fee for attending board	25000	75000	100000	100000	300000
committee meetings.					
•Commission					
 Others, please specify. 					
Total Managerial Remuneration	25000	75000	100000	100000	300000

C. Remuneration to Key Managerial Personnel other than MD/Manager/WTD

SI. No.	Particulars of Remuneration				
		CEO	Company Secretary	CFO	Total
1.	Gross salary				
	(a)Salaryasper provisions contained in section17(1)				
	of the Income-tax Act, 1961				
	(b)Valueof perquisites u/s 17(2)Income-tax Act,1961				
	(c)Profitsinlieuof salary under section 17(3)				
	Income-tax Act,1961	NIL	5,51,087	19,00,000	24,51,087
2.	Others, please specify				
3.	Total		5,51,087	19,00,000	24,51,087



VII. PENALTIES / PUNISHMENT/ COMPOUNDING OF OFFENCES: NA

Туре	Section of the Companies Act	Brief Description	Details of Penalty/Punishment/ Compounding fees imposed	Authority (RD/NCLT/Court)	Appeal made if any (give details)
COMPANY					
Penalty	-	-	-	-	-
Punishment	-	-	-	-	-
Compounding	-	-	-	-	-
DIRECTORS					
Penalty	-	-	-	-	-
Punishment	-	-	-	-	-
Compounding	-	-	-	-	-
OTHER OFFICERS IN DEFAULT					
Penalty	-	-	-	-	-
Punishment	-	-	-	-	-
Compounding	-	-	-	-	-

For and on behalf of the Board

Suraj Ratan Mundhra Chairman & Managing Director DIN: 00681223

Place: Kolkata Date:08.06.2021

Annexure – 2 CORPORATE GOVERNANCE REPORT

The directors present the the Corporate Governance Report for the year ended 31st March, 2021.

COMPANY'S PHILOSOPHY ON CODE OF GOVERNANCE

Corporate governance is all about highest standards of integrity, transparency, adoption of best management principles and values. As you company is progressing towards listing in Bombay Stock exchange, it is adopting a strong legacy of fair, transparent and ethical governance practices. Your company is also adopting code of conduct for its independent directors and diving towards sustained corporate growth.

BOARD OF DIRECTORS AND MEETINGS

The Composition of Board as on March 31, 2021 was as under:

SL. No.	Name of Director	Category of Directorship
1.	TrinetraGokarannath Bajpai	Independent Non-ExecutiveDirector
2.	Suraj Ratan Mundhra	Chairman &Managing Director
3.	Mihir Kumar Ghosh	Independent Non-Executive Director
4.	Pushpa Mishra****	Independent Non-Executive Director****
5.	Nilmani Rathi	Independent Non-Executive Director
6.	Rajesh Mundhra	Whole Time Director
7.	Mukesh Mundhra	Whole Time Director
8.	Ajay Kumar Mimani	Executive Director

^{****}Pushpa Mishra has resigned w.e.f. 10.02.2021 due to some personal reasons.

CHANGES IN DIRECTORS AND KEY MANAGERIAL PERSONNEL DURING THE YEAR:

1 Mrs. Pushpa Mishra Independent

Non-Executive Director
Appointed on 12.08.2019

and resigned on 10.02.2021

DETAILS OF BOARD MEETING HELD DURING THE YEAR

The Board met 4 (Four times) in the calendar year on the following dates during the year 2019-20 and the gap between two Board Meeting did not exceed 120 days:

Name of Meeting	Dates on which meetings were held
Board Meeting	14.01.2020, 01.06.2020,25.08.2020, 15.10.2020
Shareholder Grievance Committee Meeting	25.08.2020

INFORMATION ON COMMITTEES OF BOARD

The formation of the committee does not apply to the company but as the company has applied for listing, so mandatory committees have to be formed and the company is under the process of appointment of woman independent director to complete the board composition and as well as committee constitution.

SHAREHOLDERS/INVESTORS GRIEVANCE COMMITTEE

For redressing investor complaints, the Company had earlierformed Shareholders/Investor Grievance committee with the existing directors, but the company is under process of re-constituting the shareholder's grievance committee since new independent directors are being inducted in the board.

SI. No.	Name of Director	Category of Directorship
1	Mr. Mukesh Mundhra	Executive director
2	Mr. Ajay Kumar Mimani	Executive Director
3	Mr. Trinetra Gokarannath Bajpai	Non-Executive Director
4	Mr. Mihir Kumar Ghosh	Non-Executive Director

The Shareholders/Investor Grievance Committee oversees redressal

of Shareholder and Investor complaints on matters such as transfer of shares, non-receipt of shares, ensures expeditious transfer of shares, issue of duplicate share certificates and approves subdivision/transmission of Shares.

The details of complaints from shareholders are as follows:

Year	Complaints outstanding as on 01.04.2020	Complaints Received	Complaints Resolved	Complaints Pending as on 31.03.2021
2020-21	NIL	1	NIL	1*

*Complaint lodged by Mrs. KaushalyaChandak regarding non-receipt of Share certificate after transfer through SCORES vide complaint ref. no. SEBIE/WB18/0000079/1 dated 29.01.2018. In view of the above, please note that Company has replied to the complainant that as soon as the company gets the listing approval and its ISIN again become active Company will transfer these 250 shares to her without any delay.

** Some requests of small shareholders are pending because our master is blocked and we cannot do any transfer of shares, demat and correction or changes in our master maintained by our registrar, Link Intime India Private Limited. Our ISIN will get active on approval from BSE for listing then these requests will be disposed off.

DISCLOSURES UNDER CORPORATE GOVERNANCE

Name of Related Parties and Relationship:

A. KEY MANAGERIAL PERSONNEL

- 1. Mr. Suraj Ratan Mundhra, Managing Director
- 2. Mr. Rajesh Mundhra, Whole Time Director
- 3. Mr. Mukesh Mundhra, Whole Time Director
- 4. Mr. Ajay Kumar Mimani, Executive Director
- 5. Mr. Navneet Bagri, Chief Financial Officer
- 6. Ms. Sonali Chaubey, Company Secretary

B. RELATED PARTIES

- 1. Mr. Mukesh Mundhra, Director and son of MD
- Mr. Rajesh Mundhra, Director and son of MD
- 3. Mr. Ajay Kumar Mimani, Director and relative of MD

C. OTHERS (COMPANIES IN WHICH SOME OF THE DIRECTORS ARE INTERESTED)

- ARC Holdings Limited
- 2. Classic Furniture & Manufacturing Company Private Limited
- 3. Classic Furniture and Furnishings LLP

D. DETAILS OF WHOLLY OWNED SUBSIDIARIES

- ARCL Petrochemicals Limited, C2-54/127, Budge Budge Trunk Road, Maheshtala Kolkata-700141
- Allied Maritime & Infra Engineering Private Limited, C2-54/127, Budge Budge Trunk Road, Maheshtala Kolkata-700141
- Wide Range Merchants Private Limited, C2-54/127, Budge Budge Trunk Road, Maheshtala Kol-700141
- Ocilim Advisory Services Private Limited, C2-54/127, Budge Budge Trunk Road, Maheshtala Kol-700141
- Nocnex Chemicals Private Limited, C2-54/127, Budge Budge Trunk Road, Maheshtala Kolkata-700141
- Suksess Chemicals Private Limited, C2-54/127, Budge Budge Trunk Road, Maheshtala Kolkata-700141
- . Yocnex Chemicals Private Limited,

C2-54/127, Budge Budge Trunk Road, Maheshtala Kolkata-700141

DISCLOSURE IN FORM AOC-2

Pursuant to clause (h) of sub-section (3) of section 134 of the act and Rule 8(2) of the Companies (Accounts) Rules, 2014)

Form for Disclosure of particulars of contracts/arrangements entered into by the company with related parties referred to in sub section (1) of section 188 of the Companies Act, 2013 including certain arm's length transaction under third proviso thereto.

1. Details of contracts or arrangements or transactions not at Arm's length basis: NIL

Particulars	Details
Name (s) of the related party & nature of relationship	
Nature of contracts/arrangements/transaction	
Duration of the contracts/arrangements/transaction	
Salient terms of the contracts or arrangements or transaction	
Justification for entering into such contracts or arrangements or transactions'	
Date of approval by the Board	
Amount paid as advances, if any	
Date on which the special resolution was passed in General meeting as required under first proviso to section 188	

2. Details of contracts or arrangements or transactions at Arm's length basis:

SL No	Name (s) of the related party & nature of relationship	Nature of contracts/ arrangements /transaction	Duration of the contracts/ arrangements/ transaction	Salient terms of the contracts or arrangements or transaction including the value if any	Date of approval by the Board	Amount paid as advances if any
III)	Classic Furniture and Furnishings Private Limited	Purchase of goods and services	Ongoing	Aggregate amount not exceeding Rs.100 lakhs in each financial year	08.06.2020	Rs.69,45,698

For and on behalf of the Board

Suraj Ratan Mundhra

Managing Director DIN: 00681223

Place: Kolkata Date:08.06.2021

Form No. MR-3 SECRETARIAL AUDIT REPORT

FOR THE FINANCIAL YEAR ENDED 31st March 2021 [Pursuant to section 204(1) of the Companies Act, 2013 and ruleNo.9 of the Companies (Appointment and Remuneration Personnel)Rules, 2014]

To, The Members, ARCL ORGANICS LIMITED (U24121WB1992PLC056562) RAMPUR, P.S. MAHESHTALA Parganas South KOLKATA (WB)-700141

We have conducted the secretarial audit of the compliance of applicable statutory provisions and the adherence to good corporate practices by M/s ARCL ORGANICS LIMITED (U24121WB1992PLC056562) (hereinafter called as "the company"). The Secretarial Audit was conducted for the year ended 31st March 2021in a manner that provided us a reasonable basis for evaluating the corporate conducts/statutory compliances and expressing our opinion thereon.

Based on our verification of the books, papers, minute books, forms and returns filed and other records maintained by the company and also the information provided by the Company, its officers, agents and authorized representatives during the conduct of secretarial audit, the explanations and clarifications given to us and the representations made by the Management and considering the relaxations granted by the Ministry of Corporate Affairs warranted due to the spread of the Covid-19 pandemic, we hereby report that in our opinion, the company has, during the audit period covering the financial year ended on 31st March 2021complied with the statutory provisions listed hereunder and also that the Company has proper Board-processes and compliance-mechanism in place to the extent, in the manner and subject to the reporting made hereinafter:

We have examined the books, papers, minute books, forms and returns filed and other records maintained by the company for the financial year ended on 31st March 2021accordingto the provisions of:

- (i) The Companies Act, 2013(the Act) and the rules made there under;
- (ii) The Securities Contracts (Regulation) Act, 1956 ('SCRA') and the rules made thereunder;
- (iii) The Depositories Act, 1996 and the Regulations and Byelawsframed thereunder;
- (iv) The Foreign Exchange Management Act, 1999 and the rules and regulations made thereunder to the extent of Foreign Direct investment, Overseas Direct Investment and External Commercial Borrowings; (to extent applicable)
- (v) The following Regulations and Guidelines prescribed under the securities and Exchange Board of India Act, 1992 ('SEBI Act'):-
- (a) The Securities and Exchange Board of India (Substantial Acquisition of Shares and Takeovers) Regulations, 2011;(not applicable to the company during the audit period)
- (b) The Securities and Exchange Board of India (Prohibition of Insider Trading) Regulations, 2015; (not applicable to the company during audit period)
- (c) The Securities and Exchange Board of India (Issue of Capital and Disclosure Requirements) Regulations, 2018 and amendments from time to time; (Not applicable to the Company during the audit period)
- (d) The Securities and Exchange Board of India (Employee Stock Option Scheme and Employee Stock Purchase Scheme) Guidelines, 1999 and The Securities and Exchange Board of India (Share Based Employee Benefits) Regulations, 2014;(Not applicable to the Company during the audit period)
- (e) The Securities and Exchange Board of India (Issue and Listing of Debt Securities) Regulations, 2008; (Not applicable to the Company during the audit period)
- (f) The Securities and Exchange Board of India (Registrars to an

- Issue and Share Transfer Agents) Regulations, 1993 regarding the Companies Act and dealing with client; (Not applicable to the Company during the audit period)
- (g) The Securities and Exchange Board of India (Delisting of Equity Shares) Regulations, 2009; (Not applicable to the Company during the audit period)
- (h) The Securities and Exchange Board of India (Buyback of Securities) Regulations,2018(Not applicable to the Company during the audit period) and
- Laws specifically applicable to the industry to which the Company belongs, as identified and compliance whereof as confirmed by the management
 - We have also examined compliance with the applicable clauses of the following:
- Secretarial Standards issued by The Institute of Company Secretaries of India with respect to board and general meetings

We report that during the period under review, the Company has complied with the provisions of the Act, Rules, Regulations, Guidelines etc. mentioned above. We further report that compliance of applicable financial laws including Direct and Indirect Tax laws by the Company has not been reviewed in this Audit since the same has been subject to review by the Statutory Auditors and other designated professionals.

We further report that:

the Board of Directors of the Company is duly constituted during the period under review. However, director PUSHPA MISHRA (DIN:07898390) was resigned in the month of February 2021.

Adequate notice is given to all directors to schedule the Board meetings, agenda and detailed notes on agenda were sent at least seven days in advance, or at shorter notice in compliance with the applicable provisions of the Act(where ever required)and a system exists for seeking and obtaining further information and clarifications on the agenda items before the meeting and for meaningful participation at the meeting by the Directors.

We further report that there are adequate systems and processes in the company commensurate with the size and operations of the company to monitor and ensure compliance with applicable laws, rules, regulations and guidelines.

We further report that it has been observed that the Company has shown 10 lakhs shares in physical form with promoters in their shareholding pattern where as, registrar & transfer agent (RTA) has shown the same in the name of Mr. Azam Essof Kolia under Nonresident Indian (NRI) shareholder (not a promoter). As per management, the transfer of above shares is still pending in the books of RTA due to certain approvals.

We further report that during the Audit Period, the Company had the following specific events:

1)In pursuant to the SEBI order dated 04.08.2017, the company has required to transfer 10 lakhs shares of Promoters to an independent trust as aprerequisite condition before making an application for listing of its shares on stock exchange.

Consequent to such order the company has transferred 10 lakhs shares to SBICAP trustee company Limited on 31stOctober 2019 and made application to BSE LTD. for listing of its shares on 29th November 2019, which is still under process as on date of signing this report.

FOR KSN & COMPANY COMPANY SECRETARIES

NAND KISHORE SHARMA MEM No: A32530 | COP No: 20657 UDIN:A032530C000411920 DATE: 02nd June 2021

DATE: 02nd June 20 PLACE: KOLKATA

Note: This report is to be read with letter of even date which is Annexure "A" and forms an integral part of this report.



'ANNEXURE A'

To, The Members, ARCL ORGANICS LIMITED (U24121WB1992PLC056562) RAMPUR, P.S. MAHESHTALA Parganas South KOLKATA (WB)-700141

Our report of even date is to be read along with letter.

- Maintenance of Secretarial records as per applicable standards, is the responsibility of the management of the Company. Our responsibility is to express an opinion on these secretarial records based on our audit.
- 2. We have followed the audit practices and process as were appropriate to obtain reasonable assurance about the correctness of the contents of the secretarial records. The verification was done on the test basis to ensure that correct facts are reflected in secretarial records. We believe that the process and practices, we have followed provide a reasonable basis for our opinion.
- 3. We have not verified the correctness and appropriateness of financial records and Books of Accounts of the Company.
- 4. Wherever required, we have obtained the Management

- representation about the Compliance of Laws, rules and regulations and happening of events etc.
- The Compliance of the provisions of Corporate and other applicable laws, rules, regulations, standards is the responsibility of management. Our examination was limited to the verification of procedure on test basis.
- The Secretarial Audit report is neither an assurance as to future viability of the company nor of the efficiency or effectiveness with which the management has conducted the affairs of the Company.

FOR KSN & COMPANY COMPANY SECRETARIES

NAND KISHORE SHARMA MEM No: A32530 | COP No: 20657 UDIN: A032530C000411920 DATE: 02nd June 2021

PLACE: KOLKATA

INDEPENDENT AUDITOR'S REPORT

TO THE MEMBERS OF ARCL ORGANICS LIMITED

Report on the Audit of the Standalone Ind AS Financial Statements

Opinion

1. We have audited the accompanying standalone financial statements of ARCL Organics Limited("the Company"), which comprise the Balance Sheet as at 31st March 2021, the Statement of Profit and Loss (including Other Comprehensive Income), the Statement of Cash Flows, the Statement of Changes in Equity for the year then ended on that date and notes to the financial statements including a summary of significant accounting policies and other explanatory information(herein after referred to as "Standalone Financial Statements").

In our opinion and to the best of our information and according to the explanations given to us, the aforesaid standalone financial statements give the information required by the Companies Act, 2013 ("the Act") in the manner so required and give a true and fair view in conformity with the accounting principles generally accepted in India, of the state of affairs of the Company as at March 31, 2021, its profit(including Other Comprehensive Loss), Changes in equity and its cash flows for the year ended on that date.

Basis for Opinion

2. We conducted our audit in accordance with the Standards on Auditing (SAs) specified under section 143(10) of the Act. Our responsibilities under those Standards are further described in the Auditor's Responsibilities for the Audit of the standalone Financial Statements section of our report. We are independent of the Company in accordance with the Code of Ethics issued by the Institute of Chartered Accountants of India together with the ethical requirements that are relevant to our audit of the standalonefinancial statements under the provisions of the Actand the Rules thereunder, and we have fulfilled our other ethical responsibilities in accordance with these requirements and the Code of Ethics. We believe that the audit evidence we have obtained is sufficient and appropriate to provide a basis for our opinion.

Other Information

- 3. The Company's Board of Directors is responsible for the other information. The otherinformation comprises the information included in the Management Discussion and Analysis; Board's Report including Annexures to Board Report, and Shareholders' Informationbut does not include the standalone financial statements and our auditor's report thereon. Theaforesaid documents are expected to be made available to us after the date of this auditor's report.
- Our opinion on the standalone financial statements does not cover the other information and we do notexpress any form of assurance or conclusion thereon.
- 5. In connection with our audit of the standalone financial statements, our responsibility is to read the otherinformationwhen it becomes available and, in doing so, consider whether the other information is materially inconsistentwith the standalone financial statements or our knowledge obtained in the audit, or otherwise appears to bematerially misstated.

6. When we read the aforesaid documents, if we conclude that there is a material misstatement therein, we are required to communicate the matters to those charged with governance.

Management's Responsibility for the Standalone Ind AS Financial Statements

- The Company's Board of Directors is responsible for the matters stated in section 134(5) of the Companies Act, 2013 ("the Act") with respect to the preparation of these standalone financial statements that give a true and fair view of the financial position, financial performance, changes in equity and cash flows of the Company in accordance with the accounting principles generally accepted in India, including the accounting Standards specified under section 133 of the Act. This responsibility also includes maintenance of adequate accounting records in accordance with the provisions of the Act for safeguarding of the assets of the Company and for preventing and detecting frauds and other irregularities; selection and application of appropriate accounting policies; making judgments and estimates that are reasonable and prudent; and design, implementation and maintenance of adequate internal financial controls, that were operating effectively for ensuring the accuracy and completeness of the accounting records, relevant to the preparation and presentation of the financial statement that give a true and fair view and are free from material misstatement, whether due to fraud or error.
- 8. In preparing the financial statements, management is responsible for assessing the Company's ability to continue as a going concern, disclosing, as applicable, matters related to going concern and using the going concern basis of accounting unless management either intends to liquidate the Company or to cease operations, or has no realistic alternative but to do so.
- The Board of Directors are also responsible for overseeing the company's financial reporting process.

Auditor's Responsibility for the Audit of the Ind AS Financial Statements

- 10. Our objectives are to obtain reasonable assurance about whether thefinancial statements as a whole are free from material misstatement, whether due to fraud or error, and to issue an auditor's report that includes our opinion. Reasonable assurance is a high level of assurance, but is not a guarantee that an audit conducted in accordance with SAs will always detect a material misstatement when it exists. Misstatements can arise from fraud or error and are considered material if, individually or in the aggregate, they could reasonably be expected to influence the economic decisions of users taken on the basis of these financial statements.
- 11. As part of an audit in accordance with SAs, we exercise professional judgment and maintain professional skepticism throughout the audit. We also:
 - Identify and assess the risks of material misstatement of the financial statements, whether due to fraud or error, design and perform audit procedures responsive to those risks, and obtain audit evidence that is sufficient and appropriate to provide a basis for our opinion. The risk of not detecting a material misstatement resulting from fraud is higher than for one resulting from error, as fraud may involve collusion, forgery, intentional omissions, misrepresentations, or the override of internal control.



ARCL Organics Limited

- Obtained an understanding of internal control relevant to the audit in order to design audit procedures that are appropriate in the circumstances. Under Section 143(3) (i) of the Companies Act, 2013, we are also responsible for expressing our opinion on whether the company has adequate internal financial controls system in place and the operating effectiveness of such controls.
- Evaluate the appropriateness of accounting policies used and the reasonableness of accounting estimates and related disclosures made by management.
- Conclude on the appropriateness of management's use of the going concern basis of accounting and, based on the audit evidence obtained, whether a material uncertainty exists related to events or conditions that may cast significant doubt on the Company's ability to continue as a going concern. If we conclude that a material uncertainty exists, we are required to draw attention in our auditor's report to the related disclosures in the financial statements or, if such disclosures are inadequate, to modify our opinion. Our conclusions are based on the audit evidence obtained up to the date of our auditor's report. However, future events or conditions may cause the Company to cease to continue as a going concern.
- Evaluate the overall presentation, structure and content of the financial statements, including the disclosures, and whether the financial statements represent the underlying transactions and events in a manner that achieves fair presentation.
- 12. Materiality is the magnitude of misstatements in the standalone financial statements that, individually or in aggregate, makes it probable that the economic decisions of a reasonably knowledgeable user of the financial statements may be influenced. We consider quantitative materiality and qualitative factors in (i) planning the scope of our audit work and in evaluating the results of our work; and (ii) to evaluate the effect of any identified misstatements in the financial statements.

Report on Other Legal and Regulatory Requirements

- 13. As required by the Companies (Auditor's Report) Order, 2016 ("the Order") issued by the Central Government of India in terms of sub –section (11) of section 143 of the Act, we give in the Annexure-A, a statement on the matters specified in paragraphs 3 and 4 of the Order, to the extent applicable.
- 14. As required by Section 143 (3) of the Act, we report that:
 - (a) We have sought and obtained all the information and explanations which to the best of our knowledge and belief were necessary for the purposes of our audit.
 - (b) In our opinion, proper books of account as required by law have been kept by the Company so far as it appears from our examination of those books.
 - (c) The Balance Sheet, the Statement of Profit and Loss (including other comprehensive income), the Cash Flow Statement and the Statement of Changes in Equity dealt with by this report are in agreement with the books of account.

- (d) In our opinion, the aforesaid Standalone financial statements comply with theAccounting Standards specified under Section 133 of the Act, read with Rule 7 of the Companies (Accounts) Rules, 2014.
- (e) On the basis of the written representations received from the directors as on 31st March, 2021 taken on record by the Board of Directors, none of the directors is disqualified as on 31st March, 2021 from being appointed as a director in terms of Section 164 (2) of the Act;
- (f) With respect to the adequacy of the internal financial controls over financial reporting of the Company and the operating effectiveness of such controls, refer to our separate Report in "Annexure B".
- (g) With respect to the other matters to be included in the Auditor's Report in accordance with the requirements of section 197(16) of the Act, as amended:
 - In our opinion and to the best of our information and according to the explanations given to us, the remuneration paid by the Company to its directors during the year is in accordance with the provisions of section 197 of the Act.
- (h) With respect to the other matters to be included in the Auditor's Report in accordance with Rule 11 of the Companies (Audit and Auditors) Rules, 2014, in our opinion and to the best of our information and according to the explanations given to us:
 - The Company has disclosed the impact of pending litigations on its financial position in its financial statements – Refer Note 35 of the standalone financial statements
 - The Company did not have any long-term contracts including derivative contracts for which there were any material foreseeable losses.
 - c. There were no amounts which were required to be transferred to the Investor Education and Protection Fund by the Company.

For JSUS & Associates

Chartered Accountants Firm Registration No: 329784E

(Adrish Roy)

Place : Kolkata Partner
Date : 08.06.2021 Membership No. 055826
UDIN- 21055826AAAAAM6936

ANNEXURE- A: TO THE INDEPENDENT AUDITOR'S REPORT To the Members of ARCL ORGANICS LIMITED

[Referred to in paragraph 13 of the Auditors' Report of even date]

- (a) The Company is maintaining proper records showing full particulars including quantitative details and situation of Property, plant and equipments.
 - (b) As explained to us, the company has a system of verifying all its major Property, Plant & Equipments over a period of three years. The Property, Plant & Equipments so scheduled for verification during this year have been physically verified. The discrepancies noticed on such verification were not material and have been properly dealt with in the books of accounts.
 - (c) On the basis of our examination of title deeds of the Company's immovable properties produced to us, the immovable properties are held in the name of the Company.
- The inventory has been physically verified by the management during the year. The discrepancies noticed on physical verification of inventory as compared to book records were not material and have been properly dealt with in the books of account.
- 3. (a) According to the information and explanations given to us and based on the audit procedures conducted by us, the Company has granted unsecured loans to subsidiaries companies covered in the register maintained under section 189 of the Companies Act, 2013. The terms and conditions of these loans in our opinion are not prejudicial to the interests of the Company.
 - (b) There is no stipulation regarding recovery of loans as these loans are repayable on demand.
 - (c) The aforesaid loans being repayable on demand, there is no amount overdue for more than ninety days in respect of recovery of principal and interest of the above loans.

- 4. According to the information and explanations given to us and the records of the Company examined by us, the provisions of section 185 and 186 of the Companies Act, 2013, have been complied with in respect of loans, investments guarantees and securities given by the Company.
- The Company has not accepted any deposits within the meaning of Sections 73 to 76 of the Act and the rules framed there under.
- 6. We have broadly reviewed the books of accounts maintained by the Company in respect of products where, pursuant to the Rules made by the Central Government of India, the maintenance of cost records has been prescribed under sub-section (1) of Section 148 of the Act and are of the opinion that prima facie, the prescribed accounts and records are under process and yet to be updated. We have, however, not made a detailed examination of these books and records to determine whether they are accurate or complete.
- 7. (a) According to the information and explanations given to us and the records of the Company examined by us, in our opinion, the Company is generally regular in depositing the undisputed statutory dues including provident fund, employees' state insurance, income-tax, duty of customs, goods and services tax, cess and any other statutory dues, as applicable, with the appropriate authorities.
 - (b) According to the information and explanations given to us and the records of the Company examined by us, the particulars of dues of Income Tax, Sales tax, Excise Duty & Service Tax as at 31st March 2021which has not been deposited on account of a dispute are as follows.

Name of the statute	Nature	Amount (Rs. in lakhs)	Period to which the amount relates	Forum where the dispute is pending
Income tax Act, 1961	Income Tax	640.78	01.04.1988 to 25.08.1998	High Court Kolkata
Income tax Act, 1961	Income Tax	316.97	2008-09 to 2014-15	Commissioner (Appeal)
Central Excise Act,1944 and Finance Act,1994	Excise Duty, Service Tax*	17.685	Various years from 2003-04	Commissioner (Appeal)
Central Excise Act,1944 and Finance Act,1994	Excise Duty, Service Tax*	396.34	2007-08	Central Excise and Service Tax Appellate Tribunal
West Bengal Sales Tax Act,1941	Sales Tax	115.42	Various years from 1995-96 to 1999-2000	Taxation Revisional Board/ Deputy Commissioner of Commercial Tax
		137.04	Various years from 2005-06 to 2011-12	Joint Commissioner/ Sr. Joint Commissioner/ Assistance Commissioner of Sales Tax

^{*}Above amount does not include Penalty



- According to the information and explanation given to us and the records of the Company examined by us, the Company has not defaulted in repayment of duesof loans or borrowings to any banks.
 - The Company has neither taken any loan from financial institutions or Government nor issued any debentures.
- In our opinion, and according to the information and explanation given to us, on an overall basis, the money raised by Company during the year by way of term loan have been applied for the purpose for which they were obtained.
 - The Company has not raised any money by way of initial public offer or further public offer (including debt instruments).
- 10. During the course of our examination of the books and records of the Company, carried out in accordance with the generally accepted auditing practices in India, and according to the information and explanations given to us, we have neither come across any instance of fraud on or by the Company, noticed or reported during the year, nor have we been informed of such case by the management.
- 11. According to the information and explanations given to us and the records of the company examined by us, total managerial remuneration paid/ payable as reflected in the financial statements for the year ended 31st March 2021 are in accordance with the requisite approvals mandated by the provisions of section 197 read with Schedule V of the Act.
- 12. The related statutes are not applicable as the Company is not a Nidhi Company.
- 13. According to the information and explanations given to us and the records of the Company examined by us, the company has complied with the requirements of sections 177 and 188 of the Act with respect to its transactions with the related parties. Pursuant to the requirement of the applicable Accounting Standard, details of the related party transactions have been disclosed in Note 29 of the standalone financial statements for the year under audit.

- The Company has neither made any preferential allotment of shares nor fully or partly convertible debentures during the year under audit.
- 15. According to the information and explanations given to us and the records of the Company examined by us, the Company has not entered into any non-cash transactions, with any director of the Company or persons connected with them, involving acquisition of assets by or from them for consideration other than cash.
- 16. In our opinion, and according to the information and explanations given to us, not being a non-banking financial company, the Company is not required to be registered under section 45-IA of the Reserve Bank of India Act, 1934.

For JSUS & Associates

Chartered Accountants Firm Registration No: 329784E

(Adrish Roy)

Place : Kolkata Partner
Date : 08.06.2021 Membership No. 055826
UDIN-21055826AAAAAM6936

ANNEXURE- B TO THE INDEPENDENT AUDITOR'S REPORT To the Members of ARCL ORGANICS LIMITED

[Referred to in paragraph 14 (f) of the Independent Auditor's Report of even date]

Report on the Internal Financial Control under Clause (i) of Sub-sections 3 of Section 143 of the Companies Act, 2013 ("the Act")

 We have audited the internal financial controls over financial reporting of ARCL ORGANICS LIMITED("the Company") as of 31st March, 2021 in conjunction with our audit of the financial statements of the Company for the year ended on that date.

Management's Responsibility for Internal Financial Control

2. The Company's management is responsible for establishing and maintaining internal financial control based on the internal control over financial reporting criteria established by the Company considering the essential components of internal control stated in the Guidance Note on Audit of Internal Financial Controls over Financial Reporting (the "Guidance Note") issued by the Institute of Chartered Accountants of India (ICAI). These responsibilities include the design, implementation and maintenance of adequate internal financial controls that were operating effectively for ensuring the orderly and efficient conduct of its business, including adherence to company's policies, the safeguarding of its assets, the prevention and detection of frauds and errors, the accuracy and completeness of the accounting records, and the timely preparation of reliable financial information, as required under the Companies Act, 2013.

Auditors' Responsibility

- 3. Our responsibility is to express an opinion on the Company's internal financial controls over financial reporting based on our audit. We conducted our audit in accordance with the "Guidance Note" and the Standard on Auditing, issued by ICAI and deemed to be prescribed under section 143(10) of the Act, to the extent applicable. Those Standards and the Guidance Note require that we comply with ethical requirements and plan and perform the audit to obtain reasonable assurance about whether adequate internal financial controls over financial reporting was established and maintained and if such controls operated effectively in all material respects.
- 4. Our audit involves performing procedures to obtain audit evidence about the adequacy of the internal financial controls system over financial reporting and their operating effectiveness. Our audit of internal financial controls over financial reporting includes obtaining an understanding of internal financial control over financial reporting, assessing the risk that a material Weakness exists, and testing and evaluating the design and operating effectiveness of internal controls based on the assessed risk. The procedure selected depends on the auditor's judgment, including the assessment of the risk of material misstatement of the financial statement, whether due to fraud or error.
- We believe that the audit evidence we have obtained is sufficient and appropriate to provide a basis for our audit opinion on the Company's internal financial controls system over financial reporting.

Meaning of Internal Financial Control over Financial Reporting

A Company's internal financial control over financial reporting is a
process designed to provide reasonable assurance regarding
the reliability of financial reporting and the preparation of financial
statements for external purposes in accordance with generally
accepted accounting principles. A Company's internal financial

control over financial reporting includes those policies and procedures that

- Pertain to the maintenance of the records that, in reasonable detail, accurately and fairly reflect the transactions and dispositions of the assets of the company;
- 2) provide reasonable assurance that the transactions are recorded as necessary to permit preparation of financial statements in accordance with generally accepted accounting principles, and that receipts and expenditure of the Company are being made only in accordance with authorization of management and directors of company; and
- provide reasonable assurance regarding prevention or timely detection of unauthorized acquisition, use, or disposition of the Company's assets that could have a material effect on the financial statements.

Inherent Limitations of Internal Financial Control over Financial Reporting

7. Because of inherent limitation of internal financial control over financial reporting, including the possibility of collusion or improper management override of controls, material misstatements due to errors or fraud may occur and not be detected. Also, projections of any evaluations of the internal financial control over financial reporting to future periods are subject to the risk that the internal financial control over financial reporting may become inadequate because of changes in conditions, or that the degree of compliance with the policies or procedures may deteriorate.

Opinion

8. In our opinion, the Company has, in all material respect, an adequate internal financial controls system over financial reporting and such internal financial controls over financial reporting were operating effectively as at 31st March 2021, based on the internal control over financial reporting criteria established by the company considering, the essential components of internal control stated in the Guidance Note on Audit of Internal Financial Control Over Financial Reporting, issued by ICAI.

For JSUS & Associates

Chartered Accountants Firm Registration No: 329784E

(Adrish Roy)

Place : Kolkata Partner

Date : 08.06.2021 Membership No. 055826

UDIN- 21055826AAAAAAM6936



Balance Sheet as at 31st March 2021

Amount in ₹

	Note No.	As on 31.03.2021	As on 31.03.2020
Non-current assets			
Property, Plant and Equipment	2	193,797,922	200,012,542
Right of Use	2	2,053,022	_
Financial Assets		, , .	
(i) Investments	3	12,347,224	12,313,522
(ii) Other financial Assets	4	3,258,363	3,258,363
(iii) Loans	10	-	_
Deferred Tax Assets (Net)	5	_	4,149,951
Total Non - Current Assets		211,456,531	219,734,378
Current assets			
Inventories	6	62,673,714	57,277,183
Financial Assets	0	02,073,714	37,277,103
(i) Trade receivables	7	228,790,454	168,136,677
	8	13.749.779	9.548.897
(ii) Cash and cash equivalents (iii) Other Bank Balances	9	62,755,998	62,088,078
(ii) Other Bank Balances	10	5,219,255	283,817
(v) Other Financial Assets	4	281,500	265,000
Current Tax Assets	11	•	7,528,626
Other current assets	12	12,765,886 19,998,809	20,650,774
Total Current Assets	12	406,235,396	325,779,052
Total Assets		617,691,927	545,513,430
EQUITY AND LIABILITIES		017,091,927	343,313,430
Equity			
Equity Share capital	13	80,000,000	80.000.000
Other Equity	14	234,975,815	163,951,549
. Total equity	14	314,975,815	243,951,549
LIABILITIES		314,973,013	243,331,343
Non-current liabilities			
l Financial Liabilities			
(i) Borrowings	15	21,628,739	57,376,430
(ii) Other financial liabilities	16	31,343,659	34,000,000
Provisions	17	21,105,168	17,567,619
Deferred Tax Liabilities (Net)	5	15,545,649	17,307,019
Total non-current liabilities	3	89,623,215	108,944,049
Current liabilities		09,023,213	100,344,043
Financial Liabilities			
(i) Borrowings	15	63,557,183	57,498,805
(ii) Trade payables	10	-	07,400,000
Outstanding dues to Micro and Small enterprises		342.200	601.346
Outstanding dues to Micro and Small enterprises Outstanding dues to parties other than Micro and Small enterprises	18	107,270,505	108,241,625
(iii) Other financial liabilities	16	21,172,864	18,956,927
Provisions	17	6,398,971	4,919,056
Other current liabilities	19	14,351,174	2,400,073
Total Current Liabilities	19	213,092,898	192,617,832
Total liabilities		302,716,112	204 564 004
Total liabilities		302,110,112	301,561,881
Total Equity & Liabilities		617,691,927	545,513,430

Significant accounting policies Additional notes to financial statements

27- 44

The above balance sheet should be read in conjunction with the accompanying notes In terms of our report of even date

For and on behalf of the Board

For JSUS & Associates Chartered Accountants (Firm registration no. 329784E)

> Navneet Bagri Chief Financial Officer

Suraj Ratan Mundhra

Managing Director DIN-00681223

Adrish Roy Partner

(Membership no. 055826)

Place: Kolkata Date: 08/06/2021 Sonali Chaubey Company Secretary (Membership no. A42299)

Mukesh Mundhra

Director DIN-00658602

28



Statement of Profit and loss as on 31st March 2021			
	Notes	As on 31.03.2021	As on 31.03.2020
I. Revenue from operations	20	866,713,217	707,853,032
II. Other income	21	14,139,592	11,148,103
III. Total Revenue (I + II)		880,852,810	719,001,135
IV. Expenses:			
Cost of materials consumed	22	575,446,519	465,681,767
Purchase of stock-in-trade		-	-
Changes in inventories of work-in-progress, stock-in-trade and finished goods	23	(6,599,411)	1,957,220
Employee benefit expense	24	65,449,405	59,889,881
Finance costs	25	19,197,334	30,357,202
Depreciation and amortisation expense	2	14,854,732	14,253,368
Other expenses	26	109,474,693	113,093,682
Total expenses		777,823,272	685,233,120
V. Profit before tax (III - IV)		103,029,538	33,768,015
Income tax expenses			
- Current tax		15,510,916	4,532,882
- MAT Credit		(5,280,207)	-
- Deferred tax		19,695,602	3,520,641
Total tax expense		29,926,311	8,053,523
Profit after tax		73,103,227	25,714,492
Other comprehensive income		, ,	, ,
Items that will not be reclassified to profit or loss			
(a) Remeasurements Gains/(Losses) on Defined Benefit Plan		(2,112,663)	(3,157,363)
(b) Gains/(Losses) on fair valuation of Equity Instruments		33,702	(123,164)
Other comprehensive income for the year, net of tax		(2,078,961)	(3,280,527)
Total comprehensive income for the year		71,024,266	22,433,965
Earnings per equity share attributable to owners of ARCL Organics Limited."	1	1 1,1 = 1, = 30	, ,
Basic earnings per share		9.14	3.21
Diluted earnings per share		9.14	3.21

Summary of Significant Accounting Policies 1 27- 44 Additional notes to financial statements

In terms of our report of even date

For and on behalf of the Board

For JSUS & Associates **Chartered Accountants** (Firm registration no. 329784E)

Adrish Roy Partner (Membership no. 055826) Place: Kolkata

Date: 08/06/2021

Suraj Ratan Mundhra **Managing Director** DIN-00681223

Navneet Bagri Chief Financial Officer Mukesh Mundhra Director DIN-00658602

Sonali Chaubey **Company Secretary** (Membership no. A42299)

Statement of Changes in Equity for the year ended 31st March 2021

A. Equity Share Capital

	Notes	Amount in ₹
As at 1 April 2019	13	80,000,000
Changes in equity share capital		
As at 31 March 2020		80,000,000
Changes in equity share capital		
As at 31 March 2021		80,000,000

B. Other Equity Amount in ₹

				Other Comprehe		
	Notes			-		
		Securities Premium Reserve		Remeasurements of the defined	Fair Valuation of Equity	Total other equity
				benefit plans	Instrument	
Balance at 31 March 2019		112,250,000	28,825,071	515,165	(72,652)	141,517,584
Profit for the year]		25,714,492			25,714,492
Other comprehensive income				(3,157,363)	(123,164)	(3,280,527)
Total comprehensive income for the year	1		25,714,492	(3,157,363)	(123,164)	22,433,965
	14					
Balance at 31 March 2020		112,250,000	54,539,563	(2,642,198)	(195,816)	163,951,549
Profit for the year			73,103,227			73,103,227
Other comprehensive income				(2,112,663)	33,702	(2,078,961)
Total comprehensive income for the year]	-	73,103,227	(2,112,663)	33,702	71,024,266
Balance at 31 March 2021		112,250,000	127,642,790	(4,754,861)	(162,114)	234,975,815



Cash Flow Statement for the	year ended 31st	March, 2021		Amount in ₹
	As on 3	1.03.2021	As on 31.0	03.2020
A. Cash Flow from Operating Activities				
Net profit before tax as per Statement of Profit and Loss Adjustments for:		103,029,538		33,768,015
Depreciation on Tangible Assets	14,854,732		14,253,368	
Interest Income	(3,663,834)		(4,775,980)	
Interest Expense Acturial Gain /loss transfeed to OCI	12,708,176 (2,078,961)		21,618,786 (3,280,527)	
	(2,070,001)	21,820,113	(0,200,021)	27,815,647
Operating Profit Before Working Capital Changes	(4.000.007)	124,849,650	25 252 742	61,583,662
Increase / (Decrease) in Trade Payables Increase / (Decrease) in Other Current Liabilities	(1,230,267) 11,951,101		35,352,713 (16,155,897)	
Increase / (Decrease) in Short Term Provisions	1,479,915		193,119	
Increase / (Decrease) in Long Term Provisions	3,537,549		3,222,932	
Increase / (Decrease) in Other Current financial Liabilities Increase / (Decrease) in Other Non Current financial Liabilities	2,215,937 (2,656,341)		18,956,927	
(Increase) / Decrease in Other Bank balances	(667,920)		1,719,908	
(Increase) / Decrease in Trade receivables	(60,653,777)		(357,198)	
(Increase) / Decrease in Inventories (Increase) / Decrease in Loans and Advances	(5,396,531) (4,935,438)		(6,474,468) (63,794)	
(Increase) / Decrease in Other Current Assets	(4,816,005)		12,516,069	
(Increase) / Decrease in Other Current Financial Assets	(16,500)		-	
(Increase) / Decrease in Other Non Current financial Assets (Increase) / Decrease in Long Term Loans & Advances	-	(61,188,277)	(159,443) 3,414,717	52,165,585
Cash generated from operations		63,661,373	3,414,717	113,749,248
Taxes paid (Net of refunds)		10,000,000		661,667
Net cash Generated/(used) from operating activities (A)		53,661,373		113,087,581
B. Cash Flow from Investing Activities				
Purchase of fixed Assets	(11,077,133)		(8,124,156)	-
Disposal of Fixed Assets Investments in Subsidiaries	383,999 (33,702)		172,167 123,164	_
Interest Received	3,663,834		4,775,980	-
Net cash from investing activities (B)		(7,063,003)		(3,052,845)
C. Cash flow From Financing Activities				
[Proceeds from short - term borrowings	6,058,379		(101,825,352)	
Proceeds/(Repayment) from long - term borrowings Interest Paid	(35,747,691) (12,708,176)	(42,397,488)	16,268,663 (21,618,786)	(107,175,476)
Net cash used for financing activities (C)	(12,700,170)	(42,397,488)	(21,010,700)	(107,175,476)
Net Increase/(decrease in cash and cash equivalents (A+B+C)		4,200,883		2,859,260
Cash and Cash equivalent at the beginning of the year		9,548,897		6,689,637
Cash and Cash equivalent at the end of the year		13,749,779		9,548,897
Changes in Cash and Cash Equivalents - Increase/(Decrease)		(4,200,882)		(2,859,260)

This is the Cash Flow Statement referred to in our report of even date.

For and on behalf of the Board

For JSUS & Associates **Chartered Accountants** (Firm registration no. 329784E)

Navneet Bagri

Suraj Ratan Mundhra

Managing Director

DIN-00681223

Mukesh Mundhra Director DIN-00658602

Partner (Membership no. 055826) Chief Financial Officer

Sonali Chaubey Company Secretary (Membership no. A42299)

Place: Kolkata Date: 08/06/2021

Adrish Roy

NOTES FORMING PART OF THE STANDALONE FINANCIAL STATEMENTS

Note 1 Corporate Information, Significant Accounting Policies and Significant Accounting Judgements, Estimates and Assumptions

A. Corporate information

ARCL Organics Ltd was incorporated on 8th September, 1992. It is a public limited company having its registered office at Rampur, Budge Budge Trunk Road, Kolkata- 700141, West Bengal. The Company is engaged in the business of manufacturing and selling of chemical based product, Resins, Additives, Hardeners and specialized One-Shot Resins. Over the years, ARCL hasbroadened its product range and is having an integrated & computerized fully automated petrochemical complex. The Company caters to both domestic and export market.

Today along with a wide range of Resins & Additives, Hardeners and specialized One-Shot Resins, ARCL has the expertise to offer tailor-made solutions as per its client's requirements.

B. Significant accounting policies

1. Basis of accounting and preparation of financial statements

The financial statements of the Company have been prepared in accordance with the Indian Accounting Standard (Ind AS), as notified by Ministry of Corporate Affairs pursuant to Section 133 of the Companies Act, 2013, Companies (Indian Accounting Standards) Rules, 2015 and other relevant provisions of the act.

The financial statements have been prepared under the historical cost convention with the exception of certain assets and liabilities that are required to be carried at fair value by Ind AS. Fair Value is the price that would be received to sell an asset or paid to transfer of liabilities in an orderly transaction between market participants at the measurement date.

Accounting policies are consistently applied except where a newly issued accounting standard is initially adopted or a revision to an existing accounting standard requires a change in accounting policy hitherto in use.

The Ind AS financial statements are presented in INR which is the Company's functional and presentation currency and all values are rounded to the nearest lakhs, except when otherwise indicated. Accounting policies have been consistently applied except where a newly issued accounting standard is initially adopted or a revision to an existing accounting standard requires a change in the accounting policy hitherto in use.

2. Use of estimates

The preparation of the Financial Statements in conformity with IND AS requires the management to make estimates, judgments and assumptions. These estimates, judgment and assumptions affect the application of accounting policies and the reported amount of Assets and Liabilities and disclosure of contingent Liabilities on the date of the Financial Statements and reported amounts of revenues and expenses for the year.

Estimates and underlying assumptions are reviewed on an ongoing basis. Revisions to accounting estimates are recognised in the period in which the estimates are revised and future periods are affected.

Key sources of estimation of uncertainty at the date of the financial statements, which may cause a material adjustment to the carrying amounts of assets and liabilities within the next financial year, is in respect of impairment of investments, useful lives of property, plant and equipment, valuation of deferred tax assets, provisions and contingent liabilities and fair value measurement of financial instruments have been discussed below. Key source of estimation of uncertainty in respect of revenue recognition and employee benefits have been discussed

in their respective policies.

Useful lives of property, plant and equipment

The Company reviews the useful life of property, plant and equipment at the end of each reporting period. This reassessment may result in change in depreciation expense in future periods.

Valuation of deferred tax assets

The Company reviews the carrying amount of deferred tax assets at the end of each year.

3. Current and Non-current Classification

The Company presents assets and liabilities in the balance sheet based on current/ non-current classification. An asset is treated as current when it is:

- Expected to be realised or intended to be sold or consumed in normal operating cycle
- Held primarily for the purpose of trading
- Expected to be realised within twelve months after the reporting period, or
- Cash or cash equivalent unless restricted from being exchanged or used to settle a liability for at least twelve months after the reporting period

All other assets are classified as non-current.

Aliability is current when:

- It is expected to be settled in normal operating cycle
- It is held primarily for the purpose of trading
- It is due to be settled within twelve months after the reporting period, or
- There is no unconditional right to defer the settlement of the liability for at least twelve months after the reporting period

The Company classifies all other liabilities as non-current.

Deferred tax assets and liabilities are classified as non-current assets and liabilities.

The operating cycle is the time between the acquisition of assets for processing and their realisation in cash and cash equivalents. The Company has identified twelve months as its operating cycle.

4. Property, Plant and Equipment (PPE)

Property, plant and equipment are carried at the cost of acquisition or construction less accumulated depreciation. Costs directly attributable to acquisition are capitalized until the property, plant and equipment are ready for use, as intended by management.

Freehold land is carried at its historical cost. Historical cost includes expenditure that is directly attributable to the acquisition of items.

Any subsequent costs are included in the assets carrying amount or recognized as a separate asset, as appropriate, only when it is probable that future economic benefits associated with the item will flow to the company and the cost of the item can be measured reliably. All other repairs and maintenance are recognized in profit or loss as incurred.

The cost of property, plant and equipment comprises its purchase price net of any trade discounts and rebates, any import duties and other taxes (other than those subsequently recoverable from the tax authorities), any directly attributable expenditure on making the assets ready for its intended use, other incidental expenses and interest on borrowings attributable to acquisition of qualifying fixed assets up to the date the assets is ready for its intended use.

NOTES FORMING PART OF THE STANDALONE FINANCIAL STATEMENTS

5. Depreciation

Depreciable amount for assets is the cost of an asset, or other amount substituted for cost, less its estimated residual value. Depreciation on tangible assets has been provided on the straight-line method as per the useful life prescribed in Schedule II to the Companies Act, 2013. The assets residual values, useful life and method of depreciation are reviewed and adjusted if appropriate, at the end of each reporting period.

6. Impairment of Non-Financial Assets

The management periodically assesses using external and internal sources, whether there is an indication that both tangible and intangible asset may be impaired. An impairment loss is recognized wherever the carrying value of an asset exceeds its recoverable amount. An impairment loss for an asset is reversed if, and only if, the reversal can be related objectively to an event occurring after the impairment loss was recognized.

7. Investment in subsidiaries, associates and joint ventures

Investments in subsidiaries are accounted at cost in the financial statements.

8 Cash and Bank Balances

Cash and bank balances consist of:

(i) Cash and cash equivalents

Cash and cash equivalent in the balance sheet comprises of cash in hand and at bank, bank deposits and also short term deposits with an original maturity of three months or less, which is subject to an insignificant risk of change in value. These balances with banks are unrestricted for withdrawal and usage.

(ii) Other bank balances

These include balances and deposits with banks that are restricted for withdrawal and usage.

9. Inventories

Inventories are valued at cost or net realizable value, whichever is lower. Cost of inventories includes all the cost that are incurred in bringing the inventories to their present condition and location. Net realizable value is the estimated selling price in the ordinary course of business less the estimated costs of completion and the estimated cost necessary to make the sale.

10. Financial Instruments

Financial Asset Initial Recognition

Financial assets and financial liabilities are recognized in the company's statement of financial position when the company becomes a party to the contractual provisions of the instrument. The company determines the classification of its financial assets and liabilities at initial recognition.

Subsequent Measurement

The Subsequent measurement of financial assets depends on their classification which is as follows:

Financial Asset at Fair value through Profit or Loss

Financial assets at fair value through profit and loss include financial assets held for sale in the near term and those designated upon initial recognition at fair value through profit or loss.

Financial Asset measured at Amortized Cost

Loans, receivables and cash are non-derivative financial assets with fixed or determinable payments that are not quoted in an active market. Trade receivables do not carry any interest and are stated at their nominal value as reduced by appropriate allowance for estimated irrecoverable amounts based on the ageing of the receivables balance and historical experience. Individual trade receivables are written off when management deems them not to be collectible.

Financial Asset at Fair value through OCI

All equity investments, except investments in subsidiaries falling within the scope of Ind AS 109, are measured at fair value through Other Comprehensive Income (OCI). If the company decides to designate an equity instrument at fair value through OCI, then all fair value changes on the instrument, excluding dividends, are recognized in the OCI.

Financial Asset Derecognition

The company derecognizes a financial asset when the contractual rights to the cash flows from the assets expire orit transfers the financial asset and substantially all the risks and rewards of ownership of the asset. Upon derecognition of equity instruments designated at fair value through OCI, the associated fair value changes of that equity instrument is transferred from OCI to Retained Earnings.

Financial Liabilities - Initial recognition and measurement

Financial liabilities are classified, at initial recognition, as financial liabilities at amortized cost, loans and borrowings, or as payables, as appropriate.

Subsequent Measurement

The Subsequent measurement of financial liabilities depends on their classification which is as follows:

Interest bearing borrowings, trade payablesand other payables issued by the company are subsequently measured at amortized cost.

Measurement of Fair Values

Certain accounting policies and disclosures of the Company require the measurement of fair values, for both financial and non-financial assets and liabilities. The Company has an established control framework with respect to the measurement of fair values.

Trade Payables

These amounts represent liabilities for goods and services provided to the company prior to the end of financial year which are unpaid. These amounts are secured and unsecured. Trade and other payables are presented as current liabilities unless payment is not due within 12 months after the reporting period. Also, the segregation has been made for the micro, small and medium enterprises creditors.

11. Fair Value Measurement

Fair value is the price that would be received to sell an asset or paid to transfer a liability in an orderly transaction between market participants at the measurement date under current market conditions.

Fair Values are categorized into different levels in a fair value hierarchy based on the inputs used in the valuation techniques as follows:

Level 1: quoted prices (unadjusted) in active markets for identical assets or liabilities

Level 2: inputs other than quoted prices included in Level 1 that are observable for the asset or liability, either directly (i.e. as prices) or indirectly (i.e. derived from prices).

Level 3: inputs for the asset or liability that are not based on



observable market data (unobservable inputs).

When measuring the fair value of an asset or liability, the company uses observable market data as far as possible. If the inputs used to measure the fair value of an asset or a liability fall into a different level of the fair value hierarchy, then the fair value measurement is categorized in its entirety in the same level of the fair value hierarchy as the lowest level input that is significant to the entire measurement.

12. Borrowing

Borrowings are recognized at fair value. They are classified as current liabilities unless the company has the right to defer the settlement of the liability for atleast 12 months after the reporting period. Borrowings are removed from the balance sheet when the obligations is discharged, cancelled or expired.

13. Provisions and Contingent Liabilities

The Company recognizes a provision when there is a present obligation as a result of past event that probably requires an out flow of resources and a reliable estimate can be made of the amount of obligation. A disclosure for a Contingent Liability is made when there is a possible obligation from a past event but their existence will be confirmed by the occurrence or non-occurrence of one or more uncertain future events not wholly within the control of the company

14. Revenue Recognition

In accordance with Ind AS 115 "Revenue from Contracts with customers", Revenue from contracts with customers is recognized on transfer of control of promised goods or services to a customer at an amount that reflects the consideration to which the Company is expected to be entitled to in exchange for those goods or services.

(i) Sale of Goods

Revenue from the sale of goods is recognized when the Company satisfies the performance obligation in accordance with the provisions of contract with customer. This is achieved when control of the product has been transferred to the customer, which is generally determined when title, ownership, risk of obsolesce and loss pass to the customer and Company has present right to payment. The Company collects goods and services tax (GST) on behalf of the government and, therefore, these are not economic benefits flowing to the Company. Hence, they are excluded from revenue.

(ii) Interest Income

Interest Income is recognized based on time proportion basis considering the amount outstanding and the rate applicable. Interest Income is included in the Other Income in the statement of Profit and Loss.

15. Income Tax

(i) Current Income Tax

Current Income Tax is measured at the amount expected to be paid to the tax authorities in accordance with the Income Tax Act, 1961.

(ii) Deferred Tax

Deferred tax is provided using the balance sheet approach on temporary differences between the tax bases of assets and liabilities and their carrying amount for the financial reporting purposes at the reporting date. Deferred Tax assets are recognized to the extent that it is probable that taxable profit will be available against which the deductible temporary differences and the carry forward of

unused tax credits and unused tax losses can be utilized. Current and deferred tax is recognized in the statement of Profit and Loss, except to the extent that it relates to the items recognized in the other comprehensive income or directly in equity.

16. Employee benefits

The present value of the defined benefit obligations depends on a number of factors that are determined on a n actuarial basis using a number of assumptions

(i) Short-term obligations

Liabilities for wages and salaries, including non-monetary benefits that are expected to be settled wholly within 12 months after the end of the period in which the employees render the related service are recognized in respect of employees services upto the end of reporting and are measured at the amounts expected to be paid when the liabilities are settled.

(ii) Long term obligations

The liabilities for earned leave and sick leave that are not expected to be settled wholly within 12 months are measured at the present value of expected future payments to be made in respect of services made by employees upto the end of the reporting period. The benefits are discounted using the government securities at the end of reporting period.

(iii) Post employment obligations - Gratuity

The liability or asset recognized in the balance sheet in respect of defined benefit gratuity plans is the present value of the defined benefit obligation at the end of the reporting period less the fair value of the plan assets. The present value of the obligation is determined by discounting the estimated future cash outflows by reference to market yields at the end of the reporting period on government bonds that have the term approximating to the terms of the related obligations.

17. Earnings per Share

Basic earnings per share are computed by dividing the profit for the year attributable to the equity shareholders for the year by the weighted average number of shares outstanding during the year.

18. Cash Flow

The investing and financing activities in cash flow statement do not have a direct impact on current cash flows although they do affect the capital and asset structure of an entity. The company has disclosed these transactions, to the extent, material in notes to cash flow statement.

19. Segment Reporting

The Company has identified that its operating activity is a single primary business segment. Accordingly, whole of India has been considered as one geographical segment. Hence, segment reporting is not applicable.

20. Foreign Currencies

Transactions in foreign currencies are initially recorded by the Company at the functional currency spot rates (i.e. INR) at the date the transaction first qualifies for recognition. Monetary assets and liabilities denominated in foreign currencies are translated at the functional currency spot rates of exchange at the reporting date.

Foreign exchange gains and losses resulting from the settlement of transactions in foreign currencies and from the translation of monetary assets and liabilities denominated in foreign currencies

at year end exchange rates are generally recognized in Statement of Profit and Loss.

21. Research and Development

Research and Development expenditures of revenue nature are charged to Profit & Loss Account, while capital expenditure is added to the cost of fixed assets in the year in which these are incurred.

22. Lease

a. Where the Company is the lessee

The company recognizes a right-of-use asset and a lease liability at the lease commencement date. The right-of-use asset is initially measured at cost, which comprises the initial amount of the lease liability adjusted for any lease payments made at or before the commencement date, plus any initial direct costs incurred and an estimate of costs to dismantle and remove the underlying asset or to restore the underlying asset or the site on which it is located, less any lease incentives received.

The right-of-use asset is subsequently depreciated using the straight-line method from the commencement date to the earlier of the end of the useful life of the right-of-use asset or the end of the lease term. The estimated useful lives of right-of-use assets are determined on the same basis as those of property and equipment. In addition, the right-of-use asset is periodically reduced by impairment losses, if any, and adjusted for certain re-measurements of the lease liability.

The lease liability is initially measured at the present value of the lease payments that are not paid at the commencement date, discounted using the interest rate implicit in the lease or, if that rate cannot be readily determined, company's incremental borrowing rate.

Generally, the company uses its incremental borrowing rate as the discount rate.

Lease payments included in the measurement of the lease liability comprise the following:

Fixed payments, including in-substance fixed payments;

Variable lease payments that depend on an index or a rate, initially measured using the index or rate as at the commencement date;

Amounts expected to be payable under a residual value guarantee; and

The exercise price under a purchase option that the company is reasonably certain to exercise, lease payments in an optional renewal period if the company is reasonably certain to exercise an extension option, and penalties for early termination of a lease unless the company is reasonably certain not to terminate early.

Short-term leases and leases of low-value assets

The company has elected not to recognize right-of-use assets and lease liabilities for short-term leases of real estate properties that have a lease term of 12 months. The company recognises the lease payments associated with these leases as an expense on a straight-line basis over the lease term.

b. Where the Company is the lessor

Assets subject to operating leases are included in fixed assets. Lease income is recognised in the statement of profit and loss on a straight-line basis over the lease term. Costs, including depreciation are recognised as an expense in the statement of

Profit &Loss. Initial direct costs such as legal costs, brokerage costs, etc. are recognised immediately in the statement of Profit &Loss.

Assets given under a finance lease are recognised as a receivable at an amount equal to the net investment in the lease. Lease income is recognised over the period of the lease so as to yield a constant rate of return on the net investment in the lease. Initial direct costs relating to assets given on finance leases are charged to Statement of Profit and Loss.

23. Operating Segments

Operating segments are reported in a manner consistent with the internal reporting provided to the chief operating decisionmaker (CODM). The CODM who is responsible for allocating resources and assessing performance of the operating segments, has been identified as the Board of Directors of the Company.

24. Recent Pronouncement

On March 24, 2021, the Ministry of Corporate Affairs ("MCA") through a notification, amended Schedule III of the Companies Act, 2013. The amendments revise Division I, II and III of Schedule III and are applicable from April 1, 2021. Key amendments relating to Division II which relate to companies whose financial statements are required to comply with Companies (Indian Accounting Standards) Rules 2015 are:

Balance Sheet:

- Lease liabilities should be separately disclosed under the head 'financial liabilities', duly distinguished as current or noncurrent.
- Certain additional disclosures in the statement of changes in equity such as changes in equity share capital due to prior period errors and restated balances at the beginning of the current reporting period.
- Specified format for disclosure of shareholding of promoters.
- Specified format for ageing schedule of trade receivables, trade payables, capital work-in-progress and intangible asset under development.
- If a company has not used funds for the specific purpose for which it was borrowed from banks and financial institutions, then disclosure of details of where it has been used.
- Specific disclosure under 'additional regulatory requirement' such as compliance with approved schemes of arrangements, compliance with number of layers of companies, title deeds of immovable property not held in name of company, loans and advances to promoters, directors, key managerial personnel (KMP) and related parties, details of benami property held etc.

Statement of profit and loss:

 Additional disclosures relating to Corporate Social Responsibility (CSR), undisclosed income and crypto or virtual currency specified under the head 'additional information' in the notes forming part of the standalone financial statements.

The amendments are extensive and the Company will evaluate the same to give effect to them as required by law.



Amount in ₹

Note 2 Property, Plant and Equipment and Capital work-in progress.

	Freehold Land	Buildings	Office Building	Office Furniture Building and Fixtures	Car	Tanker	Electric Installation	Air Conditioner	Computer	Software	Office Equipments	Plant & Machinery progress	R&D Equipments	Total	Right of Use
oss carrying amount as on ril 1,2019	48,535,945	19,425,860	269,519	2,545,513	7,589,855	14,769,153	396,386	174,920	1,306,601		372,040	138,184,377		233,570,169	
ditions		135,819		719,600	1,852,256	611,117	22,600	171,271	365,562	111,760	229,141	3,846,530	58,500	8,124,156	
posals	•			-	937,859	-		1	1	-				937,859	
using gross carrying ount as on 31.03.2020	48,535,945	19,561,679	269,519	3,265,113	8,504,252	15,380,270	418,986	346,191	1,672,163	111,760	601,180	601,180 142,030,907	58,500	240,756,466	
ditions		125,270	-	2,347,548	593,369	300,000	596,000	27,665	284,571		69,595	3,817,396	90,008	8,258,422	2,818,711
posals	'	1	-	-	2,088,470	1		'	1		-	•		2,088,470	
sing gross carrying ount as on 31.03.2021	48,535,945	19,686,949	269,519	5,612,661	7,009,151	15,680,270	1,014,986	373,856	1,956,734	111,760	670,775	670,775 145,848,303	155,508	246,926,418 2,818,711	2,818,711
cumulated depreciation at 1 April 2019		2,492,078	8,882	644,000	1,580,752	3,012,152	97,629	90,942	479,325	,	93,695	18,756,792		27,256,248	
preciation charge during	,	1,260,831	4,421	350,644	1225826.76	1,792,780	56,513	39,556	293,219	4,412	57,209	9,167,744	213	14,253,368	
posals					765,692									765,692	
osing accumulated preciation as on 31.03.2020		3,752,909	13,302	994,644	2,040,887	4,804,932	154,143	130,498	772,544	4,412	150,904	27,924,536	213	40,743,924	
preciation charge during		1,111,961	4,421	366,299	1,174,180	1,758,661	56,931	47,261	243,454	17,704	91,179	9,209,908	7,084	14,089,043	765,689
posals					1,704,472									1,704,472	
sing accumulated															
eciation as on 31.03.2021	•	4,864,870	17,723	1,360,944	1,510,595	6,563,593	211,074	177,759	1,015,998	22,115	242,083	37,134,444	7,298	53,128,496	765,689
														-	
t carrying amount as at	48,535,945	16,933,782	260,638	1,901,513	6,009,103	11,757,000	298,757	83,978	827,276	1	278,344	119,427,585		206,313,921	
t carrying amount as at March 2020	48,535,945	15,808,770	256,217	2,270,468	6,463,365	10,575,338	264,844	215,693	899,619	107,348	450,276	114,106,371	58,287	200,012,541	'
t carrying amount as at March 2021	48,535,945	48,535,945 14,822,079	251,796	4,251,717	5,498,556	9,116,677	803,913	196,097	940,736	89,645	428,692	428,692 108,713,859	148,211	193,797,922 2,053,022	2,053,022

Note 3 Investments

	Amount	in ₹
Particulars	As at 31 March 2021	As at 31 March 2020
Non - Current Investments		
Investment in Equity Instruments		
(A) Investment in Subsidiaries - Unquoted (at Cost)		
(i) ARCL Petrochemicals Ltd	1,955,940	1,955,940
144344 shares (31.03.2020- 144344) shares of Rs. 10 each		
(ii) Ocilim Advisory Services Pvt Ltd	1,514,340	1,514,340
144344 shares (31.03.2020- 144344) shares of Rs. 10 each		
(iii) Wide Range Merchants Pvt Ltd	2,045,190	2,045,190
144344 shares (31.03.2020- 144344) shares of Rs. 10 each		
(iv) Allied Maritime & Infra Engineering Pvt Ltd	2,079,940	2,079,940
144344 shares (31.03.2020- 144344) shares of Rs. 10 each		
(v) Nocnex Chemicals Pvt Ltd	1,543,430	1,543,430
144344 shares (31.03.2020- 144344) shares of Rs. 10 each		
(vi)Yocnex Chemicals Pvt Ltd	1,543,430	1,543,430
144344 shares (31.03.2020- 144344) shares of Rs. 10 each		
(vii) Suksess Chemicals Pvt Ltd	1,543,430	1,543,430
144344 shares (31.03.2020- 144344) shares of Rs. 10 each	, ,	
·	12,225,700	12,225,700
(B) Investment in Others - Quoted* (FVTOCI)		
Bank of Baroda		
1640 Equity shares (31/03/2020- 1640)	121,524	87,822
	121,524	87,822
Total (A+B)	12,347,224	12,313,522

Note 4 Other financial Assets

	Amount	in ₹
Particulars	As at 31 March 2021	As at 31 March 2020
Non Current		
Deposit with CESC	3,258,363	3,258,363
Total	3,258,363	3,258,363
Current		
Security Deposits	281,500	265,000
Total	281,500	265,000

Note 5 Deferred tax Liability/Assets (net)

	Amoui	Amount in ₹		
Particulars	As at March 31, 2021	As at March 31, 2020		
Deferred Tax Assets:				
Timing difference on account of:				
Defined benefit obligations And Unabsorved depreciation	6,506,539	26,869,889		
Deferred Tax Assets (A)	6,506,539	26,869,889		
Less : Deferred Tax Liabilities				
Timing difference on account of:				
Property, plant and equipment	(22,052,190)	(22,719,938)		
Deferred Tax Liabilities (B)	(22,052,190)	(22,719,938)		
Deferred Tax Asset (Net)	(15,545,651)	4,149,951		

Note 6 : Inventories (valued at lower of cost and net realizable value) *

	Amoun	Amount in ₹		
Particulars	As at	As at		
	March 31, 2021	March 31, 2020		
Raw Materials	9,337,366	19,849,881		
Finished goods	34,316,891	27,717,480		
Stores and spares	19,019,457	9,709,822		
Total	62,673,714	57,277,183		

^{*} As taken, valued and certified by the management

Note 7: Trade Receivables

	Amoun	Amount in ₹	
Particulars	As at March 31, 2021	As at March 31, 2020	
Considered Good- Secured Considered Good- Unsecured Considered Good- Doubtful	228,790,454 -	- 168,136,677 -	
Total	228,790,454	168,136,677	

Note 8 Cash and Cash Equivalents

	Amoun	Amount in ₹		
Particulars	As at	As at		
	March 31, 2021	March 31, 2020		
(a) Balances with banks (i) In Current Account	10,232,994	5,650,960		
(b) Cash in hand	3,516,785	3,897,937		
Total Cash and Cash Equivalents	13,749,779	9,548,897		

Note 9 Other Bank Balances

	Amoun	Amount in ₹	
Particulars	As at	As at	
	March 31, 2021	March 31, 2020	
Earmarked Balances			
-Margin Money	15,104,105	17,009,330	
Other Deposit Account	47,651,893	45,078,748	
-Deposit accounts with maturuty beyond three months upto twelve months			
Total	62,755,998	62,088,078	

Note 10 Loans

	Amo	Amount in ₹		
Particulars	As at March 31, 2021	As at March 31, 2020		
Non Current				
Loan to Others	-	-		
Total	-	-		
Current				
Loan to Others	4,647,341			
Loan to Related Party	571,914	283,817		
Total	5,219,255	283,817		

Note-11 Current Tax Assets

	Amount in ₹	
Particulars	As at	As at
	March 31, 2021	March 31, 2020
Non Current		
Advance tax including TDS & MAT Credit	12,765,886	7,528,626
Total	12,765,886	7,528,626

Note 12 Other Current Assets

	Amoun	t in ₹
Particulars	As at	As at
	March 31, 2021	March 31, 2020
(i) Advances other than Capital Advances		
Other Receivables	7,933,193	11,125,581
	7,933,193	11,125,581
(ii) Others		
CENVAT/ Service Tax/ Sales Tax recoverable	9,711,364	8,719,507
GST Input (net of Output)	2,354,252	805,686
	12,065,616	9,525,193
Total	19,998,809	20,650,774

Note 13 : Share Capital

	As at Marc	As at March 31, 2021		As at March 31, 2021 As at March		larch 31, 2020
	Number	Amount(₹)	Number	Amount(₹)		
Authorised						
Equity shares of Rs.10 each	33,750,000	337,500,000	33,750,000	337,500,000		
		337,500,000		337,500,000		
Issued, Subscribed & Paid up						
Equity shares of Rs.10 each	8,000,000	80,000,000	8,000,000	80,000,000		
		80,000,000		80,000,000		

Details of the Shareholders holding more than 5% of Equity Shares of the Company

Name of Shareholder	As at Marc	h 31, 2021	As at March 31, 2020	
	No. of Shares held	% of Holding	No. of Shares held	% of Holding
SUSHILA DEVI MUNDHRA	1,031,175	12.89	1,031,175	12.89
SURAJ RATAN MUNDHRA	791,627	9.90	791,627	9.90
SURAJ RATAN MUNDHRA HUF	670,005	8.38	670,005	8.38
ARC HOLDINGS LTD	1,223,380	15.29	1,223,380	15.29
MUKESH MUNDHRA	700,759	8.76	700,759	8.76

^{*} No Shares were either issued otherwise than for payment being received in cash or brought back or alloted as fully paid up bonus shares in the preceeding five years from the date of this balance sheet

Reconcilation of shares outstanding at the beginning of the year and at the end of the reporting period

EQUITY SHARES

	As at March 31, 2021		As at March 31, 2020	
	Number	Amount(₹)	Number	Amount(₹)
At the beginning of the period	8,000,000	80,000,000	8,000,000	80,000,000
Issued during the period	-	-	-	-
Outstanding at the end of the period	8,000,000	80,000,000	8,000,000	80,000,000

Rights, preferences and restrictions attached to shares both Equity Shares & Preference Shares

Equity Shares: The company has one class of equity shares having a par value of Rs.10/-per share. Each shareholder is eligible for one vote per share held and rank pari passu. The dividend proposed by the Board of Directors is subject to the approval of the shareholders in the ensuing Annual General Meeting, except in case of interim dividend. In the event of liquidation, the equity shareholders are eligible to receive the remaining assets of the Company after distribution of all preferential amounts, in proportion to their shareholding

Note 14. Other equity

	Amount in ₹		
Particulars	As at	As at	
	March 31, 2021	March 31, 2020	
General Reserve	-	-	
Securities Premium Reserve	112,250,000	112,250,000	
Retained earnings	127,642,790	54,539,563	
Other comprehensive income	(4,916,975)	(2,838,014)	
Total	234,975,815	163,951,549	

Note 15 Borrowings

	Amour	nt in ₹
Particulars	As at	As at
	March 31, 2021	March 31, 2020
Non - Current		
Secured		
Vehicle loan from Bank (Hypothecation of Vehicle) (1)	6,100,268	10,796,950
	6,100,268	10,796,950
Unsecured		
Loan from Body Coporate	1,594,749	32,438,347
Loan from Others	10,129,612	11,001,288
Loan from Other Bank		
(i) Yes Bank	1,635,368	1,218,626
(ii) ICICI Bank	2,168,742	1,921,219
	15,528,470	46,579,480
Total	21,628,739	57,376,430
Current		
Secured		
Other loans from banks		
Fund Based - Cash Credit (2)		
(i) Bank of Baroda	46,874,028	39,482,522
(ii) Central Bank of India (CBI)	5,314,400	3,510,698
Unsecured		
Loan from NBFC	5,257,239	11,216,510
Loan from Other Bank		
(i) Yes Bank	4,008,816	1,641,018
(ii) ICICI Bank	1,317,701	1,648,057
(iii) Central Bank of India	785,000	-
Total	63,557,183	57,498,805

⁽¹⁾ EMI amounting to Rs 20621/-per installment per Truck Body of 4 Truck Body payble in 53 instlments of which 31 installments has been paid.

⁽¹⁾ EMI amounting to Rs 62504/-per installment per Truck of 4 Truck payble in 65 instlments of which 34 installments has been paid.

⁽¹⁾ EMI amounting to Rs 30958/-per installment of Car payble in 53 instlments of which 47 installments has been paid.

⁽¹⁾ EMI amounting to Rs 37833/-per installment of Car payble in 40 instlments of which 21 installments has been paid.

⁽¹⁾ EMI amounting to Rs 59473/-per installment of Car payble in 65 instlments of which 42 installments has been paid.

⁽¹⁾ EMI amounting to Rs 18731/-per installment of Car payble in 60 instlments of which 13 installments has been paid.

⁽¹⁾ EMI amounting to Rs 9619/-per installment of Car payble in 60 instlments of which 12 installments has been paid.

⁽¹⁾ EMI amounting to Rs 34300/-per installment of Truck Re-Finance payble in 36 instlments of which 21 installments has been paid.

⁽¹⁾ EMI amounting to Rs 29580/-per installment of Truck Re-Finance payble in 36 instlments of which 21 installments has been paid.

⁽¹⁾ EMI amounting to Rs 26820/-per installment of Truck Re-Finance payble in 36 instlments of which 21 installments has been paid.

⁽¹⁾ EMI amounting to Rs 27440/-per installment of Truck Re-Finance payble in 36 instlments of which 17 installments has been paid.

⁽²⁾ Secured by Hypothecation of Raw Material, Work in Progress, Finished Goods, Consumable Spares, Book Debts Common Collateral immovable property, Plant & Machinery at Rampur (Budge Budge), Personal Gurantee of Ajay Kurmar Mimani, Mukesh Mundhra, Vijay Mimani, Suraj Ratan Mundhra and Exclusive charges on FD of Rs 4.75Cr. along with accrude interest thereon.

Note 16 Other Financial Liabilities

	Amount in ₹	Amount in ₹		
Particulars	As at	As at		
	March 31, 2021 March 31,	2020		
Non - Current				
Advance against Development	30,000,000 34,000	0,000		
Lease Liability	1,343,659	-		
·	31,343,659 34,000	0,000		
Current				
Lease Liability	815,916	-		
Sundry liabilities for expense	12,476,538 13,270	0,009		
Curent Maturity of Long term Debt	7,880,410 5,686	6,918		
-	21,172,864 18,956	6,927		
Total	52,516,523 52,950	6,927		

Note 17 Provisions

	Amoun	t in ₹
Particulars	As at	As at
	March 31, 2021	March 31, 2020
Non - Current		
Provision for Employee Benefits		
(a) Provision for Leave Encashment	2,676,082	2,159,978
(b) Provision for Gratuity	18,429,086	15,407,641
Total	21,105,168	17,567,619
Current		
(a) Provision for Employee Benefits	4,116,148	2,951,555
(b) Provision for Gratuity	1,978,011	1,741,105
(c) Provision for Leave Encashment	304,812	226,396
Total	6,398,971	4,919,056

Note 18 Trade Payables

	Amount in ₹		
Particulars	As at	As at	
	March 31, 2021	March 31, 2020	
Outstanding dues to Micro and Small enterprises	342,200	601,346	
Outstanding dues to parties other than Micro and Small enterprises	107,270,505	108,241,625	
*Details of dues to Micro Enterprises and Small Enterprises as defined under Micro, Small & Medium Enterprises Development Act, 2006 (MSME Act) are based on information made available to the Company.			
Total	107,612,705	108,842,971	

Disclouser under MSMED act.

a. the principal amount and the interest due thereon remaining unpaid to any supplier as at		
the end of accounting year	342,200	601,346
b. Interest paid by the buyer under MSMED Act, 2006 along with the amounts of the payment made		
to the supplier beyond the appointed day during each accounting year	0	0
c. Interest due and payable for the period (where the principal has been paid but interest under the		
MSMED Act, 2006 not paid)	0	0
d. The amount of interest accrued and remaining unpaid at the end of accounting year	12263	0
e. Interest due and payable even in the succeeding year, until such date when the interest dues as		
above are actually paid to the small enterprise, for the purpose of disallowance as a deductible		
expenditure under section 23.	0	0

Note 19 Other Current liabilities

	Amount in ₹		
Particulars	As at	As at	
	March 31, 2021	March 31, 2020	
Statutory Liabilities	2,915,005	2,400,074	
Advance From Customer	11,436,167	-	
Total	14,351,172	2,400,074	

Note - 20: Revenue from Operations

Amount		it in ₹
Particulars	As at	As at
	March 31, 2021	March 31, 2020
Sale of products (including excise duty)		
Domestic Sales	555,666,489	413,334,379
Export Sales	310,028,255	282,177,268
	865,694,744	695,511,647
Other Operating revenues		
Duty Drawback	421,721	975,362
Export Incentive	596,752	11,366,023
	1,018,473	12,341,385
Total revenue from continuing operations	866,713,217	707,853,032

Note 21 : Other Income

	Amount in ₹	
Particulars	As at	As at
	March 31, 2021	March 31, 2020
Interest Income		
Bank Interest Received	3,442,125	4,750,176
Interest Received from Others	221,709	25,804
	3,663,834	4,775,980
Other non-operating income		
Others	10,475,758	6,372,123
	10,475,758	6,372,123
Other Income	14,139,592	11,148,103

Note -22: Cost of Raw Materials & Component Consumed

	Amoun	Amount in ₹			
Particulars	As at	As at			
	March 31, 2021	March 31, 2020			
Inventory at the beginning of the year	19,849,881	7,137,750			
Add:- Purchases	564,934,004	478,393,898			
	584,783,885	485,531,648			
Less:- Inventory at the end of year	9,337,366	19,849,881			
Cost of Raw Materials Consumed	575,446,519	465,681,767			

Note -23: (Increase)/Decrease in Inventory

	Amount in ₹		
Particulars	As at March 31, 2021	As at March 31, 2020	
Inventories at the end of the Year Finished goods	34,316,891	27,717,480	
	34,316,891	27,717,480	
Inventories at the begining of the Year Finished goods	27,717,480	29,674,700	
	27,717,480	29,674,700	
(Increase)/Decrease In Inventory	-6,599,411	1,957,220	

Note -24 : Employee Benefit Expenses

	Amount in ₹		
Particulars	As at	As at	
	March 31, 2021	March 31, 2020	
(a) Salaries, Wages and Incentives	56,593,930	50,873,532	
(b) Contribution to Provident and Other funds	5,295,144	5,431,793	
(c) Staff Welfare Expenses	3,560,331	3,584,557	
Total	65,449,405	59,889,881	

Note- 25 : Finance Cost

	Amount in ₹			
Particulars	As at	As at		
	March 31, 2021	March 31, 2020		
Interest Expense	12,708,176	21,618,786		
Other Borrowing Cost	6,489,159	8,738,416		
Total	19,197,334	30,357,202		

Note- 26 : Other Expenses

	Amour	ıt in ₹
Particulars	As at	As at
	March 31, 2021	March 31, 2020
Don't	500.004	0.405.000
Rent	528,904	2,135,866
Carriage Outward	16,345,914	10,375,741
Research & Development	988,363	1,477,303
Discount Allowed	-	27,004
Travelling & Conveyance	4,601,513	13,362,619
Repairs & Maintenance		
- Machinery	11,747,119	5,014,837
Telephone & Postage Expenses	865,637	1,040,129
Insurance Expenses	853,401	938,418
Filing fees, Rates & Taxes	5,642,110	12,591,032
Payment to Auditors		
- Statutory Audit Fees	325,000	325,000
- Tax Audit Fees	25,000	25,000
- Other Matter	7,000	-
Legal & Consultancy Charges	5,253,568	6,244,042
Business Development & Export Expenses		
Subscription & Donation	3,478,440	2,919,903
Miscelleneous Expenses	18,221,144	12,579,314
Export Expenses	30,289,191	24,356,724
Import Expenses	1,446,958	1,109,073
Loading & Unloading Expenses	4,341,179	7,518,541
Write Off	4,514,252	11,053,136
Total	109,474,693	113,093,682



2	27.	Earnings per Share		Amount in ₹
			2020-21	2019-20
	a)	Net profit attributable to the shareholders (PAT)	73,103,227	25,714,492
ſ	b)	Weighted average no. of equity share of face value of `10/- each	8,000,000	8,000,000
		Basic earnings per share	9.14	3.21
ſ	c)	Weighted average potential no. of equity shares	8,000,000	8,000,000
ſ		Diluted earnings per share	9.14	3.21

28. Income tax Reconciliation Amount in ₹

20. Income tax Neconcination		Amount in
Reconciliation of Accounting profit and tax expense	2020-21	2019-20
Profit before tax	103,029,538	33,768,015
Tax at the Indian tax rate of 27.82% (previous year - 27.82%)	28,662,817	9,394,262
Tax effect of amounts which are not deductible (taxable) in calculating taxable income		
- Companies Act Depreciation	4,132,586	3,965,287
Tax effect of amounts which are deductible (non-taxable) in calculating taxable income		
- Income Tax Act Depreciation	3,358,652	3,853,378
Tax effect of other adjustments	587,743	844,114
Impact of UnabsorbedDepreciation	18,618,300	
MAT Impact	5,280,207	4,129,175
Income Tax Recognized in Profit & Loss account (MAT)	15,510,916	4,532,882

29. Related Party Transactions

Disclosure of related party transactions in terms of Ind AS 24 is given below.

(i) Key Managerial Personnel

- (a) Name of the related parties with relationship:
- Mr. Suraj Ratan Mundhra, Director i)
- ii) Mr. Mukesh Mundhra, Director
- iii) Mr. Ajay Kumar Mimani, Director
- iv) Mr. Rajesh Mundhra Director
- v) Mr. Navneet Bagri CFO
- vi) Mrs. Sonali Khanna Chaubey- Company Secretary
- (b) Transactions with the related parties during the year:

Amount in ₹

	Remuneration		Loans & Advances give	
	2020-21	2019-20	2020-21	2019-20
Key Management Personnel	7,588,527	7,588,527	Nil	Nil
Relative of KMP	Nil	Nil	Nil	Nil
Closing Balance	617,191	617,191	Nil	Nil

Subsidiary Companies

- (a) (Ownership Interest 100%)
- (b) Nature of TransactionI

Amount in ₹

	Loan Given				Interest Receivable				Payabl Interes	
Subsidiary Company	2020-21	2019-20	2020-21	2019-20	2020-21	2019-20	2020-21	2019-20		
Allied Maritime & Infra										
Engineering Private Ltd	40,417	5,160	-		5,410	3,871				
ARCL Petrochemicals Limited	223,900	9,130	597,050		15,875	4,575	17,901			
Ocilim Advisory Services Private Ltd.	67,867	4,400			10,888	4,265				
Wide Range Merchants Private Ltd.	70,750	6,500			12,766	5,540				
Nocnex Chemicals Private Ltd.	71,167	4,000			8,776	2,491				
Yocnex Chemicals Private Ltd.	69,067	4,800			8,707	2,571				
Suksess Chemicals Private Ltd.	12,271,167	4,000	12,900,000		-	2,491	96,161			
TOTAL	12,814,335	37,990	13,497,050	-	62,422	25,804	114,062	-		

(c) Closing Balance Amount in ₹

(-)		
Particulars	2020-21	2019-20
Loans Given	13,063,860	249,525
Interest Receivable	96,714	34,292
Loans Taken	13,497,050	-
Interest Payable	114.062	-

30. Employee Benefits:

a) Present Value of Obligations for Defined Benefits

Leave	Leave	Gratuity	Gratuity
Encashment	Encashment	(Funded)	(Funded)
2020-2021	2019-2020	2020-2021	2019-2020
₹	₹	₹	₹
2,386,374	1,804,663	17,148,746	13,428,945
294430	146,726	1034244	839,502
167046	126,326	1200412	940,026
228947	386,775	1883716	2,770,588
(95903)	(78,116)	(860021)	(830,315)
2,980,894	2,386,374	20,407,097	17,148,746
	Encashment 2020-2021 ₹ 2,386,374 294430 167046 228947 (95903)	Encashment Encashment 2020-2021 ₹ ₹ 2019-2020 ₹ 1,804,663 294430 146,726 167046 126,326 228947 386,775 (95903) (78,116)	Encashment 2020-2021 Encashment 2019-2020 (Funded) 2020-2021 ₹ ₹ ₹ 2,386,374 1,804,663 17,148,746 294430 146,726 1034244 167046 126,326 1200412 228947 386,775 1883716 (95903) (78,116) (860021)

b) Fair Value of Planned Assets:

bj i dii valae et i laintea Aesete.				
	Leave	Leave	Gratuity	Gratuity
	Encashment	Encashment	(Funded)	(Funded)
	2020-2021	2019-2020	2020-2021	2019-2020
	₹	₹	₹	₹
As at the beginning of the year		0		0
Expected return on plan assets		0		0
Contribution by Employer	95,903	78,116	860,021	830,315
(Benefits Paid)	(95,903)	(78,116)	(860,021)	(830,315)
As at the end of the year		0		0

c) Reconciliation of Present Value of defined benefits Obligation in "a" above and fair value of Plan assets in above:

	Leave	Leave	Gratuity	Gratuity
	Encashment	Encashment	(Funded)	(Funded)
	2020-2021	2019-2020	2020-2021	2019-2020
	₹	₹	₹	₹
Present Value of Obligation at the end of the year	2,980,894	2,386,374	20,407,097	17,148,746
Fair value of plan assets at the end of the year	-	-	-	-
Net Asset / (Liability) recognized in the Balance Sheet	2,980,894	2,386,374	20,407,097	17,148,746

d) Actuarial Assumptions

Discount rate per annum compound	7.00%	7.00%
Rate of increase in salaries	5.00%	5.00%
Mortality	IALM 2012-14	IALM 2012-14

Notes

e) Sensitivity Analysis

Significant actuarial assumptions for the determination of the defined benefit obligation are the discount rate, Salary escalation rate, and withdrawal rate. The sensitivity analysis below has been determined based on reasonably possible changes of the assumptions occurring at the end of the reporting period while holding all other assumptions constant. The change in the present value of Defined Benefit Obligation for a change of 100 Basis Points from the assumed assumption is given below.

Particulars	2020-2021 (Leave Encashment)		2019-2020 (Gratuity)	
	Decrease Increase		Decrease	Increase
Defined Benefit Obligation (Base)		2,980,894		20,407,097
Discount rate (-/+ 1%)	3,184,874	2,799,902	21,582,653	19,337,660
% change compared to base due to sensitivity	7%	6%	6%	5%
Salary Growth Rate (-/+1%)	2,795,001	3,186,910	19,308,419	21,594,151
% change compared to base due to sensitivity	6%	7%	5%	6%
Withdrawal Rates (-/+50%)	2,954,853	3,004,309	20,300,282	20,505,167
% change compared to base due to sensitivity	1%	1%	0%	1%

⁽a) The Estimates of future salary increases, considered in actuarial valuation takes account of inflation, seniority, promotion and other relevant factors such as supply and demand in employment market.

⁽b) Discount rate is based upon the market yields available on Government Bonds at the accounting date with that of liabilities.

31. The Company has not received full information from vendors regarding their status under Micro, Small and Medium Enterprises Development Act, 2006 (MSMED ACT); hence disclosure relating to the amount unpaid at year-end together with interest paid/payable have been given based on the information so far available with the Company / identified by the Company management.

32. Expenditure in Foreign Currency:

Amount in ₹

	2020-2021	2019-2020
Travelling	NIL	808,063
Commission	NIL	NIL
Business Development Expenses	5,78,598	NIL

33. Earnings in Foreign Currency

Amount in ₹

	2020-2021	2019-2020
Value of Exports on FOB basis	310,028,255	228,405,613
Brokerage and Commission received	NIL	NIL

34. CIF Value of imports

Amount in ₹

	2020-2021	2019-2020
Raw Materials	283,57,838	50,786,948

35. Contingent Liabilities

- a) Claims against the company not acknowledged as debt (In lakhs):
- Demand under Central Excise act, 1944 and Finance act, 1944 for the period from 2003-04, against which appeal was filed before Commissioner appeal- Rs. 17.68 lakhs
- The case of excise pending in Tribunal involving an amount of Rs. 396.34 lakhs against which Rs. 74.34 lakhs paid towards security denosit
- Cases of sales tax amounting to Rs. 115.42 lakhs are pending before Deputy Commissioner of Commercial Tax and Rs. 137.04 lakhs from 2005-06 before Joint Commissioner of sales tax.
- In Income tax, an appeal has been filed by the department against relief granted by the income tax Appellate Tribunal which is pending in High Court, Calcutta-Rs. 640.78 lakhs for 1988-98.
 And Rs 316.97 lakhs case is pending before Commissioner (Appeal) for the period.
- The position of both the units (HideRoad & Budge Budge) has been handed over back to KOPT along with the stocks which are having recoverable value more than the rent payable, Since the matter is subjudice we have ignored the value of recoverable from the company has provided for rent payable.
- On Account of LC and Bank Guarantee Rs 7,81,55,242/- and 45,00,000/- respectively.
- b) Capital and other commitments: Rs. Nil (Previous Year Rs. Nil)

36. Capital Management

The Company's objective when managing capital (defined as net debt and equity) are to safeguard the Company's ability to continue as a going concern in order to provide returns to shareholders and benefit for other stakeholders while protecting and strengthening the balance sheet through the appropriate balance of debt and equity funding. The Company manages its capital structure and makes adjustments to it, in light of changes to economic conditions and strategic objectives of the Company. The Company's capital management, amongst other things, aims to ensure that it meets financial covenants attached to the interest-bearing loans and borrowings that define capital structure requirements. Breaches in meeting the financial covenants would permit the bank to immediately call loans and borrowings. There have been no breaches in the financial covenants of any interest-bearing loans and borrowing in the current period.

37. The charge of dues of IDBI Bank now taken over by Stressed Assets Stabilization Fund (SASF) and WBIDCL has not yet been filed in connection with the satisfaction of charge on ROC portal, despite full and final payment made as per the scheme approved by the Hon'ble Calcutta High Court.

Since SASF has failed to issue NOC as stipulated in the scheme, the company has filed a petition before the Hon'ble Calcutta High Court on the ground of breach of terms and conditions of the scheme. The matter is pending before Hon'ble Calcutta High Court. The matter for NOC with WBIDCL is being followed.

38. Gearing Ratio

The gearing ratio at the end of the reporting period was as follows:

Amount in ₹

The gearing ratio at the end of the reporting period was as follows.		Amountm
Particulars	2020-2021	2019-2020
Debt	93,066,332	174,461,199
Cash and Bank balance	13,749,779	9,548,897
Net Debt	79,316,553	164,912,302
Total Equity	314,975,815	243,951,549
Net debt to Equity ratio/ Gearing Ratio	0.25	0.68

39. Disclosure on Financial Instruments

This section gives an overview of the significance of financial instruments for the Company and provides additional information on balance sheet items that contain financial instruments.

(a) Financial assets and liabilities

The following table presents the carrying value and fair value of each category of financial assets and liabilities as at March 31, 2021 and March 31, 2020

Amount in ₹

Financial Assets Measured at Amortized Cost	С	urrent	Non Cu	rrent	
	2020-21	2019-20	2020-21	2019-20	
Trade receivables	228,790,454	168,136,677	-	-	
Cash and cash equivalents	13,749,779	9,548,897	-	-	
Other Bank Balances	62,755,998	62,088,078	-	-	
Loans	5,219,255	283,817	-	-	
Other Financial Assets	281,500	265,000	3,258,363	3,258,363	
	Measured at fair value through OCI				
Investments	-	-	12,347,224	12,313,522	
Total Financial Assets	310,796,987	240,322,469	15,605,587	15,571,885	
	Finar	ncial Liabilities at A	mortized Cost	•	
Borrowings	63,557,183	57,498,805	21,628,739	57,376,430	
Trade payables	107,612,705	108,842,971	-	-	
Other financial liabilities	21,172,864	18,956,927	31,343,659	34,000,000	
Total Financial Liabilities	192,342,753	185,298,703	52,972,398	91,376,430	

40. Balance confirmations are awaited in few cases in respect of trade receivables and trade payables. In the opinion of the management, it is unlikely that there will be any major reconciliation difference with material impact on the carrying amounts of these assets and liabilities as reflected in these financial statements

41. FINANCIAL RISK MANAGEMENT

The Company's business activities are exposed to a variety of risks including liquidity risk, credit risk, and market risk. The Company seeks to minimize potential adverse effects of these risks by managing them through a structured process of identification, assessment, and prioritization of risks followed by coordinated efforts to monitor, minimize and mitigate the impact of such risks on its financial performance and capital. For this purpose, the Company has laid comprehensive risk assessment and minimization/mitigation

procedures, which are reviewed by the Audit Committee and approved by the Board from time to time. These procedures are reviewed to ensure that executive management controls risks by way of a properly defined framework. The Company does not enter into derivative financial instruments for speculative purposes. The following table explains the sources of risk and how the entity manages the risk in its financial statements. The management reviews the status of all principal risks with a significant potential impact. Additionally, the Audit Committee carried out focused risk reviews of its Plant and divisions. These reviews included an analysis of both the principal risks and the controls, monitoring, and assurance processes established to mitigate those risks to acceptable levels. As a result of these reviews, several actions were identified to continue to improve internal controls and the management of risk.

Risk	Exposure arising from	Measurement	Management
Credit Risk	Cash and cash equivalents,	Ageing analysis,	Credit limits and analysis of
	trade receivables, financial assets	Credit analysis	credit-worthiness
	measured at amortised cost.		
Liquidity Risk	Borrowings and other liabilities.	Cash Flow forecasts	Timely evaluation of Credit facilities and regularly payment interest liabilities
Market Risk – foreign exchange	Recognised financial assets and liabilities not denominated in INR	Cash Flow forecasts	Monitoring of currency exchange rate movement.
Market Risk – interest rate	Long Term Borrowings/Liabilities		Monitoring of interest rate movements
Market Risk – security prices	Investment in Securities		Portfolio Management

a. Credit Risk

Credit Risk is the risk that the counterparty will not meet its obligations under a financial instrument or customer contract leading to financial loss. The company is exposed to credit risk from its operating activities (primarily trade receivables and deposits to landlords) and from its financing activities, including deposits with banks and financial institutions, foreign exchange transactions, and other financial instruments. The company generally doesn't have collateral.

Customer credit risk is managed by business through the company's established policy, procedures, and controls relating to customer credit risk management. The credit quality of each customer is assessed and credit limits are defined in accordance with this assessment. Outstanding customer receivables and security deposits are regularly monitored.

The aging of Trade receivables i.e. receivables which are post due (net of allowances/provisions) are given below:

Amount in ₹

Age of receivables	2020-21	2019-20
Less than six months	164,406,722	117,682,765
More than six months	64,383,732	50,453,912

b. The company's objective is to at all times maintain the optimum level of liquidity to meet its cash and collateral requirement at all times. The current committed lines of credit are sufficient to meet its short to medium-term expansion needs and hence evaluate the concentration of risk with respect to liquidity as low. The Company monitors rolling forecasts of its liquidity requirements to ensure it has sufficient cash to meet operational needs while maintaining headroom on its undrawn committed borrowing facilities at all times so that the Company does not breach borrowing limits or covenants (where applicable) on any of its borrowing facilities.

The company primarily depends on its own funds and has a low level of borrowing.

c. Market Risk

Market risk is the risk that the fair value of future cash flow of financial instruments may fluctuate because of changes in market conditions. Market risk broadly comprises three types of risks namely currency risk, interest rate risk, and price risk (for commodities or equity instruments).

- (i) Foreign Exchange Risk The company operates only in India and has not entered into any foreign exchange or commodity derivative contracts. Accordingly, there is no significant exposure to market risk.
- (ii) Interest Rate Risk –As a majority of the financial assets and liabilities of the Company are fixed interest-bearing instruments, the Company's net exposure to interest risk is negligible.
- (iii) Security Price Risk –. The company's exposure to securities price risk arises from investments held by the company and classified in the balance sheet either as fair value through OCI or fair value through Profit or Loss.

To manage the price risk arising from investments, the company diversifies its portfolio. Diversification of a portfolio is done in accordance with the directions of the Board.

42. Expenditure on Research and Development

During this year company incurred Rs 97,008/- for the purchase of Research and Development equipment in Fixed Assets. And incurred expenses disclose in Note 26 of Rs 9,88,363/-.

43. Estimation uncertainty relating to the global health pandemic on COVID-19.

The vigorous spread of COVID - 19 pandemic including the more lethal second wave continues to affect the businesses across India and the operations of the Company. Despite intermittent disruptions during the year in regular operations of the Company due to COVID - 19 pandemic, requiring lockdown, restrictive measures & other emergency measures, resulting in frequent interruption of working, the Company has been able to perform reasonably during the year ended 31st March 2021.

Besides above, the 'Amphan' cyclone in the month of May, in the state of West Bengal affected the operations of the plants of the Company, which also impacted the performance during the year. The actual impact of COVID-19's impact would be recognized prospectively at a later date through monitoring the prevalent future economic conditions its impact.

44. The previous year's figures (given in parenthesis in some cases) have been arranged/regrouped wherever considered necessary.

INDEPENDENT AUDITOR'S REPORT

TO THE MEMBERS OF

ARCL ORGANICS LIMITED

Report on the Audit of the Consolidated Financial Statements Opinion

1. We have audited the accompanying consolidated financial statements of ARCL Organics Limited(hereinafter referred to as "the Holding Company") and its subsidiaries (the Holding Company and its subsidiaries together referred to as "the Group") comprising of the Consolidated Balance Sheet as at 31st March, 2021, the Consolidated Statement of Profit and Loss including other comprehensive Income, the Consolidated Cash Flow Statement, the Consolidated Statement of Changes in Equity for the year then ended and notes to the financial statements including a summary of significant accounting policies and other explanatory information(herein after referred to as "Consolidated Financial Statements").

In our opinion and to the best of our information and according to the explanations given to us and based on the consideration of reports of the other auditors on separate financial statements of the subsidiaries referred to in the Other Matters paragraph, the aforesaid consolidated financial statements give the information required by the Companies Act, 2013 ("the Act") in the manner so required and give a true and fair view in conformity with the accounting principles generally accepted in India, of their consolidated state of affairs of the Group as at March 31, 2021, of consolidated profit (including Other Comprehensive Loss), consolidated changes in equity and its consolidated cash flows for the year ended on that date.

Basis for Opinion

2. We conducted our audit in accordance with the Standards on Auditing (SAs) specified under section 143(10) of the Companies Act, 2013. Our responsibilities under those Standards are further described in the Auditor's Responsibilities for the Audit of the consolidated Financial Statements section of our report. We are independent of the Group in accordance with the Code of Ethics issued by the Institute of Chartered Accountants of India and we have fulfilled our other ethical responsibilities in accordance with the provisions of the Companies Act, 2013. We believe that the audit evidence we have obtained is sufficient and appropriate to provide a basis for our opinion.

Other Information

- 3. The Company's Board of Directors is responsible for the preparation of the other information. The other information comprises the information included in the Management Discussion and Analysis, Board's Report including Annexures to Board Report, but does not include the consolidated financial statements and our auditor's report thereon. The aforesaid documents are expected to be made available to us after the date of this auditor's report
- Our opinion on the consolidated financial statements does not cover the other information and we do not express any form of assurance conclusion thereon.
- 5. In connection with our audit of the consolidated financial statements, our responsibility is to read the other information when it becomes available and, in doing so, consider whether the other information is materially inconsistent with the consolidated financial statements or our knowledge obtained in the audit, or otherwise appears to be materially misstated.
- 6. When we read the aforesaid documents, if we conclude that there is a material misstatement therein, we are required to communicate the matters to those charged with governance.

Management's Responsibility for the Consolidated Financial Statements

- 7. The Holding Company's Board of Directors is responsible for the preparation of these consolidated financial statements in terms of the requirements of the Companies Act, 2013 (hereinafter referred to as "the Act") that give a true and fair view of the consolidated financial position, consolidated financial performance including other comprehensive income, consolidated cash flows and statement of changes in equity of the Group in accordance with the accounting principles generally accepted in India, including the Indian Accounting Standards (Ind AS) prescribed under Section 133 of the Act, read with Rules issued thereunder. The respective Board of Directors of the companies included in the Group are responsible for maintenance of adequate accounting records in accordance with the provisions of the Act for safeguarding the assets of the Group and for preventing and detecting frauds and other irregularities; the selection and application of appropriate accounting policies; making judgments and estimates that are reasonable and prudent; and the design, implementation and maintenance of adequate internal financial controls, that were operating effectively for ensuring the accuracy and completeness of the accounting records, relevant to the preparation and presentation of the financial statements that give a true and fair view and are free from material misstatement, whether due to fraud or error, which have been used for the purpose of preparation of the consolidated financial statements by the Directors of the Holding Company, as aforesaid.
- 8. In preparing the consolidated financial statements, the respective Board of Directors of the companies included in the Group are responsible for assessing the ability of the Group to continue as a going concern, disclosing, as applicable, matters related to going concern and using the going concern basis of accounting unless management either intends to liquidate the Group or to cease operations, or has no realistic alternative but to do so
- The respective Board of Directors of the companies included in the Group are responsible for overseeing the financial reporting process of the Group.

Auditor's Responsibility for the Audit of the Consolidated Financial Statements

- 10. Our objectives are to obtain reasonable assurance about whether the consolidated financial statements as a whole are free from material misstatement, whether due to fraud or error, and to issue an auditor's report that includes our opinion. Reasonable assurance is a high level of assurance, but is not a guarantee that an audit conducted in accordance with SAs will always detect a material misstatement when it exists. Misstatements can arise from fraud or error and are considered material if, individually or in the aggregate, they could reasonably be expected to influence the economic decisions of users taken on the basis of these consolidated financial statements.
- 11. As part of an audit in accordance with SAs, we exercise professional judgment and maintain professional skepticism throughout the audit. We also:
 - Identify and assess the risks of material misstatement of the consolidated financial statements, whether due to fraud or error, design and perform audit procedures responsive to those risks, and obtain audit evidence that is sufficient and appropriate to provide a basis for our opinion. The risk of not detecting a material misstatement resulting from fraud is higher than for one resulting from error, as fraud may involve collusion, forgery, intentional omissions, misrepresentations,



ARCL Organics Limited

or the override of internal control.

- Obtained an understanding of internal control relevant to the audit in order to design audit procedures that are appropriate in the circumstances. Under Section 143(3) (i) of the Companies Act, 2013, we are also responsible for expressing our opinion on whether the Group which are companies incorporated in India have adequate internal financial controls system in place and the operating effectiveness of such controls.
- Evaluate the appropriateness of accounting policies used and the reasonableness of accounting estimates and related disclosures made by management.
- Conclude on the appropriateness of management's use of the going concern basis of accounting and, based on the audit evidence obtained, whether a material uncertainty exists related to events or conditions that may cast significant doubt on the ability of the Group to continue as a going concern. If we conclude that a material uncertainty exists, we are required to draw attention in our auditor's report to the related disclosures in the consolidated financial statements or, if such disclosures are inadequate, to modify our opinion. Our conclusions are based on the audit evidence obtained up to the date of our auditor's report. However, future events or conditions may cause the Group to cease to continue as a going concern.
- Evaluate the overall presentation, structure and content of the consolidated financial statements, including the disclosures, and whether the consolidated financial statements represent the underlying transactions and events in a manner that achieves fair presentation.
- Obtain sufficient appropriate audit evidence regarding the financial information of the entities or business activities within the Group to express an opinion on the consolidated financial statements. We are responsible for the direction, supervision and performance of the audit of the financial statements of such entities included in the consolidatedfinancial statements of which we are the independent auditors. For the other entities included in the consolidated financial statements, which have been audited by other auditors, such other auditors remain responsible for the direction, supervision and performance of the audits carried out by them. We remain solely responsible for our audit opinion.
- 12. Materiality is the magnitude of misstatements in the consolidated financial statements that, individually or in aggregate, makes it probable that the economic decisions of a reasonably knowledgeable user of the financial statements may be influenced. We consider quantitative materiality and qualitative factors in (i) planning the scope of our audit work and in evaluating the results of our work; and (ii) to evaluate the effect of any identified misstatements in the financial statements.

Other Matters

13. We did not audit the financial statements of seven subsidiaries included in the consolidated financial statements, whose financial statements reflect total assets of Rs. 221.46 lakhs as at March 31, 2021, total revenues of Rs. 101.82 lakhs, total net profit/ (Loss) after tax of Rs. 72.53 lakhs and total comprehensive loss of Rs. 72.53 lakhs for the year ended on that date as considered in the financial statements. These financial statements have been audited by other auditors whose reports have been furnished to us by the Management and our opinion on these consolidated financial statements, in so far as it relates to the amount and disclosures included in respect of these subsidiaries is based solely on the reports of other auditors.

Our opinion on the consolidated financial statements above and our report on other legal and regulatory requirements below are not modified in respect of above matters.

Report on Other Legal and Regulatory Requirements

- 14. As required by Section 143 (3) of the Act, we report that:
 - (a) We have sought and obtained all the information and explanations which to the best of our knowledge and belief were necessary for the purposes of our audit of the aforesaid consolidated financial statements.
 - (b) In our opinion proper books of accounts as required by law relating to preparation of the aforesaid consolidated financial statements have been kept so far as it appears from our examination of those books and the reports of the other auditors.
 - (c) The Consolidated Balance Sheet, the Consolidated Statement of Profit and Loss (including Other Comprehensive Income), the Consolidated Cash Flow Statement and the Consolidated Statement of Changes in Equity dealt with by this Report are in agreement with the relevant books of account maintained for the purpose of preparation of the consolidated financial statements.
 - (d) In our opinion, the aforesaid consolidated financial statements comply with the Indian Accounting Standards specified under Section 133 of the Act, read with relevant Rules issued thereunder.
 - (e) On the basis of the written representations received from the directors of the Holding Company as on 31st March, 2021 taken on record by the Board of Directors of the Holding Company and the reports of the other statutory auditors of its subsidiary companies, none of the directors of the Group's companies is disqualified as on 31st March, 2021 from being appointed as a director in terms of Section 164 (2) of the Act.
 - (f) With respect to the adequacy of the internal financial controls over financial reporting and the operating effectiveness of such controls, refer to our separate report in "Annexure A".
 - (g) With respect to the other matters to be included in the Auditor's Report in accordance with the requirements of section 197(16) of the Act, as amended:

In our opinion and to the best of our information and according to the explanations given to us, the remuneration paid by the Holding Company to its directors during the year is in accordance with the provisions of section 197 of the Act.

- (h) With respect to the other matters to be included in the Auditor's Report in accordance with Rule 11 of the Companies (Audit and Auditors) Rules, 2014, in our opinion and to the best of our information and according to the explanations given to us:
 - The consolidated financial statements disclose the impact of pending litigations on the consolidated financial position of the Group

 Refer Note 35 to the consolidated financial statements.
 - ii. The Group did not have any material foreseeable losses on long-term contracts including derivative contracts.
 - iii. There were no amounts which were required to be transferred to the Investor Education and Protection Fund by the Holding Company and its subsidiary companies.

For JSUS & Associates

Chartered Accountants Firm Registration No: 329784E

(Adrish Roy)

Partner Membership No. 055826 UDIN- 21055826AAAAAN3183

Place: Kolkata

Date: 08.06.2021

ANNEXURE- A: TO THE INDEPENDENT AUDITOR'S REPORT To the Members of ARCL ORGANICS LIMITED

[Referred to in paragraph 14(f) of the Auditors' Report of even date]

Report on the Internal Financial Control under Clause (i) of Sub—section 3 of Section 143 of the Companies Act, 2013("the Act")

1. We have audited the internal financial controls over financial reporting of **ARCL ORGANICS LIMITED**(hereinafter referred to as "the Holding Company") and its subsidiaries (the Holding Company and its subsidiaries together referred to as "the Group"), which are companies incorporated in India as of 31st March 2021 in conjunction with our audit of the consolidated financial statements of the Company for the year ended on that date.

Management's Responsibility for Internal Financial Controls

2. The respective Board of Directors of the of the Holding Company and its subsidiary companies, are responsible for establishing and maintaining internal financial control based on the internal control over financial reporting criteria established by the respective companies considering the essential components of internal control stated in the Guidance Note on Audit of Internal Financial Controls over Financial Reporting (the "Guidance Note") issued by the Institute of Chartered Accountants of India (ICAI). These responsibilities include the design, implementation and maintenance of adequate internal financial controls that were operating effectively for ensuring the orderly and efficient conduct of its business, including adherence to the respective company's policies, the safeguarding of its assets, the prevention and detection of frauds and errors, the accuracy and completeness of the accounting records, and the timely preparation of reliable financial information, as required under the Act.

Auditors' Responsibility

- 3. Our responsibility is to express an opinion on the internal financial controls over financial reporting of the Holding Company and its subsidiaries which are companies incorporated in India based on our audit. We conducted our audit in accordance with the "Guidance Note" and the Standard on Auditing, issued by ICAI and deemed to be prescribed under section 143(10) of the Act, to the extent applicable. Those Standards and the Guidance Note require that we comply with ethical requirements and plan and perform the audit to obtain reasonable assurance about whether adequate internal financial controls over financial reporting was established and maintained and if such controls operated effectively in all material respects.
- 4. Our audit involves performing procedures to obtain audit evidence about the adequacy of the internal financial controls system over financial reporting and their operating effectiveness. Our audit of internal financial controls over financial reporting includes obtaining an understanding of internal financial control over financial reporting, assessing the risk that a material weakness exists, and testing and evaluating the design and operating effectiveness of internal controls based on the assessed risk. The procedure selected depends on the auditor's judgment, including the assessment of the risk of material misstatement of the financial statement, whether due to fraud or error.
- 5. We believe that the audit evidence we have obtained and the audit evidence obtained by the other auditors of the subsidiary companies, in terms of their reports referred to in the Other Matters paragraph below, is sufficient and appropriate to provide a basis for our audit opinion on the internal financial controls system over financial reporting the Company and its subsidiary companies.

Meaning of Internal Financial Control over Financial Reporting

6. A company's internal financial control over financial reporting is a process designed to provide reasonable assurance regarding the

- reliability of financial reporting and the preparation of financial statement for external purposes in accordance with generally accepted accounting principles. A company's internal financial control over financial reporting includes those policies and procedures that
- pertain to the maintenance of the records that, in reasonable detail, accurately and fairly reflect the transactions and dispositions of the assets of the company;
- provide reasonable assurance that the transactions are recorded as necessary to permit preparation of financial statement in accordance with generally accepted accounting principles, and that receipts and expenditure of the company are being made only in accordance with authorization of management and directors of company; and
- provide reasonable assurance regarding prevention or timely detection of unauthorized acquisition, use, or disposition of the company's assets that could have a material effect on the financial statement.

Inherent Limitations of Internal Financial Control over Financial Reporting

7. Because of inherent limitation of internal financial control over financial reporting, including the possibility of collusion or improper management override of controls, material misstatements due to errors or fraud may occur and not be detected. Also, projections of any evaluations of the internal financial control over financial reporting to future periods are subject to the risk that the internal financial control over financial reporting may become inadequate because of changes in conditions, or that the degree of compliance with the policies or procedures may deteriorate.

Opinion

8. In our opinion, to the best of our information and according to the explanations given to us and based on the consideration of the other auditors referred to in the Other Matters paragraph below, the Holding Company and its subsidiary companies have, in all material respect, an adequate internal financial controls system over financial reporting and such internal financial controls over financial reporting were operating effectively as at 31st March 2021, based on the internal control over financial reporting criteria established by the respective companies considering the essential components of internal control stated in the Guidance Note on Audit of Internal Financial Control Over Financial Reporting, issued by ICAI.

Other Matters

Place: Kolkata

Date: 08.06.2021

 Our aforesaid report under Section 143(3)(i) of the Act on the adequacy and operating effectiveness of the internal financial controls over financial reporting insofar as it relates to seven subsidiary company is based solely on the corresponding reports of the auditors of such companies.

For JSUS & Associates

Chartered Accountants Firm Registration No : 329784E

(Adrish Roy)

Partner
Membership No. 055826
UDIN- 21055826AAAAAAN3183



Consolidated Balance Sheet as at 31 March 2021

Amount in ₹

	Note No.	As on 31.03.2021	As on 31.03.2020
Non-current assets			
Property, Plant and Equipment	2	202,458,520	210,116,572
Right of Use	2	2,053,022	-
Financial Assets			
(i) Investments	3	121,524	87,822
(ii) Other financial Assets	4	3,258,363	3,258,363
(iii) Loans	10	-	-
Deferred Tax Asset (Net)	5	-	4,149,951
Total Non - Current Assets		207,891,429	217,612,708
Current assets			
Inventories	6	62,673,714	57,277,183
Financial Assets		, ,	, ,
(i) Trade receivables	7	228,977,596	168,959,026
(ii) Cash and cash equivalents	8	24,758,255	10,682,424
(iii) Other Bank Balances	9	62,755,998	62,088,078
(iv) Loans	10	5,204,241	-
(v) Other Financial Assets	4	281,500	265,000
Current Tax Assets	11	13,006,769	7,561,864
Other current assets	12	20,468,008	21,119,973
Total Current Assets		418,126,082	327,953,548
Total Assets		626,017,511	545,566,256
Total Assets		020,017,311	343,300,230
EQUITY AND LIABILITIES			
Equity			
Equity Share capital	13	80,000,000	80,000,000
Other Equity	14	241,693,620	163,416,162
Total equity		321,693,620	243,416,162
LIABILITIES			
Non-current liabilities			
Financial Liabilities			
(i) Borrowings	15	20,606,287	57,376,430
(ii) Other financial liabilities	16	31,343,659	34,000,000
Provisions	17	21,105,168	17,567,619
Deferred Tax Liabilities (Net)	5	15,545,651	-
Total non-current liabilities		88,600,765	108,944,049
Current liabilities			
Financial Liabilities			
(i) Borrowings	15	63,557,183	57,498,805
(ii) Trade payables	18		
Outstanding dues to Micro and Small enterprises		342,200	601,346
Outstanding dues to parties other than Micro and Small enterprises		107,443,105	108,241,624
(iii) Other financial liabilities	16	21,172,864	19,545,141
Provisions	17	6,398,971	4,919,056
Other current liabilities	19	16,808,802	2,400,073
Total Current Liabilities		215,723,126	193,206,045
Total liabilities		304,323,891	302,150,094
Total Equity & Liabilities Significant accounting policies	4	626,017,511	545,566,256

Significant accounting policies Additional notes to financial statements

27-45

The above balance sheet should be read in conjunction with the accompanying notes In terms of our report of even date

For and on behalf of the Board

For JSUS & Associates **Chartered Accountants** (Firm registration no. 329784E)

> Navneet Bagri Chief Financial Officer

Suraj Ratan Mundhra Managing Director DIN-00681223

Mukesh Mundhra Director DIN-00658602

Partner (Membership no. 055826)

Sonali Chaubey Company Secretary (Membership no. A42299)

Place: Kolkata Date: 08/06/2021

Adrish Roy



Consolidated Statement of Profit and loss as o		Amount in ₹	
	Notes	As on 31.03.2021	As on 31.03.2020
I. Revenue from operations	20	866,713,217	707,853,032
II. Other income	21	24,136,101	11,266,299
III. Total Revenue (I + II)		890,849,319	719,119,331
IV. Expenses:			
Cost of materials consumed	22	575,446,519	465,681,767
Purchase of stock-in-trade			
"Changes in inventories of work-in-progress, stock-in-trade and finished goods"	23	(6,599,411)	1,957,220
Employee benefit expense	24	65,817,321	60,366,962
Finance costs	25	19,086,637	30,368,204
Depreciation and amortisation expense	2	14,854,732	14,253,368
Other expenses	26	109,984,293	113,196,366
Total expenses		778,590,091	685,823,887
V. Profit before tax (III - IV)		112,259,228	33,295,444
Income tax expenses			
- Current tax		17,487,414	4,532,882
- MAT Credit		-5,280,207	
- Deferred tax		19,695,602	3,520,641
Total tax expense		31,902,809	8,053,523
Profit after tax		80,356,419	25,241,921
Other comprehensive income		, ,	· · · · · · · · · · · · · · · · · · ·
Items that may be reclassified to profit or loss			-
Items that will not be reclassified to profit or loss			
(i) Remeasurements of the defined benefit plans		(2,112,663)	(3,157,363)
(ii) Income tax relating to items that will not be reclassified to profit and loss		33,702	(123,164)
Other comprehensive income for the year, net of tax		(2,078,961)	(3,280,527)
Total comprehensive income for the year		78,277,458	21,961,394
"Earnings per equity share attributable to owners of ARCL Organics Limited"			
Basic earnings per share		10.04	3.16
Diluted earnings per share		10.04	3.16

Summary of Significant Accounting Policies
Additional notes to financial statements

27-45

In terms of our report of even date

For and on behalf of the Board

For JSUS & Associates Chartered Accountants (Firm registration no. 329784E)

Adrish Roy
Partner
(Membership no. 055826)

Place: Kolkata Date: 08/06/2021 Suraj Ratan Mundhra Managing Director DIN-00681223

Navneet Bagri Chief Financial Officer Mukesh Mundhra Director DIN-00658602

Sonali Chaubey Company Secretary (Membership no. A42299)



Statement of Consolidated Changes in Equity for the year ended 31 March 2021

A. Equity Share Capital

	Notes	Amount in ₹
As at 1 April 2019		80,000,000
Changes in equity share capital		
As at 31 March 2020	13	80,000,000
Changes in equity share capital		
As at 31 March 2021		80,000,000

B. Consolidated Other Equity

Amount in ₹

	Notes				Other Comprehens	sive Income	
	Notes	Securities premium reserve	Cap reserve	Retained earnings benefit plans	Remeasurements of the defined Instrument	Fair valuation of Equity	Total other equity
Balance at 31 March 2019		112,250,000	3,380	28,758,875	515,165	(72,652)	141,454,768
Profit for the year	1			25,241,921			25,241,921
Other comprehensive income					(3,157,363)	(123,164)	(3,280,527)
Adjustments						-	
Total comprehensive income for the year	14	-	-	25,241,921	(3,157,363)	(123,164)	21,961,394
Balance at 31 March 2020		112,250,000	3,380	54,000,796	(2,642,198)	(195,816)	163,416,162
Profit for the year				80,356,419			80,356,419
Other comprehensive income					(2,112,663)	33,702	(2,078,961)
Total comprehensive income for the year]	-		80,356,419	(2,112,663)	33,702	78,277,458
Balance at 31 March 2021		112,250,000	3,380	134,357,215	(4,754,861)	(162,114)	241,693,620



Consolidated Cash Flow Statement for the year ended 31st March, 2021

Amount in ₹

		_	on 3.2021	As o	
				0.1.001.	
A.	Cash Flow from Operating Activities Net profit before tax as per Statement of Profit and Loss Adjustments for:		112,259,228		33,295,444
	Depreciation on Tangible Assets Interest Income Interest Expense Acturial Gain /loss transfeed to OCI	14,854,732 (3,442,125) 12,584,865 (2,078,961)		14,253,368 (4,775,980) 21,618,786 (3,280,527)	
	Actural Gail /1055 transfeed to OCI	(2,070,901)	21,918,511	(3,200,321)	27,815,647
Ор	Increase / (Decrease) in Trade Payables Increase / (Decrease) in Other Current Liabilities Increase / (Decrease) in Short Term Provisions Increase / (Decrease) in Long Term Provisions Increase / (Decrease) in Other Current financial Liabilities Increase / (Decrease) in Other Current financial Liabilities Increase / (Decrease) in Other Non Current financial Liabilities Increase / (Decrease) in Other Bank balances (Increase) / Decrease in Other Bank balances (Increase) / Decrease in Inventories (Increase) / Decrease in Loans and Advances (Increase) / Decrease in Other Current Assets (Increase) / Decrease in Other Current Financial Assets (Increase) / Decrease in Other Non Current financial Assets (Increase) / Decrease in Long Term Loans & Advances Cash generated from operations Taxes paid (Net of refunds)	(1,057,665) 14,408,729 1,479,915 3,537,549 1,627,723 (2,656,341) (667,920) (60,018,570) (5,396,531) (5,204,241) (7,000,147) (16,500)	(60,963,999) 73,213,739 10,000,000	35,352,714 (16,177,275) 193,119 3,222,932 19,545,141 - 1,719,908 (435,504) (6,474,468) 8,491 12,533,314 - (159,443) 3,414,717	52,743,646 113,854,737 661,667
	Net cash Generated/(used) from operating activities (A)		63,213,739		113,193,070
Ъ.	Cash Flow from Investing Activities Purchase of fixed assets Disposal of Fixed Assets Investments in Subsidiaries Interest Received Net cash from investing activities (B)	(11,077,133) 1,827,432 (33,702) 3,442,125	(5,841,279)	(8,124,156) 172,167 123,164 4,775,980	(3,052,845)
C.	Cash flow From Financing Activities Proceeds from short - term borrowings Proceeds/(Repayment) from long - term borrowings Interest Paid Net cash used for financing activities (C)	6,058,378 (36,770,143) (12,584,865)	(43,296,630) (43,296,630)	(101,825,352) 16,268,663 (21,618,786)	(107,175,476) (107,175,476)
Ne	Increase/(decrease in cash and cash equivalents (A+B+C)		14,075,831		2,964,749
Ca	sh and Cash equivalent at the beginning of the year sh and Cash equivalent at the end of the year		10,682,424 24,758,255		7,717,675 10,682,424
Ch	anges in Cash and Cash Equivalents - Increase/(Decrease)		(14,075,831)		(2,964,749)

This is the Cash Flow Statement referred to in our report of even date.

For and on behalf of the Board

For JSUS & Associates Chartered Accountants (Firm registration no. 329784E)

Adrish Roy Partner (Membership no. 055826)

Place: Kolkata Date: 08/06/2021 Suraj Ratan Mundhra Managing Director DIN-00681223

Navneet Bagri Chief Financial Officer Mukesh Mundhra Director DIN-00658602

Sonali Chaubey Company Secretary (Membership no. A42299)

NOTES FORMING PART OF THE CONSOLIDATED FINANCIAL STATEMENTS

Note 1 Corporate Information, Significant Accounting Policies and Significant Accounting Judgements, Estimates and Assumptions

A. Corporate information

ARCL Organics Ltd was incorporated on 8th September 1992. It is a public limited company having its registered office at Rampur, Budge Budge Trunk Road, Kolkata- 700141, West Bengal. The Company is engaged in the business of manufacturing and selling of chemical based product, Resins, Additives, Hardeners and specialized One-Shot Resins. Over the years, ARCL has broadened its product range and is having an integrated & computerized fully automated petrochemical complex. The Company caters to both domestic and export market.

Today along with a wide range of Resins & Additives, Hardeners and specialized One-Shot Resins, ARCL has the expertise to offer tailor-made solutions as per its client's requirements.

The financial statements of the Group comprise of the financial statements of the parent Company and its seven wholly owned subsidiaries (the Company and its subsidiaries referred to as the "Group"). The Group is principally engaged in the business of real estate development financing, trading and other activities.

These consolidated financial statements ("the financial statements") of the Group for the year ended 31 March 2021 were authorised for issue in accordance with resolution of the Board of Directors on 08th June, 2021.

The Company, its subsidiaries (jointly referred to as the 'Group' herein under) considered in these consolidated financial statements are:

Subsidiaries	Country of Incorporation	Principle Activities	2020-21	2019-20
Allied Maritime & Infra Engineering Private Ltd	India	Infrastructural Facilities	99.99%	99.99%
ARCL Petrochemicals Limited	India	Trading in Petro Chemical Products	99.99%	99.99%
Ocilim Advisory Services Private Ltd.	India	Corporate Service	99.99%	99.99%
Wide Range Merchants Private Ltd.	India	Trading In chemicals	99.99%	99.99%
Nocnex Chemicals Private Ltd.	India	Trading In chemicals	99.99%	99.99%
Yocnex Chemicals Private Ltd.	India	Trading In chemicals	99.99%	99.99%
Suksess Chemicals Private Ltd.	India	Trading In chemicals	99.99%	99.99%

B. Significant Accounting Policies

The significant accounting policies applied by the group in the preparation of its consolidated financial statements are listed below. Such accounting policies have been applied consistently to all the periods presented in these consolidated financial statements unless otherwise indicated.

1. Basis of accounting and preparation of financial statements

The consolidated financial statements of the Group have been prepared in accordance with the Indian Accounting Standard (Ind AS), as notified by Ministry of Corporate Affairs pursuant to Section 133 of the Companies Act, 2013, Companies (Indian Accounting Standards) Rules, 2015 and other relevant provisions of the act.

The financial statements have been prepared under the historical cost convention with the exception of certain assets and liabilities that are required to be carried at fair value by Ind AS. Fair Value is the price that would be received to sell an asset or paid to transfer of liabilities in an orderly transaction between market participants at the measurement date.

Accounting policies are consistently applied except where a newly issued accounting standard is initially adopted or a revision to an existing accounting standard requires a change in accounting policy hitherto in use.

The Ind AS financial statements are presented in INR which is the Company's functional and presentation currency and all values are rounded to the nearest lakhs, except when otherwise indicated. Accounting policies have been consistently applied except where a newly issued accounting standard is initially adopted or a revision to an existing accounting standard requires a change in the accounting policy hitherto in use.

2. Principles of Consolidation

The consolidated financial statements comprise the financial statements of the Company and its subsidiaries as at 31st March 2021.

Subsidiaries

Subsidiaries are all entities over which the Group has control. The Group controls an entity when the Group is exposed to, or has rights to, variable returns from its involvement with the entity and has the ability to affect those returns through its power to direct the relevant activities of the entity. Subsidiaries are fully consolidated from the date on which control is transferred to the Group. They are deconsolidated from the date the control ceases. The acquisition method of accounting is used to account for business combination by the Group. The Group combines the separate financial statements of the parent and its subsidiaries line by line adding together like items of assets, liabilities, Contingent liability, equity, income and expenses. Intercompany transactions, balances and unrealised gains on transactions between group companies are eliminated. Unrealised losses are also eliminated unless the transaction provides evidence of an impairment of the transferred asset. Accounting policies of subsidiaries have been changed where necessary and practicable to ensure consistency with the policies adopted by the Group. Non-controlling interests in the results and equity of subsidiaries are shown separately in the consolidated statement of profit and loss, consolidated statement of changes in equity and balance sheet, respectively.

The financial statements are prepared using uniform accounting policies for like transactions and other events in similar circumstances. If a member of the Group uses accounting policies other than those adopted in the financial statements for like transactions and events in similar circumstances, appropriate adjustments are made to that Group member's separate financial statements in preparing the financial statements to ensure conformity with the Group's accounting policies, wherever necessary and practicable.

Notes to the financial statements represent notes involving items which are considered material and are accordingly disclosed. Materiality for the purpose is assessed in relation to the information contained in the financial statements. Further, additional statutory information disclosed in separate financial statements of the subsidiary and/or a parent having no bearing on the true and fair view of the financial statements has not been disclosed in these financial statements.

NOTES FORMING PART OF THE CONSOLIDATED FINANCIAL STATEMENTS

3. Use of estimates

The preparation of the Financial Statements in conformity with IND AS requires the management to make estimates, judgments and assumptions. These estimates, judgment and assumptions affect the application of accounting policies and the reported amount of Assets and Liabilities and disclosure of contingent Liabilities on the date of the Financial Statements and reported amounts of revenues and expenses for the year.

Estimates and underlying assumptions are reviewed on an ongoing basis. Revisions to accounting estimates are recognised in the period in which the estimates are revised and future periods are affected.

Key sources of estimation of uncertainty at the date of the financial statements, which may cause a material adjustment to the carrying amounts of assets and liabilities within the next financial year, is in respect of impairment of investments, useful lives of property, plant and equipment, valuation of deferred tax assets, provisions and contingent liabilities and fair value measurement of financial instruments have been discussed below. Key source of estimation of uncertainty in respect of revenue recognition and employee benefits have been discussed in their respective policies.

Useful lives of property, plant and equipment

The Company reviews the useful life of property, plant and equipment at the end of each reporting period. This reassessment may result in change in depreciation expense in future periods.

Valuation of deferred tax assets

The Company reviews the carrying amount of deferred tax assets at the end of each year.

4. Current and Non-current Classification

The Company presents assets and liabilities in the balance sheet based on current/ non-current classification. An asset is treated as current when it is:

- Expected to be realised or intended to be sold or consumed in normal operating cycle
- Held primarily for the purpose of trading
- Expected to be realised within twelve months after the reporting period, or
- Cash or cash equivalent unless restricted from being exchanged or used to settle a liability for at least twelve months after the reporting period

All other assets are classified as non-current.

Aliability is current when:

- It is expected to be settled in normal operating cycle
- It is held primarily for the purpose of trading
- It is due to be settled within twelve months after the reporting period, or
- There is no unconditional right to defer the settlement of the liability for at least twelve months after the reporting period

The Company classifies all other liabilities as non-current.

Deferred tax assets and liabilities are classified as non-current assets and liabilities.

The operating cycle is the time between the acquisition of assets for processing and their realization in cash and cash equivalents.

The Company has identified twelve months as its operating cycle.

5. Property, Plant and equipment (PPE)

Property, plant and equipment are carried at the cost of acquisition or construction less accumulated depreciation. Costs directly attributable to acquisition are capitalized until the property, plant and equipment are ready for use, as intended by management.

Freehold land is carried at its historical cost. Historical cost includes expenditure that is directly attributable to the acquisition of items.

Any subsequent costs are included in the assets carrying amount or recognized as a separate asset, as appropriate, only when it is probable that future economic benefits associated with the item will flow to the company and the cost of the item can be measured reliably. All other repairs and maintenance are recognized in profit or loss as incurred.

The cost of property, plant and equipment comprises its purchase price net of any trade discounts and rebates, any import duties and other taxes (other than those subsequently recoverable from the tax authorities), any directly attributable expenditure on making the assets ready for its intended use, other incidental expenses and interest on borrowings attributable to acquisition of qualifying fixed assets up to the date the assets is ready for its intended use.

6. Depreciation

Depreciable amount for assets is the cost of an asset, or other amount substituted for cost, less its estimated residual value. Depreciation on tangible assets has been provided on the straight-line method as per the useful life prescribed in Schedule II to the Companies Act, 2013. The assets residual values, useful life and method of depreciation are reviewed and adjusted if appropriate, at the end of each reporting period.

7. Impairment of Non-Financial Assets

The management periodically assesses using external and internal sources, whether there is an indication that both tangible and intangible asset may be impaired. An impairment loss is recognized wherever the carrying value of an asset exceeds its recoverable amount. An impairment loss for an asset is reversed if, and only if, the reversal can be related objectively to an event occurring after the impairment loss was recognized.

8. Investment in subsidiaries, associates and joint ventures

Investments in subsidiaries are accounted at cost in the standalone financial statements and the same has been knocked off in the consolidated financial statements.

9. Cash and bank balances

Cash and bank balances consist of:

(i) Cash and cash equivalents

Cash and cash equivalent in the balance sheet comprises of cash in hand and at bank, bank deposits and also short term deposits with an original maturity of three months or less, which is subject to an insignificant risk of change in value. These balances with banks are unrestricted for withdrawal and usage.

(ii) Other bank balances

These include balances and deposits with banks that are restricted for withdrawal and usage.

NOTES FORMING PART OF THE CONSOLIDATED FINANCIAL STATEMENTS

10. Inventories

Inventories are valued at cost or net realizable value, whichever is lower. Cost of inventories includes all the cost that are incurred in bringing the inventories to their present condition and location. Net realizable value is the estimated selling price in the ordinary course of business less the estimated costs of completion and the estimated cost necessary to make the sale.

11. Financial Instruments

Financial Asset Initial Recognition

Financial assets and financial liabilities are recognized in the company's statement of financial position when the company becomes a party to the contractual provisions of the instrument. The company determines the classification of its financial assets and liabilities at initial recognition.

Subsequent Measurement

The Subsequent measurement of financial assets depends on their classification which is as follows:

Financial Asset at Fair value through Profit or Loss

Financial assets at fair value through profit and loss include financial assets held for sale in the near term and those designated upon initial recognition at fair value through profit or loss.

Financial Asset measured at Amortized Cost

Loans, receivables and cash are non-derivative financial assets with fixed or determinable payments that are not quoted in an active market. Trade receivables do not carry any interest and are stated at their nominal value as reduced by appropriate allowance for estimated irrecoverable amounts based on the ageing of the receivables balance and historical experience. Individual trade receivables are written off when management deems them not to be collectible.

Financial Asset at Fair value through OCI

All equity investments, except investments in subsidiaries falling within the scope of Ind AS 109, are measured at fair value through Other Comprehensive Income (OCI). If the company decides to designate an equity instrument at fair value through OCI, then all fair value changes on the instrument, excluding dividends, are recognized in the OCI.

Financial Asset Derecognition

The company derecognizes a financial asset when the contractual rights to the cash flows from the assets expire or it transfers the financial asset and substantially all the risks and rewards of ownership of the asset. Upon derecognition of equity instruments designated at fair value through OCI, the associated fair value changes of that equity instrument is transferred from OCI to Retained Earnings.

$Financial\,Liabilities\,-\,Initial\,recognition\,and\,measurement$

Financial liabilities are classified, at initial recognition, as financial liabilities at amortized cost, loans and borrowings, or as payables, as appropriate.

Subsequent Measurement

The Subsequent measurement of financial liabilities depends on their classification which is as follows:

Interest bearing borrowings, trade payables and other payables issued by the company are subsequently measured at amortized cost.

Measurement of Fair Values

Certain accounting policies and disclosures of the Company require the measurement of fair values, for both financial and non-financial assets and liabilities. The Company has an established control framework with respect to the measurement of fair values.

Trade Payables

These amounts represent liabilities for goods and services provided to the company prior to the end of financial year which are unpaid. These amounts are secured and unsecured. Trade and other payables are presented as current liabilities unless payment is not due within 12 months after the reporting period. Also, the segregation has been made for the micro, small and medium enterprises creditors.

Fair Values are categorized into different levels in a fair value hierarchy based on the inputs used in the valuation techniques as follows:

Level 1: quoted prices (unadjusted) in active markets for identical assets or liabilities

Level 2: inputs other than quoted prices included in Level 1 that are observable for the asset or liability, either directly (i.e. as prices) or indirectly (i.e. derived from prices).

Level 3: inputs for the asset or liability that are not based on observable market data (unobservable inputs).

When measuring the fair value of an asset or liability, the company uses observable market data as far as possible. If the inputs used to measure the fair value of an asset or a liability fall into a different level of the fair value hierarchy, then the fair value measurement is categorized in its entirety in the same level of the fair value hierarchy as the lowest level input that is significant to the entire measurement.

12. Borrowing

Borrowings are recognized at fair value. They are classified as current liabilities unless the Group has the right to defer the settlement of the liability for atleast 12 months after the reporting period. Borrowings are removed from the balance sheet when the obligations is discharged, cancelled or expired.

13. Provisions and Contingent Liabilities

The Group recognizes a provision when there is a present obligation as a result of past event that probably requires an out flow of resources and a reliable estimate can be made of the amount of obligation. A disclosure for a Contingent Liability is made when there is a possible obligation from a past event but their existence will be confirmed by the occurrence or non-occurrence of one or more uncertain future events not wholly within the control of the company

14. Revenue Recognition

In accordance with Ind AS 115 "Revenue from Contracts with customers", Revenue from contracts with customers is recognized on transfer of control of promised goods or services to a customer at an amount that reflects the consideration to which the Company is expected to be entitled to in exchange for those goods or services.

(i) Sale of Goods

Revenue from the sale of goods is recognized when the Group satisfies the performance obligation in accordance with the provisions of contract with customer. This is



ARCL Organics Limited

achieved when control of the product has been transferred to the customer, which is generally determined when title, ownership, risk of obsolesce and loss pass to the customer and Group has present right to payment. The Group collects goods and services tax (GST) on behalf of the government and, therefore, these are not economic benefits flowing to the Group. Hence, they are excluded from revenue.

(ii) Interest Income

Interest Income is recognized based on time proportion basis considering the amount outstanding and the rate applicable. Interest Income is included in the Other Income in the consolidated statement of Profit and Loss.

15 Income Tax

(I) Current Income Tax

Current Income Tax is measured at the amount expected to be paid to the tax authorities in accordance with the Income Tax Act, 1961.

(ii) Deferred Tax

Deferred tax is provided using the balance sheet approach on temporary differences between the tax bases of assets and liabilities and their carrying amount for the financial reporting purposes at the reporting date. Deferred Tax assets are recognized to the extent that it is probable that taxable profit will be available against which the deductible temporary differences and the carry forward of unused tax credits and unused tax losses can be utilized. Current and deferred tax is recognized in the statement of Profit and Loss, except to the extent that it relates to the items recognized in the other comprehensive income or directly in equity.

16. Employee benefits

The present value of the defined benefit obligations depends on a number of factors that are determined on a n actuarial basis using a number of assumptions

(i) Short-term obligations

Liabilities for wages and salaries, including non-monetary benefits that are expected to be settled wholly within 12 months after the end of the period in which the employees render the related service are recognized in respect of employees services upto the end of reporting and are measured at the amounts expected to be paid when the liabilities are settled.

(ii) Long term obligations

The liabilities for earned leave and sick leave that are not expected to be settled wholly within 12 months are measured at the present value of expected future payments to be made in respect of services made by employees upto the end of the reporting period. The benefits are discounted using the government securities at the end of reporting period.

(iii) Post employment obligations - Gratuity

The liability or asset recognized in the balance sheet in respect of defined benefit gratuity plans is the present value of the defined benefit obligation at the end of the reporting period less the fair value of the plan assets. The present value of the obligation is determined by discounting the estimated future cash outflows by reference to market yields at the end of the reporting period on government bonds that have the term approximating to the terms of the related obligations.

17. Earnings per Share

Basic earnings per share are computed by dividing the profit for the year attributable to the equity shareholders for the year by the weighted average number of shares outstanding during the year.

18. Cash Flow

The investing and financing activities in cash flow statement do not have a direct impact on current cash flows although they do affect the capital and asset structure of an entity. The company has disclosed these transactions, to the extent, material in notes to cash flow statement.

19. Segment Reporting

The Company has identified that its operating activity is a single primary business segment. Accordingly, whole of India has been considered as one geographical segment. Hence, segment reporting is not applicable.

20. Foreign Currencies

Transactions in foreign currencies are initially recorded by the Company at the functional currency spot rates (i.e. INR) at the date the transaction first qualifies for recognition. Monetary assets and liabilities denominated in foreign currencies are translated at the functional currency spot rates of exchange at the reporting date.

Foreign exchange gains and losses resulting from the settlement of transactions in foreign currencies and from the translation of monetary assets and liabilities denominated in foreign currencies at year end exchange rates are generally recognized in Statement of Profit and Loss.

21. Research and Development

Research and Development expenditures of revenue nature are charged to Profit & Loss Account, while capital expenditure is added to the cost of fixed assets in the year in which these are incurred.

22. Lease

a. Where the Company is the lessee

The company recognises a right-of-use asset and a lease liability at the lease commencement date. The right-of-use asset is initially measured at cost, which comprises the initial amount of the lease liability adjusted for any lease payments made at or before the commencement date, plus any initial direct costs incurred and an estimate of costs to dismantle and remove the underlying asset or to restore the underlying asset or the site on which it is located, less any lease incentives received.

The right-of-use asset is subsequently depreciated using the straight-line method from the commencement date to the earlier of the end of the useful life of the right-of-use asset or the end of the lease term. The estimated useful lives of right-of-use assets are determined on the same basis as those of property and equipment. In addition, the right-of-use asset is periodically reduced by impairment losses, if any, and adjusted for certain remeasurements of the lease liability.

The lease liability is initially measured at the present value of the lease payments that are not paid at the commencement date, discounted using the interest rate implicit in the lease or, if that rate cannot be readily determined, company's incremental borrowing rate.

Generally, the company uses its incremental borrowing rate as the discount rate.



Lease payments included in the measurement of the lease liability comprise the following:

Fixed payments, including in-substance fixed payments;

Variable lease payments that depend on an index or a rate, initially measured using the index or rate as at the commencement date;

Amounts expected to be payable under a residual value guarantee; and

The exercise price under a purchase option that the company is reasonably certain to exercise, lease payments in an optional renewal period if the company is reasonably certain to exercise an extension option, and penalties for early termination of a lease unless the company is reasonably certain not to terminate early.

Short-term leases and leases of low-value assets

The company has elected not to recognise right-of-use assets and lease liabilities for short-term leases of real estate properties that have a lease term of 12 months. The company recognises the lease payments associated with these leases as an expense on a straight-line basis over the lease term.

b. Where the Company is the lessor

Assets subject to operating leases are included in fixed assets. Lease income is recognised in the statement of profit and loss on a straight-line basis over the lease term. Costs, including depreciation are recognised as an expense in the statement of Profit &Loss. Initial direct costs such as legal costs, brokerage costs, etc. are recognised immediately in the statement of Profit &Loss.

Assets given under a finance lease are recognised as a receivable at an amount equal to the net investment in the lease. Lease income is recognised over the period of the lease so as to yield a constant rate of return on the net investment in the lease. Initial direct costs relating to assets given on finance leases are charged to Statement of Profit and Loss.

23. Operating Segments

Operating segments are reported in a manner consistent with the internal reporting provided to the chief operating decision-maker (CODM). The CODM who is responsible for allocating resources and assessing performance of the operating segments, has been identified as the Board of Directors of the Company.

24. Recent Pronouncement

On March 24, 2021, the Ministry of Corporate Affairs ("MCA") through a notification, amended Schedule III of the Companies Act, 2013. The amendments revise Division I, II and III of Schedule III and are applicable from April 1, 2021. Key amendments relating to Division II which relate to companies whose financial statements are required to comply with Companies (Indian Accounting Standards) Rules 2015 are:

Balance Sheet:

- Lease liabilities should be separately disclosed under the head 'financial liabilities', duly distinguished as current or non-current
- Certain additional disclosures in the statement of changes in equity such as changes in equity share capital due to prior period errors and restated balances at the beginning of the current reporting period.
- · Specified format for disclosure of shareholding of promoters.

- Specified format for ageing schedule of trade receivables, trade payables, capital work-in-progress and intangible asset under development.
- If a company has not used funds for the specific purpose for which it was borrowed from banks and financial institutions, then disclosure of details of where it has been used.
- Specific disclosure under 'additional regulatory requirement' such as compliance with approved schemes of arrangements, compliance with number of layers of companies, title deeds of immovable property not held in name of company, loans and advances to promoters, directors, key managerial personnel (KMP) and related parties, details of benami property held etc.

Statement of profit and loss:

 Additional disclosures relating to Corporate Social Responsibility (CSR), undisclosed income and crypto or virtual currency specified under the head 'additional information' in the notes forming part of the standalone financial statements.

The amendments are extensive and the Company will evaluate the same to give effect to them as required by law.



Amount in ₹

Note 2 Property, Plant and Equipment and Capital work-in progress.

<u> </u>		_					\L C			_							` _
Right of Use					2,818,711		2,818,711				-	765,689		765,689	'	'	2.053.022
Total	243,674,200	8,124,156	937,859	250,860,497	8,258,422	3,531,903	255,587,016 2,818,711	27,256,248	14,253,368	765,692	40,743,924	14,089,043	1,704,472	53,128,496	216,417,952	210,116,572	202.458.520 2.053.022
R&D Equipments		58,500		58,500	97,008	-	155,508	1	213		213	7,084		7,298		58,287	148.211
Plant & Machinery progress	372,040 138,184,377	3,846,530		601,180 142,030,907	3,817,396	-	670,775 145,848,303	18,756,792	9,167,744		27,924,536	9,209,908		37,134,444	119,427,585	114,106,371	428.692 108.713.859
Office Equipments	372,040	229,141		601,180	69,595	-	670,775	93,695	57,209		150,904	91,179		242,083	278,344	450,276	428.692
Software	-	111,760		111,760		-	111,760	-	4,412		4,412	17,704		22,115	-	107,348	89,645
Computer	1,306,601	365,562	1	1,672,163	284,571	-	1,956,734	479,325	293,219		772,544	243,454		1,015,998	827,276	899,619	940.736
Air Conditioner	174,920	171,271		346,191	27,665	-	373,856	90,942	39,556		130,498	47,261		177,759	83,978	215,693	196.097
Electric Installation	396,386	22,600		418,986	596,000	-	1,014,986	97,629	56,513		154,143	56,931		211,074	298,757	264,844	803.913
Tanker	14,769,153	611,117		15,380,270	300,000	-	15,680,270	3,012,152	1,792,780		4,804,932	1,758,661		6,563,593	11,757,000	10,575,338	9.116.677
Car	7,589,855	1,852,256	937,859	8,504,252	593,369	2,088,470	7,009,151	1,580,752	1,225,827	765,692	2,040,887	1,174,180	1,704,472	1,510,595	6,009,103	6,463,365	5.498.556
Office Furniture Building and Fixtures	2,545,513	719,600		3,265,113	2,347,548	-	5,612,661	644,000	350,644		994,644	366,299		1,360,944	1,901,513	2,270,468	4.251.717
Office Building	269,519			269,519	'		269,519	8,882	4,421		13,302	4,421		17,723	260,638	256,217	251.796
Buildings	19,425,860	135,819	1	19,561,679	125,270	1	19,686,949	2,492,078	1,260,831		3,752,909	1,111,961		4,864,870	16,933,782	15,808,770	14.822.079
Freehold Land	58,639,976 19,425,860			58,639,976 19,561,679		1,443,433	57,196,543 19,686,949	•	,	-	-	,			58,639,976	58,639,976 15,808,770	57.196.543 14.822.079
	ss carrying amount as on il 1,2019	litions	oosals	sing gross carrying amount on 31.03.2020	litions	oosals	sing gross carrying amount on 31.03.2021	umulated depreciation at 1 April 2019	vreciation charge during year	osals	sing accumulated reciation as on 31.03.2020	preciation charge during year	oosals	sing accumulated reciation as on 31.03.2021	carrying amount as at oril 2019	carrying amount as at March 2020	carrying amount as at March 2021

Note 3 Investments

	Amount in ₹				
Particulars	As at March 31, 2021	As at March 31, 2020			
(A) Investment in Others - Quoted*					
Bank of Baroda					
1640 Equity shares FV Rs. 2 each	121,524	87,822			
Total	121,524	87,822			

Note 4 Other financial Assets

	Amoun	t in ₹
Particulars	As at March 31, 2021	As at March 31, 2020
Non Current		
Deposit with CESC	3,258,363	3,258,363
Total	3,258,363	3,258,363
Current		
Security Deposits	281,500	265,000
Total	281,500	265,000

Note 5 Deferred tax Liability (net)

	Amount in ₹				
Particulars	As at March 31, 2021	As at March 31, 2020			
Deferred Tax Assets:					
Timing difference on account of:					
Defined benefit obligations	6,506,539	26,869,889			
Deferred Tax Assets (A)	6,506,539	26,869,889			
Less : Deferred Tax Liabilities					
Timing difference on account of:					
Property, plant and equipment	(22,052,190)	(22,719,938)			
Deferred Tax Liabilities (B)	(22,052,190)	(22,719,938)			
Deferred Tax Asset (Net)	(15,545,651)	4,149,951			

Note 6 : Inventories (valued at lower of cost and net realizable value)*

	Amou	Amount in ₹		
Particulars	As at	As at		
	March 31, 2020	March 31, 2019		
"Raw Materials"	9,337,366	19,849,881		
Finished goods	34,316,891	27,717,480		
Stores and spares	19,019,457	9,709,822		
Total	62,673,714	57,277,183		

^{*} As taken, valued and certified by the management

Note 7: Trade Receivables

	Amount in ₹				
Particulars	As at March 31, 2021	As at March 31, 2020			
Considered Good- Secured	-	-			
Considered Good- Unsecured	228,977,596	168,959,026			
Considered Good- Doubtful	-	-			
Less : Provision for Doubtful Debts	-	-			
Unsecured, Considered Doubtfull	-	-			
Total	228,977,596	168,959,026			

Note 8 Cash and Cash Equivalents

	Amount in ₹					
Particulars	As at March 31, 2021	As at March 31, 2020				
(a) Balances with banks						
(i) In Current Account	20,679,162	5,925,129				
(b) Cash in hand	4,079,093	4,757,295				
Total Cash and Cash Equivalents	24,758,255	10,682,424				

Note 9 Other Bank Balances

	Amount in ₹			
Particulars	As at March 31, 2021	As at March 31, 2020		
Earmarked Balances				
-Margin Money	15,104,105	17,009,330		
Other Deposit Account	47,651,893	45,078,748		
-Deposit accounts with maturuty beyond three months upto twelve months				
Total	62,755,998	62,088,078		

Note 10 Loans

	Amoun	Amount in ₹		
Particulars	As at March 31, 2021 March 3			
Non Current				
Loan to Others	-			
Total	-	-		
Current				
Loan To Others	4,647,341			
Loan to Related Party	556,900			
Total	5,204,241	-		

^{*} This represents the interest portion of books subsiquently by subsidiaries

Note-11 Current Tax Assets

	Amo	unt in ₹
Particulars	As at March 31, 2021	As at March 31, 2020
Non Current Advance tax including TDS & MAT Credit	13,006,769	7,561,864
Total	13,006,769	7,561,864

Note 12 Other Current Assets

	Amoun	t in ₹
Particulars	As at March 31, 2021	As at March 31, 2020
(i) Advances other than Capital Advances		
Other Receivables	8,402,392	11,594,780
	8,402,392	11,594,780
(ii) Others		
Prepaid Expenses	-	-
CENVAT/ Service Tax/ Sales Tax recoverable	9,711,364	8,719,507
GST Input (net of Output)	2,354,252	805,686
Advance to Suppliers	-	-
	12,065,616	9,525,193
Total	20,468,008	21,119,973

Note 13: Share Capital

	As at March 31, 2021		As at March 31, 2020	
	Number	Amount(₹)	Number	Amount(₹)
Authorised				
Equity shares of Rs.10 each	33,750,000	337,500,000	33,750,000	337,500,000
		337,500,000		337,500,000
Issued, Subscribed & Paid up				
Equity shares of Rs.10 each	8,000,000	80,000,000	8,000,000	80,000,000
		80,000,000		80,000,000

Details of the Shareholders holding more than 5% of Equity Shares of the Company

Name of Shareholder	As at Marc	h 31, 2021	As at March 31, 2020	
	No. of	% of	No. of	% of
	Shares held	Holding	Shares held	Holding
SUSHILA DEVI MUNDHRA	1,031,175	12.89	1,031,175	12.89
SURAJ RATAN MUNDHRA	791,627	9.90	791,627	9.90
SURAJ RATAN MUNDHRA HUF	670,005	8.38	670,005	8.38
ARC HOLDINGS LTD	1,223,380	15.29	1,223,380	15.29
MUKESH MUNDHRA	700,759	8.76	700,759	8.76

^{*} No Shares were either issued otherwise than for payment being received in cash or brought back or alloted as fully paid up bonus shares in the preceeding five years from the date of this balance sheet

Reconcilation of shares outstanding at the beginning of the year and at the end of the reporting period

EQUITY SHARES

	As at March 31, 2021 As at Marc		ch 31, 2020	
	Number	Amount(₹)	Number	Amount(₹)
At the beginning of the period	8,000,000	80,000,000	8,000,000	80,000,000
Issued during the period	-	-	-	-
Outstanding at the end of the period	8,000,000	80,000,000	8,000,000	80,000,000

Rights, preferences and restrictions attached to shares both Equity Shares & Preference Shares

Equity Shares: The company has one class of equity shares having a par value of Rs.10/-per share. Each shareholder is eligible for one vote per share held and rank pari passu. The dividend proposed by the Board of Directors is subject to the approval of the shareholders in the ensuing Annual General Meeting, except in case of interim dividend. In the event of liquidation, the equity shareholders are eligible to receive the remaining assets of the Company after distribution of all preferential amounts, in proportion to their shareholding.

Note 14. Other equity

	Amount in ₹		
Particulars	As at		
	March 31, 2021	March 31, 2020	
General Reserve	-	-	
Capital Reserve	3,380	3,380	
Securities Premium Reserve	112,250,000	112,250,000	
Retained earnings	134,357,215	54,000,796	
Other comprehensive income	(4,916,975)	(2,838,014)	
Total	241,693,620	163,416,162	

Note 15 Borrowings

	Amour	nt in ₹
Particulars	As at	As at
	March 31, 2021	March 31, 2020
Non - Current		
Secured		
Vehicle Ioan from Bank (Hypothecation of Vehicle) (1)	6,100,268	10,796,950
	6,100,268	10,796,950
Unsecured		
Loan from Body Coporate	572,297	32,438,347
Loan from Others	10,129,612	11,001,288
Loan from Other Bank		
(i) Yes Bank	1,635,368	1,218,626
(ii) ICICI Bank	2,168,742	1,921,219
	14,506,018	46,579,480
Total	20,606,287	57,376,430
Current		
Secured		
Other loans from banks		
Fund Based - Cash Credit (2)		
(i) Bank of Baroda	46,874,028	39,482,522
(ii) Central Bank of India (CBI)	5,314,400	3,510,698
Unsecured		
Loan from NBFC	5,257,239	11,216,510
Loan from Other Bank		
(i) Yes Bank	4,008,816	1,641,018
(ii) ICICI Bank	1,317,701	1,648,057
(iii) Central Bank of India	785,000	-
Total	63,557,183	57,498,805

⁽¹⁾ EMI amounting to Rs 20621/-per installment per Truck Body of 4 Truck Body payble in 53 instlments of which 31 installments has been paid.

⁽¹⁾ EMI amounting to Rs 62504/-per installment per Truck of 4 Truck payble in 65 instlments of which 34 installments has been paid.

⁽¹⁾ EMI amounting to Rs 30958/-per installment of Car payble in 53 instlments of which 47 installments has been paid.

⁽¹⁾ EMI amounting to Rs 37833/-per installment of Car payble in 40 instlments of which 21 installments has been paid.

⁽¹⁾ EMI amounting to Rs 59473/-per installment of Car payble in 65 instlments of which 42 installments has been paid.

⁽¹⁾ EMI amounting to Rs 18731/-per installment of Car payble in 60 instlments of which 13 installments has been paid.

⁽¹⁾ EMI amounting to Rs 9619/-per installment of Car payble in 60 instlments of which 12 installments has been paid.

⁽¹⁾ EMI amounting to Rs 34300/-per installment of Truck Re-Finance payble in 36 instlments of which 21 installments has been paid.

⁽¹⁾ EMI amounting to Rs 29580/-per installment of Truck Re-Finance payble in 36 instlments of which 21 installments has been paid.

⁽¹⁾ EMI amounting to Rs 26820/-per installment of Truck Re-Finance payble in 36 instlments of which 21 installments has been paid.

⁽¹⁾ EMI amounting to Rs 27440/-per installment of Truck Re-Finance payble in 36 instlments of which 17 installments has been paid.

⁽²⁾ Secured by Hypothication of Raw Material, Work in Progress, Finished Goods, Consumable Spares, Book Debts, Common Collateral immovable property, Plant & Machinery at Rampur (Budge Budge), Personal Gurantee of Ajay Kurmar Mimani, Mukesh Mundhra, Vijay Mimani, Suraj Ratan Mundhra. Exclusive charges on FD of Rs 4.75Cr. along with accrude interest thereon.

Note 16 Other Financial Liabilities

	Amount in ₹
Particulars	As at As
	March 31, 2021 March 31, 20
Non - Current	
Advance against Development	30,000,000 34,000,0
Lease Liability	1,343,659
·	31,343,659 34,000,0
Current	
Lease Liability	815,916
Sundry liabilities for expense	12,476,538 13,858,2
Curent Maturity of Long term Debt	7,880,410 5,686,9
-	21,172,864 19,545,1
Total	52,516,523 53,545,1

Note 17 Provisions

	Amoun	t in ₹
Particulars	As at	As at
	March 31, 2021	March 31, 2020
Non - Current		
Provision for Employee Benefits		
(a) Provision for Leave Encashment	2,676,082	2,159,978
(b) Provision for Gratuity	18,429,086	15,407,641
Total	21,105,168	17,567,619
Current		
(a) Provision for Employee Benefits	4,116,148	2,951,555
(b) Provision for Gratuity	1,978,011	1,741,105
(c) Provision for Leave Encashment	304,812	226,396
Total	6,398,971	4,919,056

Note 18 Trade Payables

	Amount in ₹	
Particulars	As at	As at
	March 31, 2021	March 31, 2020
Outstanding dues to Micro and Small enterprises	342,200	601,346
Outstanding dues to parties other than Micro and Small enterprises	107,270,505	108,241,624
*Details of dues to Micro Enterprises and Small Enterprises as defined under Micro, Small &		
Medium Enterprises Development Act, 2006 (MSME Act) are based on information made available to the Company.		
Total	107,612,705	108,842,970

Disclouser under MSMED act.

a. the principal amount and the interest due thereon remaining unpaid to any supplier as at		
the end of accounting year	342,200	601,346
b. Interest paid by the buyer under MSMED Act, 2006 along with the amounts of the payment made		
to the supplier beyond the appointed day during each accounting year	0	0
c. Interest due and payable for the period (where the principal has been paid but interest under the		
MSMED Act, 2006 not paid)	0	0
d. The amount of interest accrued and remaining unpaid at the end of accounting year	12263	0
e. Interest due and payable even in the succeeding year, until such date when the interest dues as		
above are actually paid to the small enterprise, for the purpose of disallowance as a deductible		
expenditure under section 23.	0	0

Note 19 Other Current liabilities

	Amount in ₹			
Particulars	As at	As at		
	March 31, 2021	March 31, 2020		
Statutory Liabilities	5,372,636	2,400,074		
Advance from Customer	11,436,167	-		
Total	16,808,803	2,400,074		

Note - 20: Revenue from Operations

	Amount in		
Particulars	As at	As at	
	March 31, 2021	March 31, 2020	
Sale of products (including excise duty)			
Domestic Sales	555,666,489	413,334,379	
Export Sales	310,028,255	282,177,268	
	865,694,744	695,511,647	
Other Operating revenues			
Duty Drawback	421,721	975,362	
Export Incentive	596,752	11,366,023	
	1,018,473	12,341,385	
Total revenue from continuing operations	866,713,217	707,853,032	

Note 21 : Other Income

	Amount in ₹			
Particulars	As at	As at		
	March 31, 2021	March 31, 2020		
Interest Income				
Bank Interest Received	3,442,125	4,775,980		
Dividend Income	221,709	-		
	3,663,834	4,775,980		
Other non-operating income				
Others	20,472,267	6,490,319		
	20,472,267	6,490,319		
Other Income	24,136,101	11,266,299		

Note -22: Cost of Raw Materials & Component Consumed

	Amoun	Amount in ₹		
Particulars	As at	As at		
	March 31, 2021	March 31, 2020		
Inventory at the beginning of the year	19,849,881	7,137,750		
Add:- Purchases	564,934,004	478,393,898		
	584,783,885	485,531,648		
Less:- Inventory at the end of year	9,337,366	19,849,881		
Cost of Raw Materials Consumed	575,446,519	465,681,767		

Note -23: (Increase)/Decrease in Inventory

	Amount in ₹		
Particulars	As at March 31, 2021	As at March 31, 2020	
Inventories at the end of the Year Finished goods	34,316,891	27,717,480	
	34,316,891	27,717,480	
Inventories at the begining of the Year Finished goods	27,717,480	29,674,700	
	27,717,480	29,674,700	
(Increase)/Decrease In Inventory	-6,599,411	1,957,220	

Note -24 : Employee Benefit Expenses

	Amoun	Amount in ₹			
Particulars	As at	As at			
	March 31, 2021	March 31, 2020			
(a) Salaries, Wages and Incentives	56,961,846	51,350,613			
(b) Contribution to Provident and Other funds	5,295,144	5,431,793			
(c) Staff Welfare Expenses	3,560,331	3,584,557			
Total	65,817,321	60,366,963			

Note- 25 : Finance Cost

	Amount in ₹			
Particulars	As at	As at		
	March 31, 2021	March 31, 2020		
Interest Expense	12,584,865	21,618,786		
Other Borrowing Cost	6,501,773	8,749,418		
Total	19,086,637	30,368,204		

Note- 26 : Other Expenses

	Amoun	Amount in ₹		
Particulars	As at	As at		
	March 31, 2021	March 31, 2020		
2. 1	500.004	0.405.000		
Rent	528,904	2,135,866		
Carriage Outward	16,345,914	10,375,741		
Research & Development	988,363	1,477,303		
Discount Allowed	-	27,004		
Travelling & Conveyance	4,601,513	13,362,619		
Repairs & Maintenance				
- Machinery	11,747,119	5,014,837		
Telephone & Postage Expenses	865,637	1,040,129		
Insurance Expenses	853,401	938,418		
Filing fees, Rates & Taxes	5,673,445	12,612,332		
Payment to Auditors		-		
- Statutory Audit Fees	360,000	375,000		
- Tax Audit Fees	25,000	25,000		
- Other Matter	7,000	-		
Legal & Consultancy Charges	5,257,381	6,244,042		
Subscription & Donation	3,478,440	2,919,903		
Miscelleneous Expenses	18,660,594	12,610,698		
Export Expenses	30,289,191	24,356,724		
Import Expenses	1,446,958	1,109,073		
Loading & Unloading Expenses	4,341,179	7,518,541		
Write Off	4,514,254	11,053,136		
Total	109,984,293	113,196,366		



27. Earnings per Share

. Larringo por Griaro		/ lilloulit lill (
	2020-21	2019-20
Net profit attributable to the shareholders (PAT)	80,356,419	25,241,921
Weighted average no. of equity share of face value of `10/- each	8,000,000	8,000,000
Basic earnings per share	10.04	3.16
Weighted average potential no. of equity shares	8,000,000	8,000,000
Diluted earnings per share	10.04	3.16
	Net profit attributable to the shareholders (PAT) Weighted average no. of equity share of face value of ` 10/- each Basic earnings per share Weighted average potential no. of equity shares	2020-21 Net profit attributable to the shareholders (PAT) 80,356,419 Weighted average no. of equity share of face value of `10/- each 8,000,000 Basic earnings per share 10.04 Weighted average potential no. of equity shares 8,000,000

28. Income tax Reconciliation Amount in ₹

20. Income tax reconomitation		/ lilloulit iii (
Reconciliation of Accounting profit and tax expense	2020-21	2019-20
Profit before tax	112,259,228	33,295,444
Tax at the Indian tax rate of 27.82% (previous year - 27.82%)	30,639,315	9,262,793
Tax effect of amounts which are not deductible (taxable) in calculating taxable income		
- Companies Act Depreciation	4,132,586	3,965,287
Tax effect of amounts which are deductible (non-taxable) in calculating taxable income		
- Income Tax Act Depreciation	3,358,652	3,853,378
Tax effect of other adjustments	587,743	844,114
Impact of Unabsorbed Depreciation	18,618,300	0
MAT Impact	5,280,207	3,997,705
Income Tax Recognized in Profit & Loss account (MAT)	17,487,414	4,532,882

29. Related Party Transactions

Disclosure of related party transactions in terms of Ind AS 24 is given below.

(i) Key Managerial Personnel

- (a) Name of the related parties with relationship:
- Mr. Suraj Ratan Mundhra, Director
- ii) Mr. Mukesh Mundhra, Director
- iii) Mr. Ajay Kumar Mimani, Director
- iv) Mr. Rajesh Mundhra Director
- Mr. Navneet Bagri CFO
- Mrs. Sonali Khanna Chaubey- Company Secretary

(b) Transactions with the related parties during the year:

Amount in ₹

Amount in ₹

	Remuneration 2020-21 2019-20		Loans & Advances given)		
			2020-21	2019-20	
Key Management Personnel	7,588,527	7,588,527	Nil	Nil	
Relative of KMP	Nil	Nil	Nil	Nil	
Closing Balance	617,191	617,191	Nil	Nil	

30. Employee Benefits:

Amount in ₹ a) Present Value of Obligations for Defined Benefits

a) Fresent value of Obligations for Defined Benefits				Amount m	
	Leave	Leave	Leave Gratuity		
	Encashment	Encashment	(Funded)	(Funded)	
	2020-2021	2019-2020	2020-2021	2019-2020	
	₹	₹	₹	₹	
As at the beginning of the year	2,386,374	1,804,663	17,148,746	13,428,945	
Current Service Cost	294,430	146,726	1,034,244	839,502	
Interest Cost	167,046	126,326	1,200,412	940,026	
Actuarial (Gains)/Losses	228,947	386,775	1,883,716	2,770,588	
Benefits paid	(95,903)	(78,116)	(860,021)	(830,315)	
As at the end of year	2,980,894	2,386,374	20,407,097	17,148,746	

b) Fair Value of Planned Assets:

b) Fair value of Flatified Assets.				
	Leave	Leave	Gratuity	Gratuity
	Encashment 2020-2021	Encashment 2018-2019	·	(Funded) 2019-2020
	₹	₹	₹	₹
As at the beginning of the year	0	0	0	0
Expected return on plan assets	-	-	-	-
Contribution by Employer	95,903	78,116	860,021	830,315
(Benefits Paid)	(95,903)	(78,116)	(860,021)	(830,315)
As at the end of the year	-	-	-	-

c) Reconciliation of Present Value of defined benefits Obligation in "a" above and fair value of Plan assets in above

Leave	Leave	Gratuity	Gratuity
Encashment	Encashment	(Funded)	(Funded)
2020-2021	2018-2019	2020-2021	2019-2020
₹	₹	₹	₹
2,980,894	2,386,374	20,407,097	17,148,746
-	-	-	-
2,980,894	2,386,374	20,407,097	17,148,746
	Encashment 2020-2021 ₹ 2,980,894	Encashment 2020-2021	Encashment 2020-2021 Encashment 2018-2019 (Funded) 2020-2021 ₹ ₹ 2,980,894 2,386,374 20,407,097 - - -

d) Actuarial Assumptions

Discount rate per annum compound	7.00%	7.00%
Rate of increase in salaries	5.00%	5.00%
Mortality	IALM 2012-14	IALM 2012-14

Notes

- (a) The Estimate of future salary increases, considered in actuarial valuation takes account of inflation, seniority, promotion and other relevant factors such as supply and demand in employment market.
- (b) Discount rate is based upon the market yields available on Government Bonds at the accounting date with that of liabilities.

e) Sensitivity Analysis

Significant actuarial assumptions for the determination of the define benefit obligation are discount rate, Salary escalation rate and withdrawal rate. The sensitivity analysis below has determined based on reasonably possible changes of the assumptions occurring at the end of the reporting period, while holding all other assumptions constant. The change in the present value of Defined Benefit Obligation for a change of 100 Basis Points from the assumed assumption is given below.

Particulars	As	As at 31st March, 2021		As at 31st March, 2020	
	(I	(Leave Encashment)		Encashment) (Gratui	
Particulars	De	ecrease	Increase	Decrease	Increase
Defined Benefit Obligation (Base)		2,980,894		20407097	
Discount rate (-/+ 1%)	3,	184,874	2,799,902	21,582,653	19,337,660
% change compared to base due to sensitivity		7%	6%	6%	5%
Salary Growth Rate (- / + 1%)	2,	795,001	3,186,910	19,308,419	21,594,151
% change compared to base due to sensitivity		6%	7%	5%	6%
Withdrawal Rates (- / + 50%)	2,9	954,853	3,004,309	20,300,282	20,505,167
% change compared to base due to sensitivity		1%	1%	0%	1%

^{31.} The Company has not received full information from vendors regarding their status under Micro, Small and Medium Enterprises Development Act, 2006 (MSMED ACT); hence disclosure relating to amount unpaid at year end together with interest paid/payable have been given based on the information so far available with the Company / identified by the Company management.

32. Expenditure in Foreign Currency:

Amount in ₹

	2020-2021	2019-2020
Travelling	NIL	808,063
Commission	NIL	NIL
Business Development Expenses	5,78,598	NIL

33. Earnings in Foreign Currency

Amount in ₹

	2020-2021	2019-2020
Value of Exports on FOB basis	310,028,255	228,405,613
Brokerage and Commission received	NIL	NIL

34. CIF Value of imports

Amount in ₹

	2020-2021	2019-2020
Raw Materials	283,57,838	50,786,948

35. Contingent Liabilities

- a) Claims against the company not acknowledged as debt (In lakhs):
- Demand under Central Excise act, 1944 and Finance act, 1944 for the period from 2003-04, against which appeal was filed before Commissioner appeal- Rs. 17.68 lakhs
- The case of excise pending in Tribunal involving an amount of Rs. 396.34 lakhs against which Rs. 74.34 lakhs paid towards security deposit.
- Cases of sales tax amounting to Rs. 115.42 lakhs are pending before Deputy Commissioner of Commercial Tax and Rs. 137.04 lakhs from 2005-06 before Joint Commissioner of sales tax.
- In Income tax, an appeal has been filed by the department against relief granted by the income tax Appellate Tribunal which is pending in High Court, Calcutta-Rs. 640.78 lakhs for 1988-98.
 And Rs 316.97 lakhs case is pending before Commissioner (Appeal) for the period.
- The position of both the units (Hid Road & Budge Budge) has been handed over back to KOPT along with the stocks which are having recoverable value more than the rent payable, Since the matter is subjudice we have ignored the value of recoverable from the company has provided for rent payable.
- On Account of LC and Bank Guarantee Rs 7,81,55,242/- and 45,00,000/- respectively.
- b) Capital and other commitments: Rs. Nil (Previous Year Rs. Nil)

36. Capital Management

The Company's objective when managing capital (defined as net debt and equity) are to safeguard the Company's ability to continue as a going concern in order to provide returns to shareholders and benefit for other stakeholders, while protecting and strengthening the balance sheet through the appropriate balance of debt and equity funding. The Company manages its capital structure and makes adjustments to it, in light of changes to economic conditions and strategic objectives of the Company. The Company's capital management, amongst other things, aims to ensure that it meets financial covenants attached to the interest-bearing loans and borrowings that define capital structure requirements. Breaches in meeting the financial covenants would permit the bank to immediately call loans and borrowings. There have been no breaches in the financial covenants of any interest-bearing loans and borrowing in the current period.

37. The charge of dues of IDBI Bank now taken over by Stressed Assets Stabilization Fund (SASF) and WBIDCL has not yet been filed in connection with the satisfaction of charge on ROC portal, despite full and final payment made as per the scheme approved by the Hon'ble Calcutta High Court.

Since SASF has failed to issue NOC as stipulated in the scheme, the company has filed a petition before the Hon'ble Calcutta High Court on the ground of breach of terms and conditions of the scheme. The matter is pending before Hon'ble Calcutta High Court. The matter for NOC with WBIDCL is being followed.

38. Gearing Ratio

The gearing ratio at the end of the reporting period was as follows:

		_		_	4	٠.	. ∓
А	m	o	u	n	T.	ır	า₹

The gearing ratio at the end of the reporting period was as follows.		Amountm
Particulars	2020-2021	2019-2020
Debt	92,043,880	120,562,153
Cash and Bank balance	24,758,255	10,682,424
Net Debt	67,285,625	109,879,729
Total Equity	321,693,620	243,416,162
Net debt to Equity ratio/ Gearing Ratio	0.209	0.451

39. Disclosure on Financial Instruments

This section gives an overview of the significance of financial instruments for the Company and provides additional information on balance sheet items that contain financial instruments.

(a) Financial assets and liabilities

The following table presents the carrying value and fair value of each category of financial assets and liabilities as at March 31, 2021 and March 31, 2020

Amount in ₹

Financial Assets Measured at Amortized Cost	С	urrent	Non Current	
	2020-21	2019-20	2020-21	2019-20
Trade receivables	228,977,596	168,959,026	-	-
Cash and cash equivalents	24,758,255	10,682,424	-	-
Other Bank Balances	62,755,998	62,088,078	-	-
Loans	5,204,241	-	-	-
Other Financial Assets	281,500	265,000	3,258,363	3,258,363
	Meas	ured at fair value th	rough OCI	
Investments		-	121,524	87,822
Total Financial Assets	321,977,591	241,994,528	3,379,887	3,346,185
	Finar	ncial Liabilities at Ar	mortized Cost	
Borrowings	63,557,183	57,498,805	20,606,287	57,376,430
Trade payables	107,785,305	108,842,970		-
Other financial liabilities	21,172,864	19,545,141	31,343,659	34,000,000
Total Financial Liabilities	192,515,353	185,886,916	51,949,946	91,376,430
		ı		

40.Balance confirmations are awaited in few cases in respect of trade receivable and trade payables. In the opinion of the management it is unlikely that there will be any major reconciliation difference with material impact on the carrying amounts of these assets and liabilities as reflected in these financial statements.

41. FINANCIAL RISK MANAGEMENT

The Company's business activities are exposed to a variety of risks including liquidity risk, credit risk and market risk. The Company seeks to minimize potential adverse effects of these risks by managing them through a structured process of identification, assessment and prioritization of risks followed by coordinated efforts to monitor, minimize and mitigate the impact of such risks on its financial performance and capital. For this purpose, the Company has laid comprehensive risk assessment and minimization/mitigation

procedures, which are reviewed by the Audit Committee and approved by the Board from time to time. These procedures are reviewed to ensure that executive management controls risks by way of properly defined framework. The Company does not enter into derivative financial instruments for speculative purposes. The following table explains the sources of risk and how the entity manages the risk in its financial statements. The management reviews the status of all principal risks with a significant potential impact. Additionally, the Audit Committee carried out focused risk reviews of its Plant and divisions. These reviews included an analysis of both the principal risks, and the controls, monitoring and assurance processes established to mitigate those risks to acceptable levels. As a result of these reviews, a number of actions were identified to continue to improve internal controls and the management of risk.

Risk	Exposure arising from	Measurement	Management
Credit Risk	Cash and cash equivalents,	Ageing analysis,	Credit limits and analysis of
	trade receivables, financial assets	Credit analysis	credit-worthiness
	measured at amortised cost.		
Liquidity Risk	Borrowings and other liabilities.	Cash Flow forecasts	Timely evaluation of Credit facilities and regularly payment interest liabilities
Market Risk – foreign exchange	Recognised financial assets and liabilities not denominated in INR	Cash Flow forecasts	Monitoring of currency exchange rate movement.
Market Risk – interest rate	Long Term Borrowings/Liabilities		Monitoring of interest rate movements
Market Risk – security prices	Investment in Securities		Portfolio Management

a. Credit Risk

Credit Risk is the risk that counterparty will not meet its obligations under a financial instrument or customer contract leading to financial loss. The company is exposed to credit risk from its operating activities (primarily trade receivables and deposits to landlords) and from its financing activities, including deposits with banks and financial institutions, foreign exchange transactions and other financial instruments. The company generally doesn't have collateral.

Customer credit Risk is managed by business through the company's established policy, procedures and controls relating to customer credit risk management. Credit quality of each customer is assessed, and credit limits are defined in accordance with this assessment. Outstanding customer receivables and security deposits are regularly monitored.

The ageing of Trade receivables i.e., receivables which are post due (net of allowances / provisions) are given below:

Amount in ₹

Age of receivables	2020-21	2019-20
Less than six months	163,771,515	117,682,765
More than six months	65,206,081	51,276,261

The company objective is to at all times maintain optimum level of liquidity to meet its cash and collateral requirement at all times. The current committed lines of credit are sufficient to meet its short to medium term expansion needs and hence evaluate the concentration of risk with respect to liquidity as low. The Company monitors rolling forecasts of its liquidity requirements to ensure it has sufficient cash to meet operational needs while maintaining headroom on its undrawn committed borrowing facilities at all times so that Company does not breach borrowing limits or covenants (where applicable) on any of its borrowing facilities.

The company primarily depends on own funds and has low level of borrowing.

c. Market Risk

Market risk is the risk that the fair value of future cash flow of financial instruments may fluctuate because of changes in market conditions. Market risk broadly comprises three types of risks namely currency risk, interest rate risk, and price risk (for commodities or equity instruments).

- (i) Foreign Exchange Risk The company operates only in India and has not entered into any foreign exchange or commodity derivative contracts. Accordingly, there in no significant exposure to market risk.
- (ii) Interest Rate Risk –As majority of the financial assets and liabilities of the Company are fixed interest-bearing instruments, the Company's net exposure to interest risk is negligible.
- (iii) Security Price Risk –. The company's exposure to securities price risk arises from investments held by the company and classified in the balance sheet either as fair value through OCI or fair value through Profit or Loss.

To manage the price risk arising from investments, the company diversifies its portfolio. Diversification of portfolio is done in accordance with the directions of the Board.

42. During this year company incurred Rs 97,008/- for the purchase of Research and Development equipment in Fixed Assets. And incurred expenses disclose in Note 26 of Rs 9,88,363/-.

43. Estimation uncertainty relating to the global health pandemic on COVID-19

The vigorous spread of COVID - 19 pandemic including the more lethal second wave continues to affect the businesses across India and the operations of the Company. Despite intermittent disruptions during the year in regular operations of the Company due to COVID - 19 pandemic, requiring lockdown, restrictive measures & other emergency measures, resulting in frequent interruption of working, the Company has been able to perform reasonably during the year ended 31st March 2021.

Besides above, the 'Amphan' cyclone in the month of May, in the state of West Bengal affected the operations of the plants of the Company, which also impacted the performance during the year. The actual impact of COVID-19's impact would be recognized prospectively at a later date through monitoring the prevalent future economic conditions its impact.

44. Consolidation Information

√ Subsidiary Companies

(a) Ownership Interest in Subsidiaries

Ownership Interest	31.03.2020	31.03.2019	
Allied Maritime & Infra Engineering Private Ltd	100%	100%	
ARCL Petrochemicals Limited	100%	100%	
Ocilim Advisory Services Private Ltd.	100%	100%	
Wide Range Merchants Private Ltd.	100%	100%	
Nocnex Chemicals Private Ltd.	100%	100%	
Yocnex Chemicals Private Ltd.	100%	100%	
Suksess Chemicals Private Ltd.	100%	100%	

b. Additional Disclosure

Additional Disclosure required in accordance with Schedule III to the Companies Act, 2013

	Net Asset i.e. Total assets minus total liablities		Share in profit or loss		Share in other comprehensive income		Share in total comprehensive income	
Name of Entity in the Group	As % of consolidated net assets	Amount	As % of consolidated profit or loss	Amount	As % of consolidated other comprehen- sive income	Amount	As % of total comprehen- sive income	Amount
Parent								
ARCL ORGANICS LTD	97.91	314,979,195	90.97	73,103,227	100	2,078,961	91	71,024,266
Subsidiary								
Allied Maritime & Infra Engineering Private Ltd	0.01	40,889	-0.08	-63,410	-	-	-0.08	-63,410
ARCL Petrochemicals Limited	-0.01	-26,205	0.08	65,676	-	-	0.08	65,676
Ocilim Advisory Services Private Ltd	-0.06	-191,828	-0.09	-69,455	-	-	-0.09	-69,455
Wide Range Merchants Private Ltd.	-0.09	-298,876	-0.09	-70,054	-	-	-0.09	-70,054
Nocnex Chemicals Private Ltd.	-0.04	-140,326	-0.09	-73,583	-	-	-0.09	-73,583
Yocnex Chemicals Private Ltd.	-0.04	-135,096	-0.09	-68,480	-	-	-0.09	-68,480
Suksess Chemicals Private Ltd.	2.32	7,465,867	9.37	7,532,498	-	-	9.62	7,532,498
Total	100	321,693,620	100	80,356,419	100	2,078,961	100	78,277,458

^{45.} Previous year's figures (given in parenthesis in some cases) has been arranged / regrouped wherever considered necessary.







Corporate Office & Factory

Rampur, P.S. Maheshtala, Budge Budge Trunk Road, Kolkata- 700141 E-mail: mail@arcl.in, Website: www.arclorganics.com